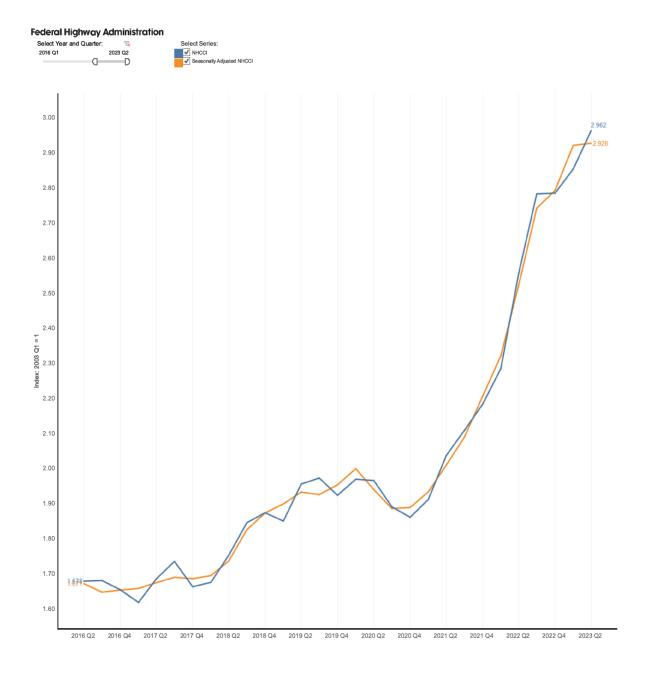
Inflation
Impacts on
Construction
Projects



## National Highway Construction Cost Index

# 54% increase 4<sup>th</sup> QTR '20 to 1<sup>st</sup> QTR '23

https://www.fhwa.dot.gov/policy/otps/nhcci/

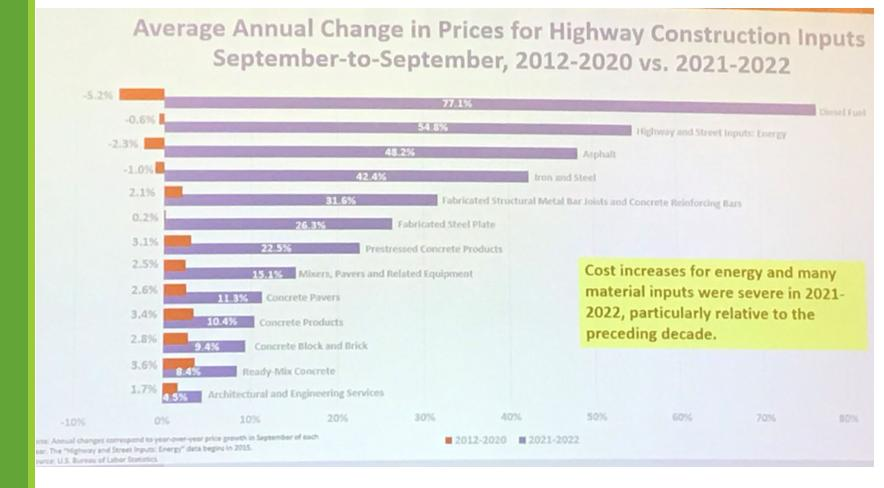


# Average prices 2012-20 compared to 2021-2022

Asphalt -2.3% vs 48.2%

Iron and Steel -1.0% vs 42.4%

Concrete products 3.4% vs 10.4%

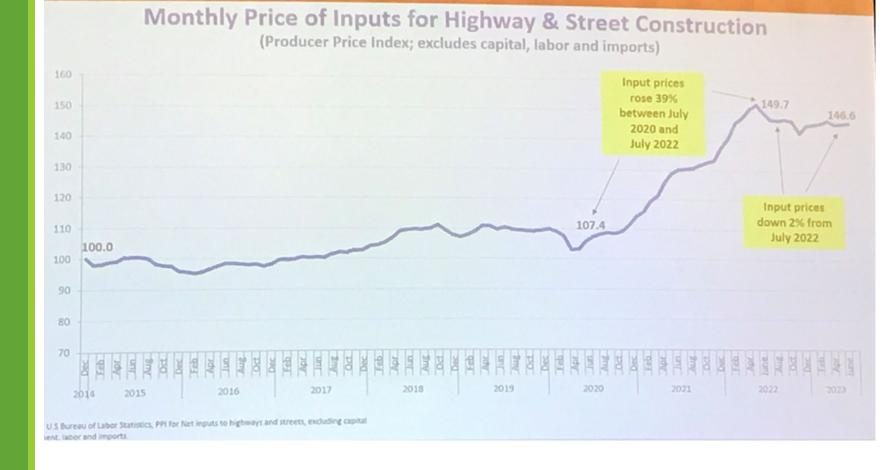


**Courtesy of ARTBA** 

#### Combined Inputs

7.4% increase from Dec '14 to July '20

Roughly 40% increase from July '20 to July '22



Courtesy of ARTBA

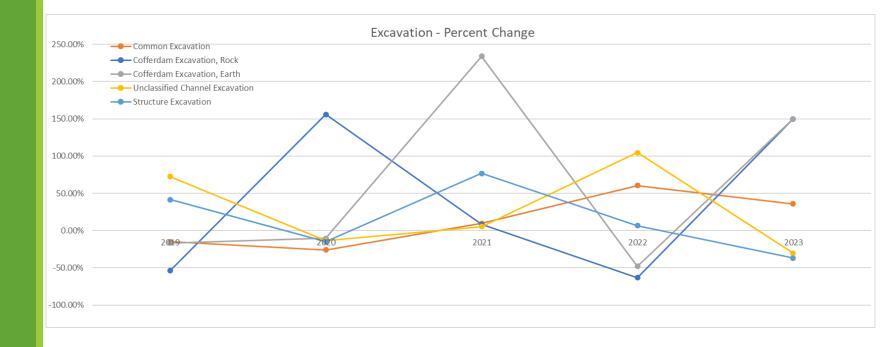
# Excavation Pricing

#### Common Excavation

36% increase in price 2018 -2023

2018-2020 vs 2021 -2023

119% increase in Standard Deviation



# Traffic Signs

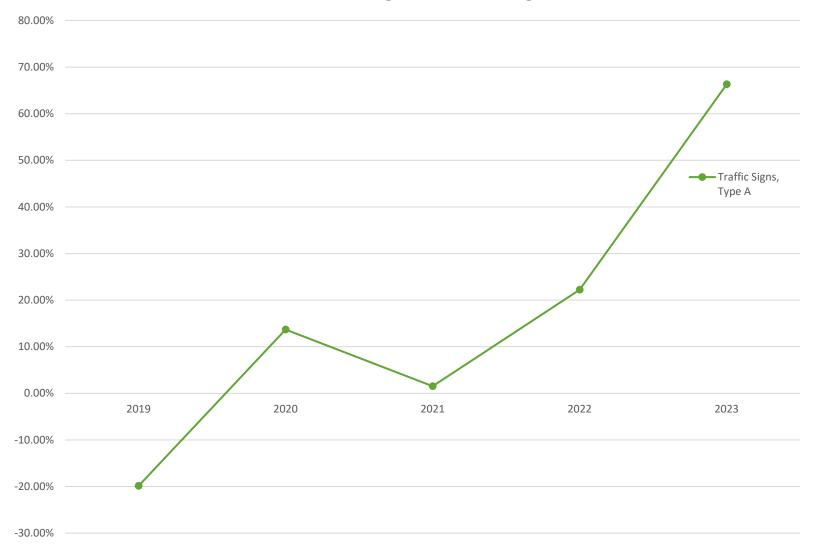
#### Traffic Signs Type A

66% increase in price from 2018 -2023

2018-2020 vs 2021 -2023

406% increase in Standard Deviation

#### Traffic Signs - Percent Change



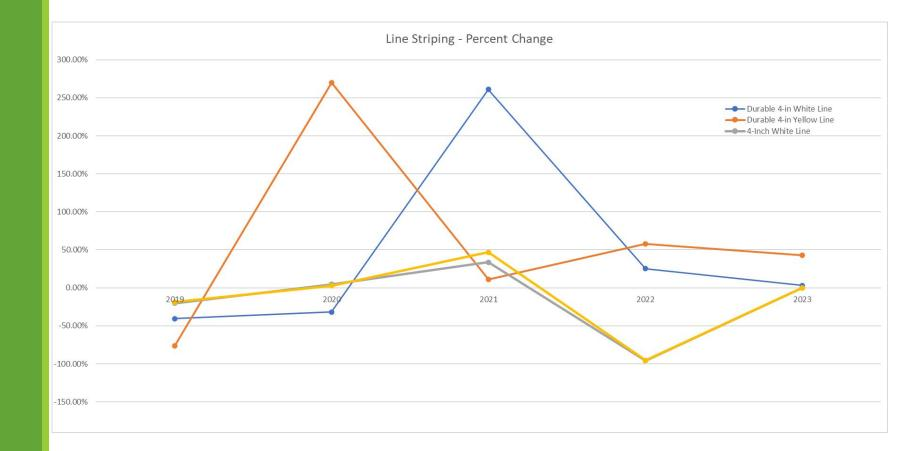
## Line Striping

#### 4 inch White Line

43% increase in price 2018 -2023

2018-2020 vs 2021 -2023

25% decrease in Standard Deviation



# July 2024 to January 2025

107 Million in Contracts were awarded 98 million was the Estimated Value

