## Senate Economic Development, Housing and General Affairs April 15, 2025



**Gus Seelig**Executive Director

**Pollaidh Major**Director of Policy & Special Projects



# VHCB Housing Impacts since 2020\*

5,124 households served (rental & homeownership)

Total VHCB investment: \$387.7M —— Total leverage: \$702.6M

#### **HOMEOWNERSHIP**

389 households supported 170 new construction single-family homeownership units

#### **RENTAL**

2,370 total units1,964 new units700 homes for unhoused Vermonters

#### **MANUFACTURED HOME COMMUNITIES**

27 infill units 1077 lots in 11 communities

#### **FARMWORKER HOUSING**

68 repair projects6 replacement projects282 farmworkers to be served

#### **SHELTER**

24 shelters served total10 new shelters571 beds269 new beds total

#### **RECOVERY RESIDENCES**

4 projects
59 residents benefitted

#### **LEAD ABATEMENT**

90 households served70 apartments20 single-family homes

#### **ACCESSIBILITY IMPROVEMENTS**

434 households received accessibility improvements


\*January 1, 2020 - January 31, 2025



### **Transformational Investments: New neighborhoods**





















# **Housing Benefits of VHCB Investments**











Permanent Affordability



Support & Services at Home



Energy Efficiency & Climate Resilience

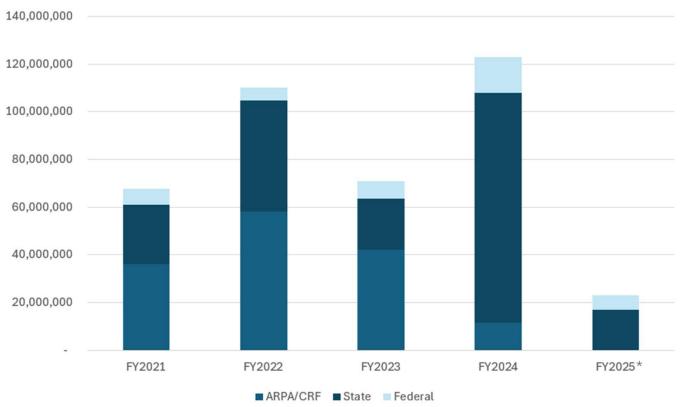


Homeownership

#### CH0

# **Housing Commitments by Year**





\*anticipated commitments based on FY25 budget.








# Transformational Investments in Downtowns











# **Tranformational Supportive Housing**



## **Protecting Vulnerable Vermonters**

Affordable Housing Units Newly Leased to Households Experiencing Homelessness

Total units turned over in since FY24 (July 1, 2023 - March 31, 2025)	1776
Of these units, number leased to households who experienced homelessness	644
Percentage of turned units leased to households experiencing homelessness	36%

1,659

households experiencing homeless that VHCB helped to house since 2020

