Senate Economic Development, Housing and General Affairs April 15, 2025



Gus Seelig Executive Director

Pollaidh Major Director of Policy & Special Projects



VHCB Housing Impacts since 2020*

5,124 households served (rental & homeownership) Total VHCB investment: \$387.7M — Total leverage: \$702.6M

HOMEOWNERSHIP

389 households supported170 new constructionsingle-family homeownership units

RENTAL

2,370 total units 1,964 new units 700 homes for unhoused Vermonters

MANUFACTURED HOME COMMUNITIES

27 infill units 1077 lots in 11 communities

FARMWORKER HOUSING

68 repair projects 6 replacement projects 282 farmworkers to be served

SHELTER

24 shelters served total10 new shelters571 beds269 new beds total

RECOVERY RESIDENCES 4 projects 59 residents benefitted

LEAD ABATEMENT 90 households served 70 apartments 20 single-family homes


ACCESSIBILITY IMPROVEMENTS

434 households received accessibility improvements



*January 1, 2020 – January 31, 2025

Transformational Investments: New neighborhoods



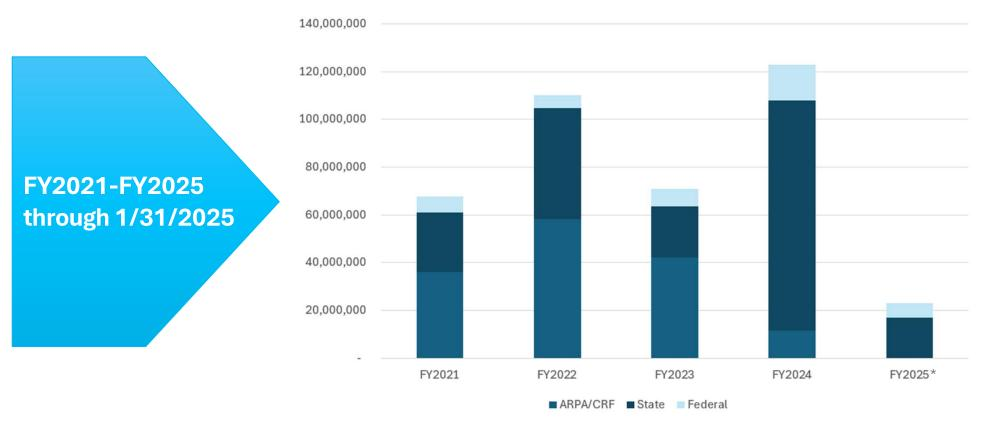




Housing Benefits of VHCB Investments



Housing Commitments by Year



*anticipated commitments based on FY25 budget.




CH0





Transformational Investments in Downtowns





747

747 Hartford Ave, Hartford Permanent Supportive Housing



Tranformational Supportive Housing



Protecting Vulnerable Vermonters

Affordable Housing Units Newly Leased to Households Experiencing Homelessness

Percentage of turned units leased to households experiencing homelessness	36%
Of these units, number leased to households who experienced homelessness	644
Total units turned over in since FY24 (July 1, 2023 - March 31, 2025)	1776

1,659 households experiencing homeless that VHCB helped to house since 2020

