# Clean Transportation Incentive Programs Annual Review - 2024

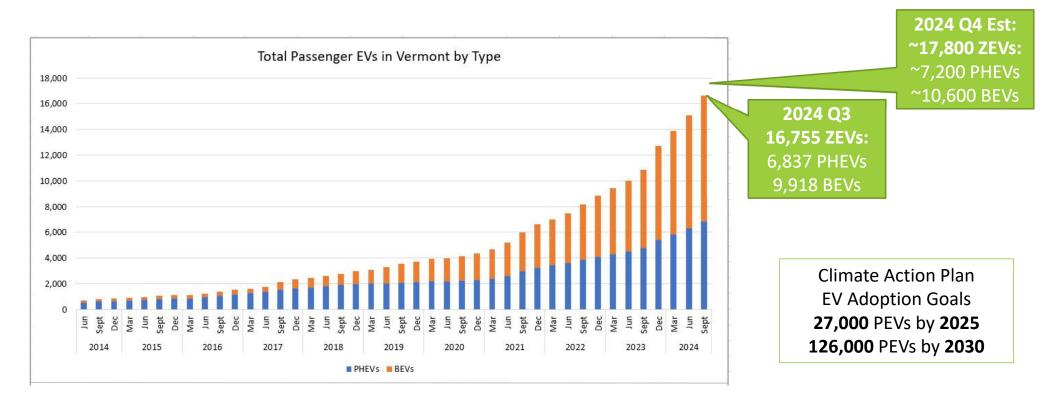
REPORT TO THE LEGISLATURE PURSUANT TO 19 V.S.A. § 2905 AND ACT 148 OF 2024, SECTIONS 20 & 21

HOUSE TRANSPORTATION COMMITTEE, FEBRUARY 5, 2025

ANDREA WRIGHT, ENVIRONMENTAL POLICY MANAGER PATRICK MURPHY, STATE POLICY DIRECTOR



# Vehicle Electrification in Vermont





Clean Transportation Incentive Programs

> \$27+ million authorized

6,903 incentives issued 79% funding received by households with lower incomes



New Plug-In Electric Vehicle (PEV) Incentive Program

\$17.1 million authorized \$210,000 repurposed



MileageSmart (Used High Efficiency Vehicle Incentive) \$6.6 million authorized \$1.4 million added from RYR

20

Replace Your Ride

\$4.5 million authorized\$3.245 million repurposed



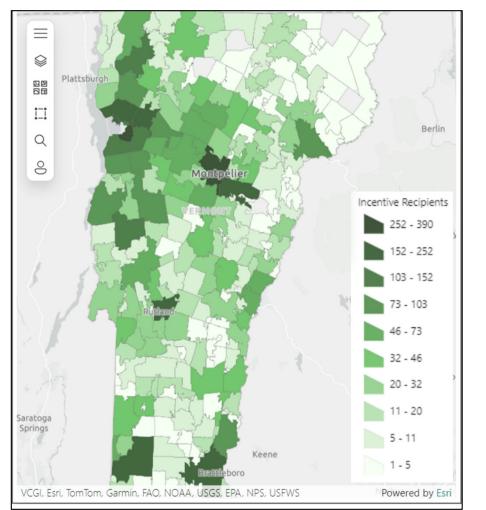
eBike Incentive Program

\$325,000 authorized

Real of

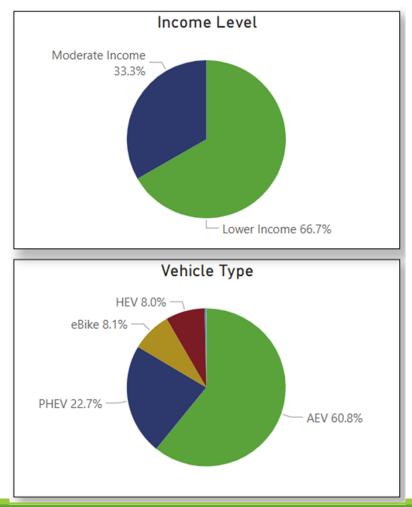
**Electrify Your Fleet** 

\$500,000 authorized



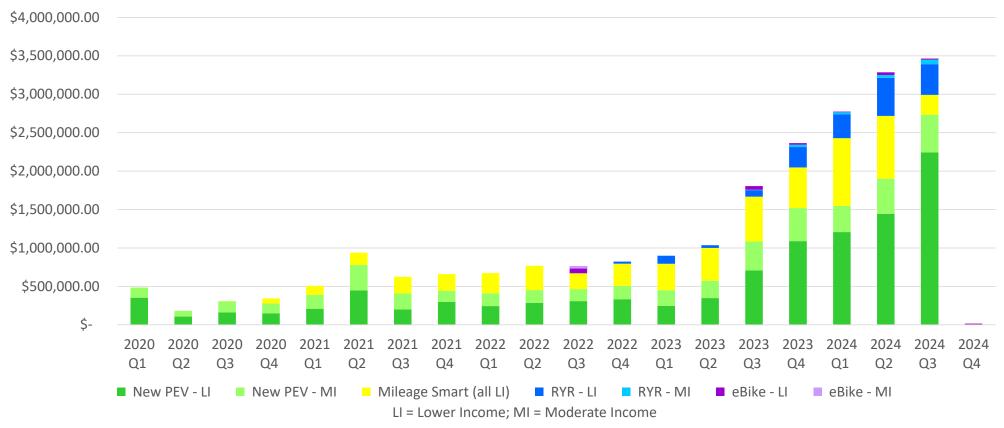
#### Count of All Clean Transportation Incentives by Resident Zip Code

#### % of All Incentives Issued by Income Level and Vehicle Type



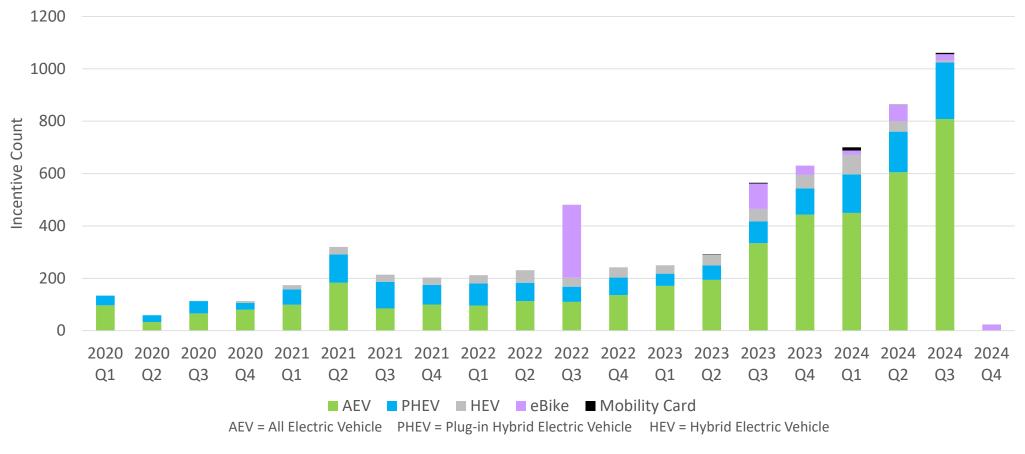
All Incentives Issued 2020 - 2024

## Quarterly Incentive Amounts Paid by Program and Income Level



Incentives have increasingly benefited lower income Vermonters

#### **Quarterly Incentive Count by Use Type**



Incentives have increasingly provided for greater share of lower emitting vehicles

# 2024 Program Closure

New PEV applications volume averaged 154 per month Nov '23 – July '24

July '24 = 277

August '24 = 295

Program Pause - October 7 Program Closure - October 8

Dealership apps accepted until October 23 (15-day window per guidelines)

Consumer apps accepted until December 6 (60-day window per guidelines)

> Transfer of funds MileageSmart and AOT Admin \$415,000

#### Comparison of 2023 and 2024 Incentive Counts and Amounts Paid

	2023		2024		Comparison	
	Incentives Paid	Amount Paid	Incentives Paid	Amount Paid	Incentive Increase	Payment Increase
New PEV*	1,080	\$3,628,500	1,748	\$6,658,500	62%	84%
MileageSmart*	401	\$1,881,828	442	\$1,954,364	10%	4%
RYR*	123	\$527,500	319	\$1,460,000	159%	177%
eBike	132	\$69,158	148	\$86,753	12%	25%
EYF	0	\$0	32	\$81,250	N/A	N/A
Total	1,736	\$6,106,986	2,689	\$10,240,867	55%	68%

\*MileageSmart, New PEV and Replace Your Ride closed in October 2024 due to funding exhaustion.

# Marketing and Outreach

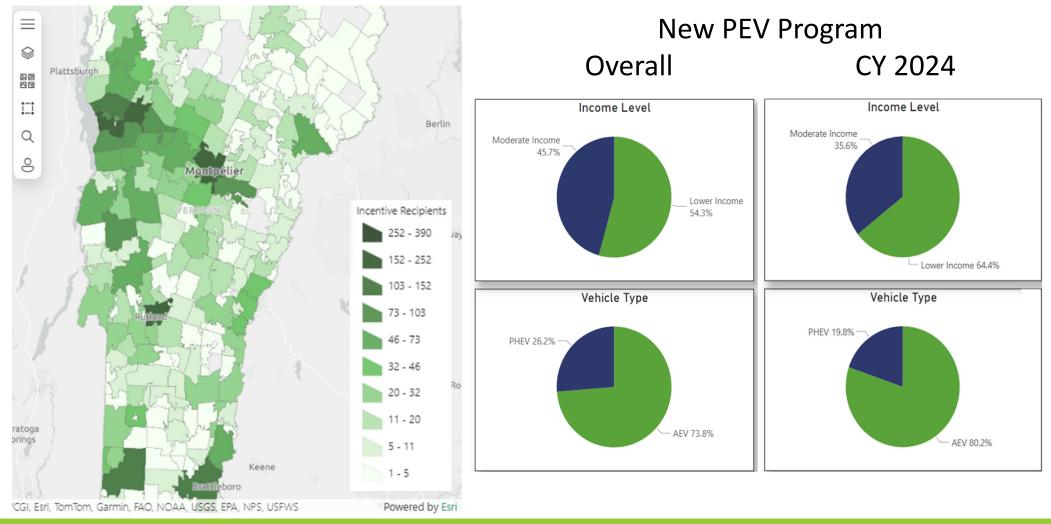
# Drive Electric Vermont / VEIC

- Website
  - Incentive Information (Eligibility and Application)
  - Resources
    - Incentive Calculator
    - Vehicle Comparison Tool
    - Operations and Maintenance Information
  - Incentive Dashboard
  - Translated Information
- Events Tabling and Ride & Drives
- Quarterly Stakeholder Meetings
- Dealership training and incentives
- Green Savings Smart and coordination with community organizations

## AOT (EPS + Partners)

- Website
  - Incentive Information (Eligibility and Application)
- Social Media Posts
- Newsletter
- Tabling at events
- Press releases
- Webinars
- Coordinated outreach with Climate Action Office
- Translated information





#### Geographic Distribution of All New PEV Incentives Issued

# New Plug-In Electric Vehicle Incentive Program

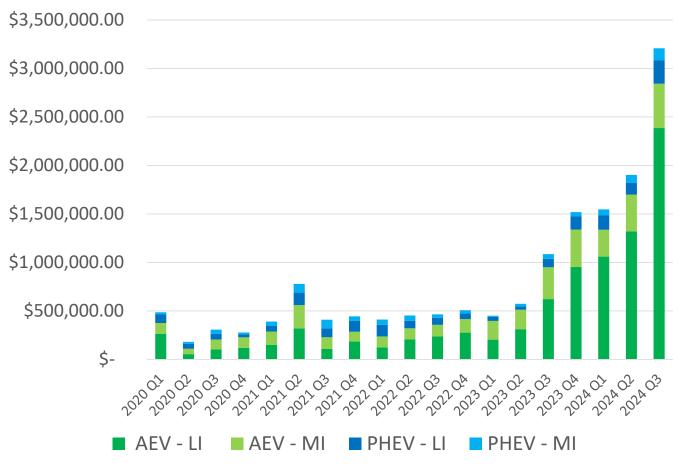
January 2020 – October 2024 4,603 Vehicles; \$15.3 million

### 2024 Program Updates

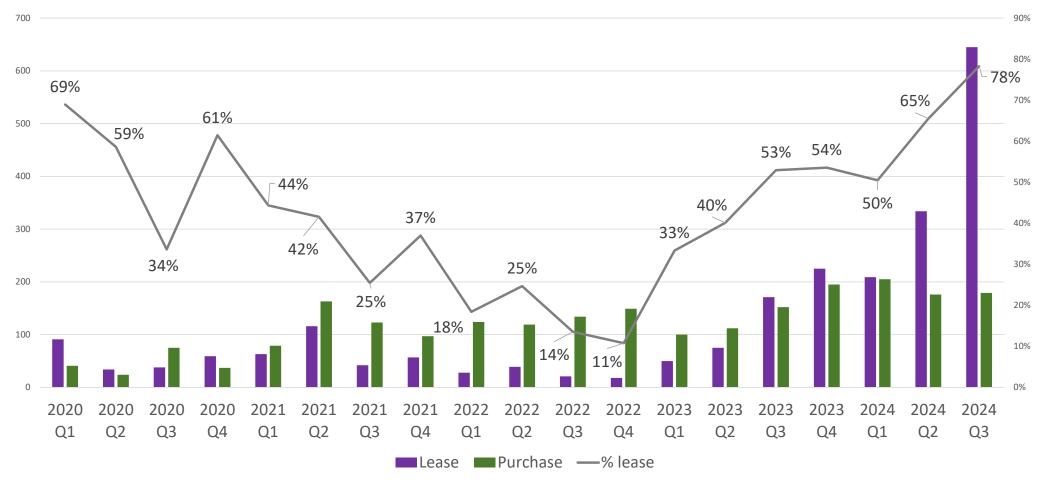
April 1, 2024 – Maximum 1 incentive and Min Electric Range (20-30 miles)

July 15, 2024 – Flood Recovery Adder (additional \$1000 totaling \$6000)

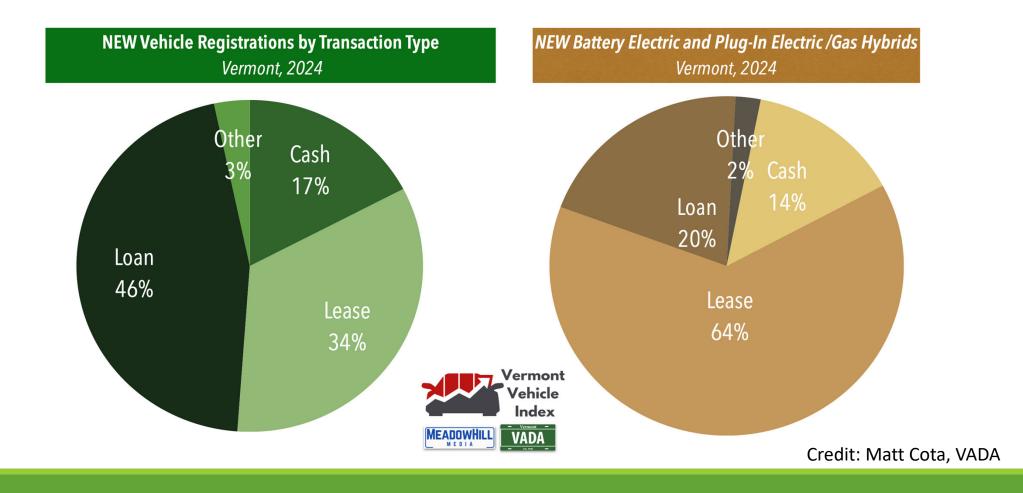
## Quarterly New PEV Incentives Paid by Income Level and Vehicle Type



### New PEV Lease vs Purchase



# Leasing by Vehicle Type



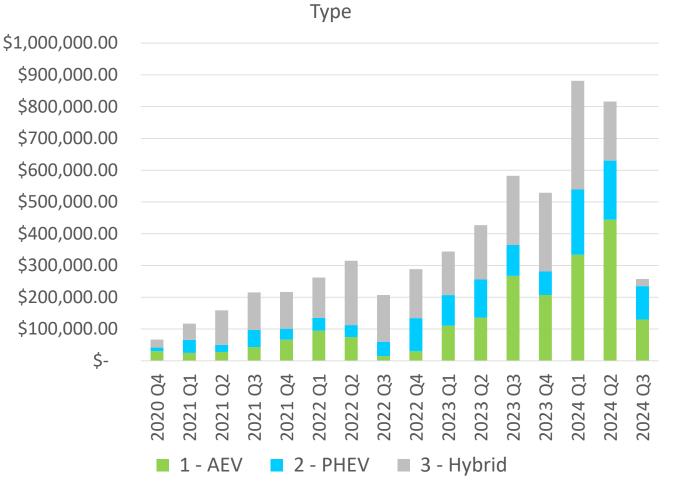
# MileageSmart High Efficiency Used Vehicle Incentive Program

August 2020 – October 2024 1277 Vehicles; \$5.7million

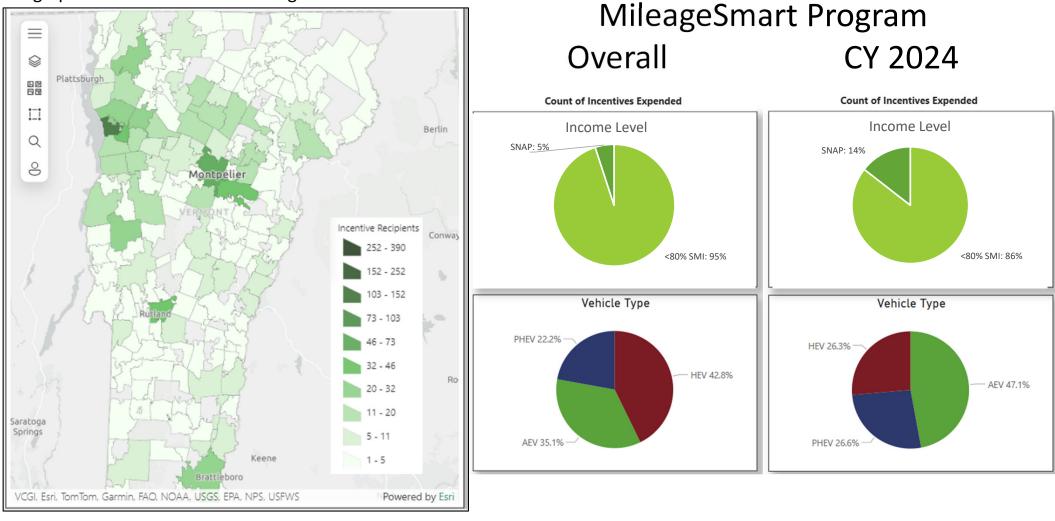
### 2024 Program Updates

January 1, 2024 – Purchase Price Cap (\$40,000) and SNAP Recipients

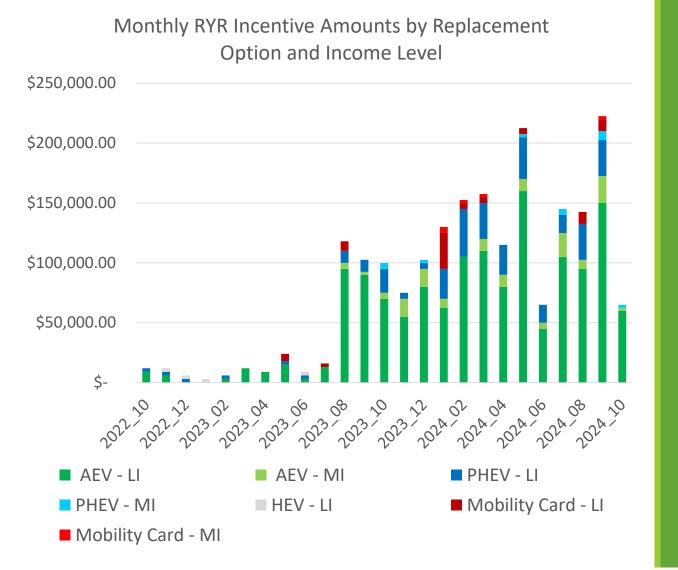
June 1, 2024 – Incentive Amounts



### Quarterly MileageSmart Incentive Amount Paid by Vehicle



#### Geographic Distribution of All MileageSmart Incentives Issued



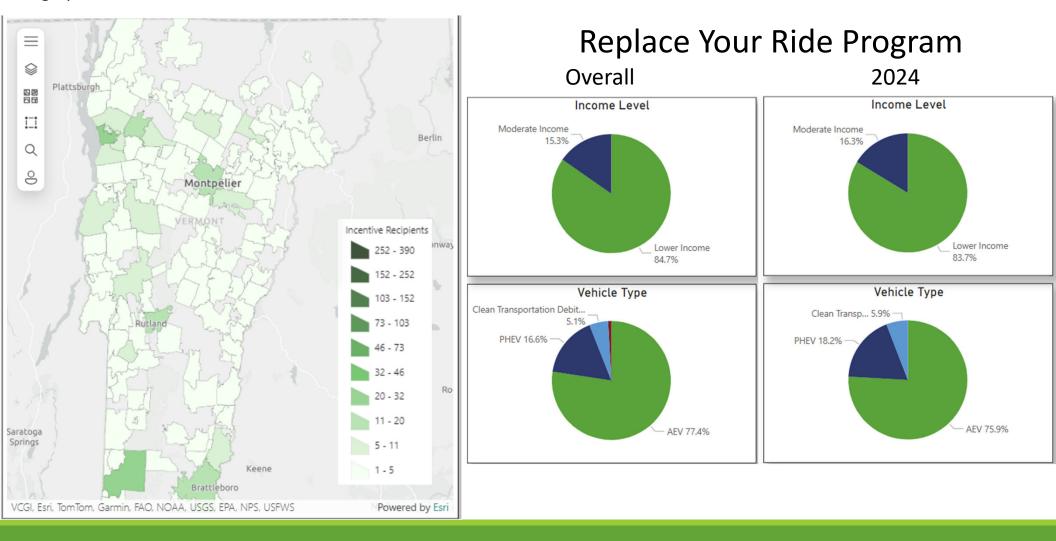
# Replace Your Ride Incentive Program

October 2022 – October 2024 451 Incentives

### 2024 Program Updates

July 2024 – Scrapped Vehicle Inspection Requirement Modification

2024 Floods – Statutory Flexibility after Governor Declared State of Emergency



#### Geographic Distribution of All RYR Incentives Issued

# Electrify Your Fleet

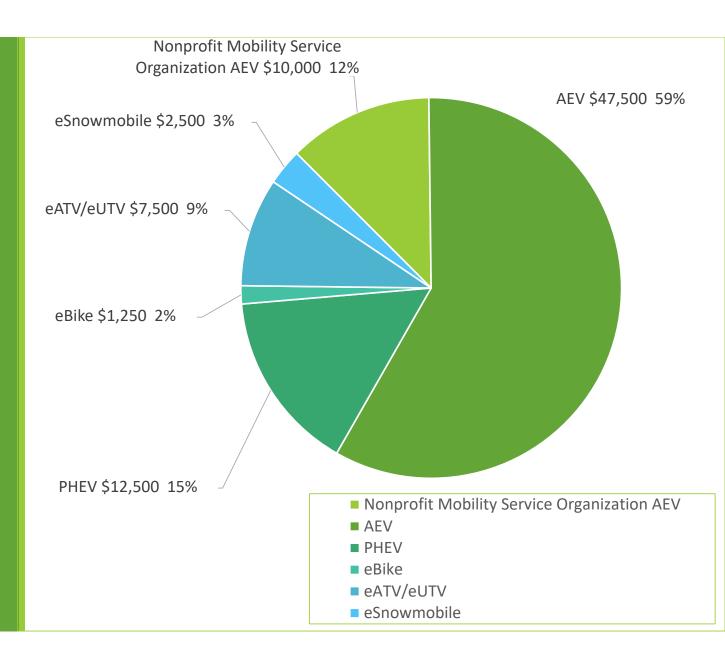
November 2023 – Present 32 redeemed; \$81 thousand

### 2024 Program Updates

July 2024 – Act 148 Updates

Increase eBike MSRP cap from \$2,500 to \$10,000

Add electric ATVs and UTVs as eligible vehicle types

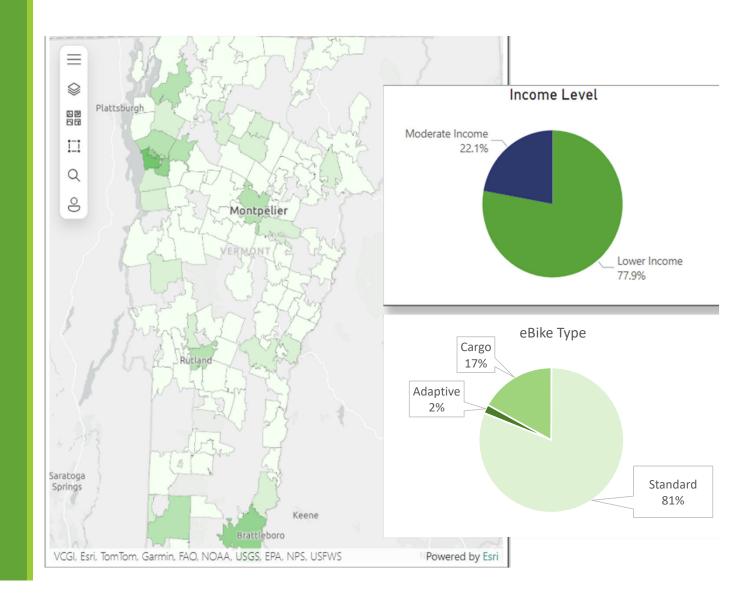


# Electric Bicycle Incentive Program

July 2022 – Present 560 eBikes; \$249 thousand

### 2024 Program Updates

July 2024 – Shortened Redemption Window (90 to 60 days)



# Recommendations

## REPLACE YOUR RIDE, NEW PEV AND MILEAGESMART

- Target incentive funding to Vermonters with lower incomes
- New PEVs: only All-Electric Vehicles
- Used PEVs: AEV + PHEV (no conventional hybrids)
- Second vehicle MSRP cap tier for light duty trucks
- Right-size incentive amounts for leased vehicles
- Real-time funding flexibility to adapt to demand

### **ELECTRIFY YOUR FLEET**

- Increase incentive amounts for electric vehicles
- Increase eligibility, MSRP caps for vehicle types
- Target funding for battery-electric vehicles only

# Questions and Comments about Vermont's Clean Transportation Incentive Programs can be sent to: <u>aot.climate@vermont.gov</u>

Andrea Wright, Environmental Policy Manager, <u>andrea.wright@vermont.gov</u> Patrick Murphy, State Policy Director, <u>patrick.murphy@vermont.gov</u>