### STATE OF VERMONT HOUSE COMMITTEE ON ENERGY AND DIGITAL INFRASTRUCTURE

April 2, 2025

Sean McSpaden, Principal Legislative IT Analyst

Committee Administrator - Joint Legislative Committee on Information Management and Technology



## **Table of Contents**

- Oregon Legislative Fiscal Office (LFO)
- $lue{}$  Oregon Joint Legislative Committee on Information Management and Technology (JLCIMT)
- Oregon Information Technology (IT) Profile
  - Organizational Structure, IT Workforce, IT Expenditures
- Oregon IT Oversight: Executive, Legislative, and Judicial Branch & Constitutional Offices
- Oregon Joint State Chief Information Officer/LFO Stage Gate Review Process
- Oregon Methods of Funding: Enterprise, Shared, and Agency IT Programs and Projects
- Technology Innovation and Modernization Funds Across the Nation (Past, Current, Proposed)
- Oregon Senate Bill 1090 (2025) Establishing a Technology Modernization Fund
- Contact Information and Resources

## Oregon Legislative Fiscal Office

- Legislative Fiscal Officer is appointed by co-chairs of Joint Committee on Ways and Means
- LFO is a permanent nonpartisan legislative service agency that:
  - Provides comprehensive research, analysis, and recommendations on state's biennial budget
  - Evaluates state expenditures, program administration, and agency organization
  - Assists in developing Legislature's adopted balanced budget
  - Prepares fiscal impact statements on legislative measures
  - Publishes detailed analyses, summary documents, and briefs on budget-related topics
  - Performs other duties as directed by the Legislative Fiscal Officer
- https://www.oregonlegislature.gov/lfo



# Oregon Legislative Fiscal Office (LFO) Provides Professional Staff Support

Emergency Board (Legislative Interim)

Joint Committee on Ways and Means

Joint Legislative
Audits
Committee

Transparency
Oregon
Advisory
Commission

Joint Legislative
Committee on
Information
Management
and Technology

Other Special Committees or Task Forces



## Joint Legislative Committee on Information Management and Technology

**Provide IT Establish Project and Statewide IT** Cybersecurity Goals and **Oversight JLCIMT Policy** (Support JWM) Statutory Committee Introduce & (ORS 171.852 - 171.855) Conduct Oversee **Studies** IT & IT & Cyber-Cybersecurity security **Policy Bills** 

https://www.oregonlegislature.gov/bills\_laws/ors/ors171.html
 https://olis.oregonlegislature.gov/liz/2025R1/Committees/JLCIMT/Overview



## JLCIMT Members, Staff & Schedule

### **Senate Members**

- Senator Aaron Woods (Co-Chair)
- Senator James Manning Jr.
- Senator Noah Robinson

### <u>Staff</u>

Sean McSpaden, Committee Administrator

### **Meeting Schedule (2025 Legislative Session)**

Friday's @ 1:00 – 2:30 PM (Pacific Time) in H-174, Oregon State Capitol

**Note:** Meetings are recorded/livestreamed via Oregon Legislative Information System (OLIS)

Authorizing Statute: <a href="https://www.oregonlegislature.gov/bills-laws/ors/ors171.html">https://www.oregonlegislature.gov/bills-laws/ors/ors171.html</a>

JLCIMT Website: <a href="https://olis.oregonlegislature.gov/liz/2025R1/Committees/JLCIMT/Overview">https://olis.oregonlegislature.gov/liz/2025R1/Committees/JLCIMT/Overview</a>

### **House Members**

- Representative Nathanson (Co-Chair)
- Representative Daniel Nguyen
- Representative Darcey Edwards

# JLCIMT Assigned Measures 2025 Legislative Session

### **House Measures**

- House Bill 3228 Relating to cybersecurity (Cyber Insurance, Cyber Resilience Fund) - PH held 03/21/25
- House Bill 3230 Relating to information technology (IT Exec Branch Assessment) PH Held 03/07/25; WS held 03/28/25; Do-pass as amended from JLCIMT; Referred to JWM
- House Bill 3238 Relating to cybersecurity
- House Bill 3592 Relating to artificial intelligence (Establishing an Oregon Al Commission & Chief Al Officer) - PH scheduled 04/11/25

- House Bill 3684 Relating to the security of state IT assets
- House Bill 3771 Relating to the regulation of artificial intelligence
- House Bill 3822 Relating to cybersecurity
- House Bill 3931 Relating to efficient operations for interactions between residents of this state and government agencies
- House Bill 3936 Relating to the security of state assets.

### **Senate Measures**

- Senate Bill 144 Relating to information technology
- <u>Senate Bill 1088</u> Relating to Information Technology
- <u>Senate Bill 1089</u> Relating to Information Technology (IT product/service procurement through IT marketplace portal)

- Senate Bill 1090 Relating to information technology (creation of Enterprise IT modernization Fund) PH scheduled 04/04/25
- <u>Senate Joint Memorial 8</u> Requesting the FTC and the NIST to coordinate on a repair score for consumer electronic devices.

https://olis.oregonlegislature.gov/liz/2025R1/Committees/JLCIMT/AssignedMeasures

# JLCIMT Informational Meetings & Work Sessions

### **Topics of Interest**

- Statewide IT Environment (Executive, Legislative, and Judicial Branch; Constitutional Offices)
- Agency IT Profiles & Major IT Project Status Reports/Reviews
- Statutory/ Budget Note Reports (IT-related Programs, Projects, Procurements, Studies & Assessments)
- Other Topics
  - Modernization and Digital Transformation of Government Information and Service Delivery
  - Cybersecurity (State, Regional, Local, Special Districts, K-12 Schools & Libraries, Universities & Community Colleges)
  - Artificial Intelligence inventory, use cases, pilots
  - Broadband Deployment
  - Enterprise Data Governance, Management, and Sharing Open Data, Geospatial Data/GIS
  - Public Safety Communications Interoperability, FirstNet, NG911, Statewide Alerts & Notifications
  - <sup>-</sup> IT Funding & Procurement
  - <sup>-</sup> Other

## Oregon Information Technology Profile

**Executive Branch IT Governance/Organizational/Operating Model** - Decentralized to slightly federated **State CIO Enterprise IT Services** – Enterprise IT Planning, Policy/Standards, & Oversight; Enterprise IT Projects; State Network, Data Center, Cybersecurity (Unified in Exec Branch), e-Government Web Portal, Enterprise Open Data/GIS **Agency IT Services** – Agency IT Planning, Policy/Standards; Agency IT projects; Application Development & Support, Local Area Network/Desktop Support, cybersecurity (in partnership with State CIO), Agency Websites, Data/GIS

### **IT Workforce – Executive Branch (2023-25)**

\* 2344 IT Classified Positions across 50 agencies Only 254 positions under State CIO supervision (< 11%) 47680 Exec Branch Positions - IT support ratio – 1:20

### Legislative Branch, Judicial Branch, & Constitutional Offices

Govern/Manage IT operations independently
Not subject to State CIO Authority
Overseen by Legislative Fiscal Office

### IT Expenditures – Executive, Legislative, Judicial (2023-25)

\$2.3 B (IT spend) vs \$127.7 B (All Funds Biennial Budget) ~ 1.8 % Estimate 75-80% of IT spend - Legacy Systems O&M Limited \$ available for IT innovation & modernization



## **Executive Branch IT Organizational Structure**

Governor

DAS Office of Enterprise Information Services (State CIO)

**Deputy State CIO** 

**State CISO** 

State CTO

State CDO

State Data Center Director

**EIS IT Program Directors** 

Assistant State CIOs
(Administration &
Business Services,
Education, Healthy
People, Natural
Resources, Public Safety,
Transportation & Econ
Development)

Department of Administrative Services (DAS Director/Chief Operating Officer)

Division Directors
Chief Financial Office
Chief HR Office
Enterprise Asset Mgt.
Enterprise Goods & Svcs.
(App Dev & Support Staff)

State Procurement Services (Statewide IT Procurement)

DAS Office of IT (DAS CIO)
Service Provider:
LAN/Desktop/M365 for Small
Agencies, Boards, & Commissions

Agencies, Boards, and Commissions (Directors, Executive Directors)

**Division Directors** 

IT Procurement

Delegated authority from DAS

Must comply w/State CIO Policies

IT Programs
(Agency CIOs/IT Directors)
Helpdesk/Call Centers
LAN/Desktop/Mobile Devices
App Dev & Support Staff
Cloud Services (IaaS, PaaS, SaaS)
Websites/Apps/Content Mgt.
Operational Cybersecurity
Data Mgt./Other

## Executive Branch IT Workforce Overview As of December 31, 2024

- 2,344 IT classified positions (filled/vacant) spread thinly across 50 state agencies, boards and commissions. Note: 25 small agencies, boards, and commissions have no IT staff. Instead, they purchase shared IT or third-party IT contracted services.
- 12 of 50 agencies with > 50 IT positions (1866 of 2344 positions 80%)
- State CIO has direct supervisory responsibility over less than 11% (254 of 2,344) of the IT classified positions within the Executive Branch
- 2344 IT supporting 47680 Executive Branch Positions IT staff support ratio 1:20
- 67% of Information Systems Specialist positions are paid at highest pay step in range.
- 285 of the 2,344 IT classified positions were vacant as of 12/31/2024 (vacancy rate of 12.2%)
- 20% increase in IT Professional Services (\$94,952,092) over the past 4 years (2020 2024)

# Executive Branch IT Workforce Overview Agencies with > 50 IT Positions (As of 12/31/2024)

Executive Branch State Agency	Total IT	Total Position	Ratio				
Exceditive Branch State Agency	Positions	Count	1:?				
Department of Human Services (DHS) <sup>1</sup>	34	11,301	28				
Oregon Health Authority (OHA) <sup>1</sup>	582	5,883	20				
Department of Administrative Services (DAS) <sup>2</sup>	314	997	3				
Department of Transportation	288	4,872	17				
Employment Department	127	2,002	16				
Department of Consumer & Business Services	93	1,032	11				
Department of Corrections	90	4,814	53				
Department of Justice	85	1,546	18				
Department of Revenue	79	1,136	14				
Public Employees Retirement System	63	424	7				
Secretary of State	58	268	5				
Department of Environmental Quality	53	869	16				
	1,866	35,144	19				
Total IT Positions	2344	47680	20				
Percentage of Total Positions	80%	74%	_				
	Oregon Health Authority (OHA) <sup>1</sup> Department of Administrative Services (DAS) <sup>2</sup> Department of Transportation Employment Department Department of Consumer & Business Services Department of Corrections Department of Justice Department of Revenue Public Employees Retirement System Secretary of State Department of Environmental Quality  Total IT Positions	Department of Human Services (DHS) <sup>1</sup> Oregon Health Authority (OHA) <sup>1</sup> Department of Administrative Services (DAS) <sup>2</sup> Department of Transportation  Employment Department  Department of Consumer & Business Services  Department of Justice  Department of Justice  Department of Revenue  Public Employees Retirement System  Secretary of State  Department of Environmental Quality  Total IT Positions	Executive Branch State Agency         Positions         Count           Department of Human Services (DHS) <sup>1</sup> 34         11,301           Oregon Health Authority (OHA) <sup>1</sup> 582         5,883           Department of Administrative Services (DAS) <sup>2</sup> 314         997           Department of Transportation         288         4,872           Employment Department         127         2,002           Department of Consumer & Business Services         93         1,032           Department of Corrections         90         4,814           Department of Justice         85         1,546           Department of Revenue         79         1,136           Public Employees Retirement System         63         424           Secretary of State         58         268           Department of Environmental Quality         53         869           1,866         35,144           Total IT Positions         2344         47680				

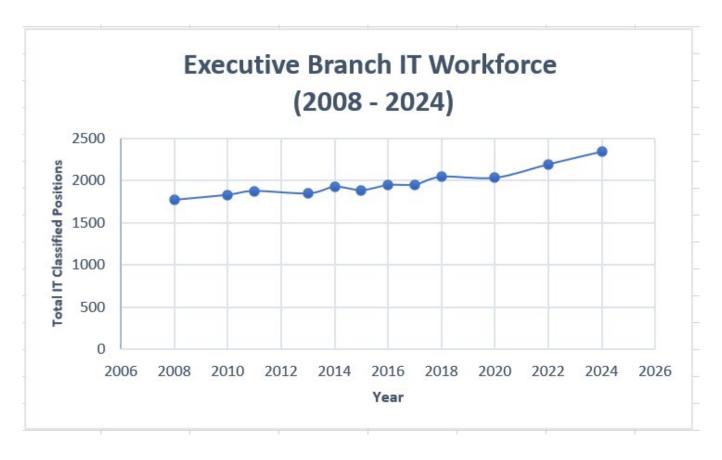
### **IT Support Ratios**

Note 1: DHS/OHA are served by a shared Office of Information Services

Note 2: DAS IT positions perform State CIO enterprise IT services and DAS Office of IT provides shared IT services to small agencies, boards, and commissions

# Historical Growth Over Time Decentralized IT Operating Model

Executive Branch IT Workforce (2008 - 2024)						
Year	Total IT Classified Positions					
2008	1768					
2010	1829					
2011	1874					
2013	1845					
2014	1924					
2015	1884					
2016	1945					
2017	1951					
2018	2044					
2020	2032					
2022	2193					
2024	2344					



2023-25 L	eg Approved Budget - Statewide IT Expenditures (as of 12/31/24)					
Incorpora	tes actions taken by December 2024 Emergency Board					
Category	Summary Table	All Funds				
1	4200 Telecommunications	\$	147,090,544			
2	4250 Data Processing	\$	\$ 281,540,931			
3	4315 IT Professional Services	\$	577,169,517			
4	4715 IT Expendable Property	\$	251,935,309			
5	5150 Telecommunications Equipment	\$ 12,465,179				
6	5550 Data Processing Software	\$	62,122,312			
7	5600 Data Processing Hardware	\$	11,547,465			
	Sub-Total Budget Expenditures (All Branches)	\$	1,343,871,257			
	2023-25 Price List - State Government Service Charges (SGSC)					
	Enterprise Information Services (EIS)	\$	106,539,908			
	Microsoft 365 (EIS)		62,554,000			
	EIS Data Center Services (DCS)	\$	69,113,993			
	Sub-Total IT related SGSC (All Branches)	\$	238,207,901			
	Executive Branch IT Positions (2344)					
	IT related Personal Services Costs - Filled Positions (2059)	\$	650,899,549			
	IT related Personal Services Costs - Vacant Positions (285)	\$	93,757,503			
	Sub-total IT related Personal Services Costs (2344 positions)	\$	721,097,474			
	2023-25 Total estimated IT related expenditures	\$	2,303,176,632			
Note:	IT related personal services cost estimates don't include					
	Legislative Branch or Judicial Branch IT Positions					

For 2023-25 biennium, this level of investment amounts to ~1.8% of the state's total funds budget (~\$127.7 billion total funds budget for the 2023-25 biennium)

# Office of Enterprise Information Services 2023-25 Operating Budget

Program	Personnel Services	Services & Supplies / Capital Outlay	Total	Revenue Source
State CIO	5,198,817	7,598,801	12,797,618	Assessment
Administrative Services	7,081,188	329,059	7,410,247	Assessment
Cyber Security Services	23,859,359	25,560,495	49,419,854	Assessment
Data Center Services (DCS) - Operational	53,737,231	91,445,690	145,182,921	Assessment / Charge for Service
DCS - Lifecycle		17,782,906	17,782,906	Assessment
Data Governance & Transparency	4,719,982	6,834,214	11,554,196	Assessment
Pass Through		4,325,458	4,325,458	Pass Through
Project Portfolio Performance	7,550,108	1,424,016	8,974,124	Assessment
Shared Services (SS)	5,292,629	4,582,507	9,875,136	Assessment / Charge for Service
Shared Services – M365 M&O	816,890	60,602,125	61,419,015	Assessment
Strategy & Design	2,098,973	88,977	2,187,950	Assessment
American Rescue Plan Act Funding		15,708,570	15,708,570	Federal Grant
Total	\$110,355,177	\$236,282,818	\$346,637,995	

## Historical Growth Over Time Seven (7) Primary IT Budget Accounts

All Funds (General Funds, Lottery Funds, Other Funds, Federal Funds)													
Category	Summary Table	All	Funds (2014)	All	Funds (2015)	All	Funds (2018)	All	Funds (2020)	All	Funds (2022)	All	Funds (2024)
1	4200 Telecommunications	\$	80,784,459	\$	116,253,947	\$	117,392,560	\$	119,842,687	\$	139,305,785	\$	147,090,544
2	4250 Data Processing	\$	81,743,493	\$	165,386,421	\$	196,163,246	\$	223,969,896	\$	261,731,655	\$	281,540,931
3	4315 IT Professional Services	\$	208,430,962	\$	343,281,299	\$	416,573,806	\$	482,217,425	\$	497,253,573	\$	577,169,517
4	4715 IT Expendable Property	\$	90,904,677	\$	54,716,584	\$	75,129,582	\$	136,888,667	\$	217,709,646	\$	251,935,309
5	5150 Telecommunications Equipment	\$	11,498,200	\$	9,738,658	\$	19,247,661	\$	8,465,554	\$	12,122,099	\$	12,465,179
6	5550 Data Processing Software	\$	11,821,050	\$	17,893,172	\$	9,838,496	\$	17,142,750	\$	65,241,212	\$	62,122,312
7	5600 Data Processing Hardware	\$	20,769,388	\$	20,588,802	\$	9,100,191	\$	12,346,913	\$	12,286,243	\$	11,547,465
	Sub-Total Budget Expenditures (All Branches)	\$	505,952,229	\$	727,858,883	\$	843,445,542	\$1	,000,873,892	\$1	1,205,650,213	\$1	L,343,871,257

Note: Does not include estimates for IT Personal Services (position costs) or for state government service charges and assessments – e.g. for State CIO/Enterprise Information Services Programs, State Data Center, Cybersecurity, etc.

## Oregon IT Oversight: Planning, Budgeting, and Projects Policy & Legislative Direction

### IT related Biennial Budget Instructions

- Agency IT Plans
- Spreadsheet (Project and Portfolio Management Tool)- all projects >\$150,000 (Policy Option Packages)
- Policy Option Package (new and/or carryover \$, Positions, Spending Authority)
- Business Case required for all projects >\$1M
  - Business Case Document (Initial/updates for continuing IT projects)
  - Detailed Project Plan for continuing IT projects not previously approved by the State CIO.

### Strategic IT Plans

- Governor Kotek's Expectations Document (January 2023), ORS 276A.206, ORS 276A.233 -276A.236
- Agency IT Strategic Planning Guide
- Agency Strategic IT Plans

### **IT Investment Oversight Policy**

IT Investment Form & Business Case for all projects >\$150,000, ORS 276A.233

### **IT Oversight & QA Policy Requirements**

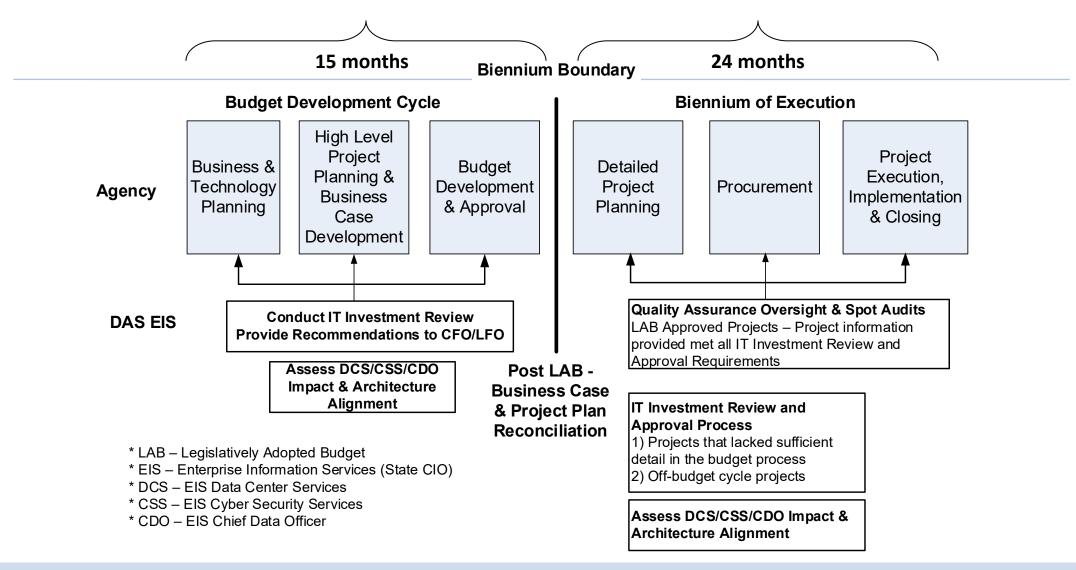
 ORS 276A.223 requires Independent QA Oversight for major IT projects and distribution of reports to specific individual including the State CIO and the Legislative Fiscal Office (LFO)

### Other Statutory Obligations


e.g. ORS 276A.203, 276A.206, 276A.223, 276A.300, 276A.233 -276A.236, 276A.400 - 276A.415, etc.



## Oregon IT Investment Lifecycle - Diagram



## **Policy & Legislative Direction** 2025-27 forward - IT Project Prioritization





#### 2025-27 Enterprise IT Project Priortization & Budget Instruction Frequently Asked Questions

#### What is IT Project Prioritization and what is its purpose?

Every two years agencies identify the major IT initiatives that will need funding as part of their agency biennial budget. Per DAS Budget Instructions agencies must submit documentation to Enterprise Information Services (EIS) for all new and continuing IT investments (projects) with a total cost of \$1,000,000 or greater, regardless of fund source or IT policy option package inclusion. Agencies also prioritize these projects based on established prioritization criteria. EIS evaluates this information and provides analysis to state decision-makers to assist in understanding

- · General understanding of agency major IT projects, their purpose and intended outcomes for all policy areas
- Evaluation of alignment with the Governor's priorities, enterprise strategies, and agency strategies
- · Assessment of agency readiness and capability to implement these projects

#### What projects are subject to the IT Project Prioritization process?

- New IT projects over \$1 million with a 2025-27 funding request (regardless of fund source)
- Continuing IT projects over \$1 million with a 2025-27 funding request (regardless of fund source)<sup>1</sup>

#### What is the process and what documentation must be submitted?

Reach out to your assigned policy area Senior IT Portfolio Manager (SIPM) as your primary point of contact. You can find your assigned SIPM on our About Us webpage. Agencies are required to submit the following documentation to

- . Business case for each project (for continuing projects an addendum to the business case may be requested
- in lieu of a new or updated business case talk with your SIPM about what should be included)
- Project Prioritization Matrix

For agencies with 50 FTE or more, provide your Agency IT Strategic Plan within the Special Reports section of the Agency Request Budget document.

Further information on the project prioritization process and document templates are available on our Guidance and


#### What should be included in a project business case?

EIS provides a template business case on our Guidance and Forms webpage. The business case should clearly

- · Aligns with and supports agency business and IT strategic plans
- · Aligns with racial equity vision, goals and objectives outlined in the Diversity, Equity, and Inclusion (DEI) Action Plan: A Roadmap to Racial Equity and Belonging for the State of Oregon
- Aligns with and supports the <u>Governor's goals</u>, <u>priorities and initiatives</u>, the <u>EIS Strategic Framework</u>, Oregon's Cloud Forward Framework, Oregon's Data Strategy, and the EIS Modernization Playbook
- Supports the scores and analysis represented within the IT Project Prioritization Matrix

March 2024

Page 1

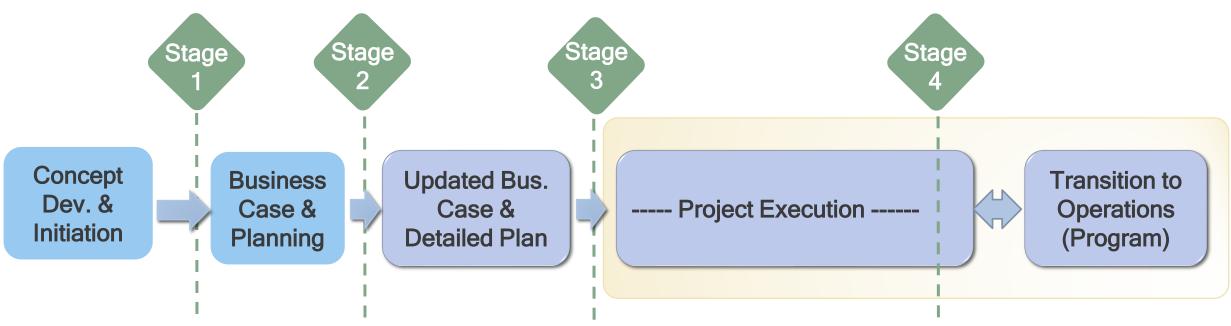


Continuing projects drawing upon funds granted in prior biennia do not need to come through prioritization again.

## Large IT Projects

- ...(with few exceptions) exceed \$1M and span multiple years, sometimes multiple biennia, in duration.
- ...are typically, mission critical, inherently risky and complex.
- -....Have original budget and schedule estimates that were, in most cases, established twelve to fifteen months prior to biennium in which the agency plans to initiate the project.
- Involve several procurements/contracts (e.g. Project Management, System Integration, Solution Provider, Change Management, etc.).
- •...Require a control framework and may require the consistent and periodic application of "gated" controls for scoping, planning, funding, executing, and overseeing project work, and the transition to operations.

# Joint State CIO/LFO Stage Gate Review Process (2014 - forward)



- Pre-Stage Gate 1: Concept Development/Project Initiation
- Stage 1. High Level Planning & Business Case (Initial → Detailed)
- Stage 2. Updated Business Case + Foundational Planning
- Stage 3. Detailed Planning Transition to Project Execution
- Stage 4. Transition from Project to Operations (Program)

# Major IT Project/Program Oversight IT Modernization Initiatives

Program Areas	Types of Systems
Administration	Licensing and Permitting Systems
Consumer and Business Services	Grant Management Systems
Economic Development	Financial and Case Management Systems
Education	Cybersecurity, Emergency Management, Mutual Aid
Health and Human Services	Health & Human Services; Electric Health Records
Natural Resources	Retirement & Benefit Management
Public Safety	Law Enforcement/Public Safety
Transportation	Misc. IT Modernization Initiatives
Legislative and Judicial Branch	Other

Note: 71 Major IT Projects >\$1 Million USD | Total Estimated IT Project Portfolio Budget ~ \$1.2 Billion USD 2025-27 Biennium: 38 IT related Policy Option Packages

# Oregon Methods of Funding IT Programs and Projects

- Enterprise or Shared IT Service Programs and Projects
  - **Direct Legislative Appropriation:** An amount of money from the General Fund approved by the Legislature for a specific purpose.
  - **Special Purpose Appropriation:** A General Fund appropriation to the Emergency Board for a specific purpose.
    - When the appropriation is established, it states the agency and specific purpose for the funds.
    - The Emergency Board can only allocate funds to that agency and for that purpose.
    - There is also an expiration date for the appropriation. After that date, any remaining funds become available for any purpose for which the Emergency Board may lawfully allocate funds.

# Methods of Funding Oregon IT Programs and Projects

- Enterprise or Shared IT Service Programs and Projects
  - **Price List of Goods and Services** (Chargeback/Cost Recovery & Assessments)
    - Identifies projected state assessments and user fees. Compiled for budgeting by the Department of Administrative Services (DAS).
    - Includes assessments and fees of DAS, DAS Office of Enterprise Information Services, Department of Justice, Correction Industries, Secretary of State, Treasurer of State, and Central Government Services (certain costs of the legislative assembly, Legislative Fiscal Office, Legislative Council, and Governor's Office).
    - Also allocates other shared statewide costs for services of the PEBB Employee Assistance Program, State Library, Law Library, Government Ethics Commission, and Capitol Mall security functions
      - **Example:** Office of Enterprise Information Services (State CIO), Cybersecurity Services, Data Center Services, Chief Data Office, and Geospatial Enterprise Office; Enterprise M365 Subscriptions, Software licensing, Support Services

Oregon State Government Price List of Goods and Services (2025-27):

https://www.oregon.gov/das/Financial/Documents/2025-27 PriceList GB-Final.pdf

# Methods of Funding IT Operations and Projects (Continued)

### Enterprise, Program Area, or Agency IT Programs and Projects

- Base/Current Service Level Budget: A projected expenditure level representing the estimated cost of providing currently authorized services in the ensuing biennium.
  - Example Internal custom software development or modification/enhancement of an existing system
- **Grant Funding:** Legislative approval to apply for, accept, and expend grant funds is required.
- **Fees:** A fee is a charge, fixed by law, for the benefit of a service or to cover the cost of a regulatory program or the costs of administering a program for which the fee payer benefits. For example, professional license fees which cover the cost of administering and regulating that category of professions are fees.
  - Other charges that are categorized as fees include tolls and tuition.
  - Fees must be authorized in statute. The Legislature may set the rates in statute or authorize a state agency to set rates using administrative procedures.

**Example:** Licensing Board or Commission requesting a fee increase to pay for a new IT system (on-premise or SaaS) or convenience/transaction fee charged on new licensure applications/renewals

# Methods of Funding IT Operations and Projects (Continued)

- Policy Option Package required for new \$, spending authority, positions
  - A package that presents policy and program changes above or below the agency's current service level budget. Examples of a policy package could include:
    - Forming new programs or expanding existing programs. Proposing new projects (including IT)
    - Reducing or ending programs or phasing out positions or costs (including those related to IT)
    - Requesting enhanced funding for existing programs or projects (including IT).
    - Transfer Programs between agencies (if not previously approved)
    - Shifting from one fund source to another.
    - Establishing or increasing fees.
    - Implementing a reorganization of an agency.
    - Funding of legislative concepts.
    - Proposing Capital Construction Projects (including those related to IT)

# Methods of Funding IT Operations and Projects (Continued)

- Bonding: A bond authorized to be issued to finance real and personal property owned or operated by the state. Article XI-Q bonds, for which enabling legislation was approved in 2011, have replaced Certificates of Participation (COPs) for financing projects (including those related to IT)
- **Financing Agreement:** Any agreement to finance real or personal property, which is or will be owned and operated by an agency. Includes lease-purchase, installment sale, or loan agreements and Certificates of Participation.
- **Debt Service:** Expenditures for principal, interest, discounts, and premiums related to payment of state debt. Agencies must budget for these costs throughout the life of the bond.

### **Agency Guide to Financing Capital Projects with Article XI-Q Bonds**

- <a href="https://www.oregon.gov/das/Financial/CapFin/Documents/XI-Q%20Bond%20Program%20Agency%20Guide.pdf">https://www.oregon.gov/das/Financial/CapFin/Documents/XI-Q%20Bond%20Program%20Agency%20Guide.pdf</a>

### Article IX-Q Bond Program - Quick Reference

### IT Asset Projects - Agency Tax Exempt Bonds

### Real or personal property <u>owned</u> or <u>operated</u> by the State of Oregon

### Allowable Capitalized Costs:

- Application Development Stage Costs (See OAM 15.60.40)
  - Configuration/Coding
  - Hardware/Software Purchase
  - Hardware Installation
  - Testing
  - Data Conversion (only if the conversion is necessary to make the software operational)
- Software License Agreements
  - Must have the "Right to Use" the software
  - Must be Non-Cancellable
- Off the Shelf Capitalized Software Programs
- Direct Project Costs
  - Contractor (application development costs only)
  - Travel Directly Related to the Project
  - Third-party Hosting Services
- Direct Labor Costs (must be actual hours worked on the project, not rates or percentages)
  - Project manager
  - Employee

Article IX-Q Bond Program – IT Asset Projects

### Un-allowable Costs:

- Preliminary Project Stage Costs (See OAM 15.60.40)
  - Conceptual Formulation of Alternatives
  - Evaluation of Alternatives
  - Determination if Technology is needed
  - Final Selection of Alternatives
- Post-Implementation/Operation Stage Costs (See OAM 15.60.40)
  - Training
  - User/Operational Manuals
  - Software Maintenance
- Related Party Costs
  - Agency to Agency Payments (payment never reaches a non-governmental entity)
  - DOJ, BOLI, DEQ fees
  - State Data Center Fees (unless costs can be directly traceable to an outside vendor)
- Indirect/Administrative Costs
  - Office supplies
  - o Rent
  - Overhead Costs
- Operational Costs
  - Membership Dues
  - Moving Expenses
  - Maintenance Fees

# Technology Innovation & Modernization Funds Other States across the Nation (past/current/proposed)

- Arkansas
- 2. California Technology Modernization Fund
  - a. California Judicial Branch Improvement & Modernization Fund
- Colorado Innovation Fund
- 4. Connecticut IT Capital Investment Program
- 5. Georgia Technology Empowerment Fund
- 6. Iowa
- 7. Kansas
- 8. Kentucky
- Louisiana
- 10. Maryland Information Technology Investment Fund
- 11. Massachusetts Future Tech Act (Bond funding)
- 12. Michigan Information Technology Investment Fund
- 13. Minnesota Technology Modernization Fund

- 14. Mississippi HB 1491 (2025) Technology Innovation Fund
- **15.** Ohio
- 16. Oregon
  - a. <u>Productivity Improvement Program</u> dormant since early 1990s
  - <u>SB 1090 (2025)</u> Technology Modernization Fund under consideration in 2025 legislative session
- 17. New York
- 18. North Dakota
- 19. South Carolina
- 20. South Dakota IT Modernization Fund
- 21. Tennessee System Development Fund
- 22. Texas Technology Improvement and Modernization Fund
- 23. Utah
- 24. Vermont § 3306. Technology Modernization Special Fund
- 25. Washington Innovation and Modernization Program
- 26. Virginia Technology Infrastructure Fund
- 27. Other States TBD

<sup>\*</sup> Preliminary List – confirmed in collaboration with NASCIO

## Oregon Productivity Improvement Program

**Oregon Revised Statutes (ORS) 182.365 – 182.400 (Productivity Improvement Programs)** 

- 182.365 Legislative findings; definitions for ORS 182.365 to 182.400
- 182.375 State Productivity Improvement Revolving Fund; creation; sources; uses
- 182.380 Credit of certain savings to General Fund
- 182.385 Identification of reduced expenses resulting from improved efficiency
- 182.390 Plan for increased efficiency
- 182.395 Ineligibility of new programs for credits
- 182.400 Report on productivity improvement program

**Status:** Established in 1989. Information on the fund may exist within the Secretary of State Archival Records. However, inflows/outflows of monies for the fund were not captured within State Financial Management System in 1994. Program has been dormant since that time, but statutory framework exists.

Oregon Revised Statutes (ORS) - Chapter 182 - <a href="https://www.oregonlegislature.gov/bills\_laws/ors/ors182.html">https://www.oregonlegislature.gov/bills\_laws/ors/ors182.html</a>

## Oregon Senate Bill 1090 (2025) Technology Modernization Fund

### What the Measure Does:

- Requires the Oregon Department of Administrative Services to create a program to award grants and provide loans to state agencies for replacing outdated information technology and for certain other purposes.
- Creates an advisory board that the department must consult in awarding grants and providing loans.
- Establishes the Technology Modernization Fund and appropriates moneys in the fund to the department for the purpose of the department's grant and loan program.

**Status:** Assigned to the Joint Committee on Information Management and Technology (JLCIMT). Informational Meeting and Public Hearing Scheduled on April 4, 2025.

JLCIMT Website: <a href="https://olis.oregonlegislature.gov/liz/2025R1/Committees/JLCIMT/Overview">https://olis.oregonlegislature.gov/liz/2025R1/Committees/JLCIMT/Overview</a>

JLCIMT Agenda (April 4, 2025): <a href="https://olis.oregonlegislature.gov/liz/2025R1/Committees/JLCIMT/2025-04-04-13-00/MeetingMaterials">https://olis.oregonlegislature.gov/liz/2025R1/Committees/JLCIMT/2025-04-04-13-00/MeetingMaterials</a>

SB 1090 (2025): <a href="https://olis.oregonlegislature.gov/liz/2025R1/Measures/Overview/SB1090">https://olis.oregonlegislature.gov/liz/2025R1/Measures/Overview/SB1090</a>

SB 1090 Preliminary Staff Measure Summary:

• https://olis.oregonlegislature.gov/liz/2025R1/Downloads/CommitteeMeetingDocument/297945

## Contact Information & Resources

Sean McSpaden, Principal Legislative IT Analyst

Committee Administrator:

- Joint Legislative Committee on Information Management and Technology
- Transparency Oregon Advisory Commission

Email: Sean.L.McSpaden@oregonlegislature.gov | Phone: 503-986-1835



### Resources

- 2025-2027 Biennial Budget Instructions
  - https://www.oregon.gov/das/Financial/Pages/Budgetinstruct.aspx
- 2025-2027 Price List of Goods and Services
  - https://www.oregon.gov/das/Financial/Documents/2025-27 PriceList GB-Final.pdf
- Agency Guide to Financing Capital Projects with Article XI-Q Bonds (January 2024)
  - <a href="https://www.oregon.gov/das/Financial/CapFin/Documents/XI-Q%20Bond%20Program%20Agency%20Guide.pdf">https://www.oregon.gov/das/Financial/CapFin/Documents/XI-Q%20Bond%20Program%20Agency%20Guide.pdf</a>
- Strategic IT Plans
  - Governor Kotek's Expectations Document (January 2023), ORS 276A.206, ORS 276A.233 -276A.236
  - Agency IT Strategic Planning Guide -<a href="https://www.oregon.gov/das/strategy/Documents/EIS Agency IT Strategic Plan Template and Guide.pdf">https://www.oregon.gov/das/strategy/Documents/EIS Agency IT Strategic Plan Template and Guide.pdf</a>
  - Agency Strategic IT Plans <a href="https://www.oregon.gov/transparency/Pages/strategic-planning.aspx">https://www.oregon.gov/transparency/Pages/strategic-planning.aspx</a>
  - Progress Report on Legacy System Modernization in Oregon (December 2024)

### Resources

- IT Project Oversight
  - https://www.oregon.gov/eis/project-portfolio-performance/Pages/guidance-and-forms.aspx
- IT Project Prioritization Guide & Matrix
  - https://www.oregon.gov/eis/project-portfolio-performance/Documents/eis-p3-2025-27-budget-spreadsheet.xlsx
  - https://www.oregon.gov/eis/project-portfolio-performance/Documents/eis-p3-2025-27-IT-project-prioritization-guide.docx
  - https://www.oregon.gov/eis/project-portfolio-performance/Documents/eis-p3-2025-27-IT-project-prioritization-matrix.xlsx

### **IT Investment Oversight Policy**

- https://www.oregon.gov/das/policies/107-004-130.pdf
- https://www.oregon.gov/das/Policies/107-004-130 PR.pdf
- https://www.oregon.gov/eis/project-portfolio-performance/Documents/eis-p3-it-investment-form.docx

### IT Oversight & Independent Quality Assurance (QA) Policy Requirements

- https://www.oregon.gov/eis/shared-services/Pages/statewide-qa.aspx
- https://www.oregon.gov/das/Policies/107-004-030.pdf
- https://www.oregon.gov/das/Policies/107-004-030 PR.pdf

### Resources

### Joint State Chief Information Officer/Legislative Fiscal Office (LFO) Stage Gate Review Process

- IT Investment Oversight <a href="https://www.oregon.gov/eis/project-portfolio-performance/Pages/it-investment-oversight.aspx">https://www.oregon.gov/eis/project-portfolio-performance/Pages/it-investment-oversight.aspx</a>
- Diagrams <a href="https://www.oregon.gov/eis/project-portfolio-performance/Documents/eis-p3-stage-gate-functional-reference-model.pdf">https://www.oregon.gov/eis/project-portfolio-performance/Documents/eis-p3-stage-gate-functional-reference-model.pdf</a>

### **Project Oversight**

- Guide: <a href="https://www.oregon.gov/eis/project-portfolio-performance/Documents/eis-p3-guide-project-oversight.pdf">https://www.oregon.gov/eis/project-portfolio-performance/Documents/eis-p3-guide-project-oversight.pdf</a>
- IT Investment Form <a href="https://www.oregon.gov/eis/project-portfolio-performance/Documents/eis-p3-it-investment-form.docx">https://www.oregon.gov/eis/project-portfolio-performance/Documents/eis-p3-it-investment-form.docx</a>
- Business Case Template <a href="https://www.oregon.gov/eis/project-portfolio-performance/Documents/eis-p3-business-case-template-v3.docx">https://www.oregon.gov/eis/project-portfolio-performance/Documents/eis-p3-business-case-template-v3.docx</a>
- LFO Business Case Evaluation Template Available upon Request



## Guidance, Methodologies, & Standards

### **IT Statutes and Policies**

ORS 276A.200 - 276A.575

**State IT Policies** 

State IT Rules

**State CIO Directives** 

### **Procurement Statutes**

**ORS 279A** 

ORS 279A.050 Procurement authority

ORS 279A.075 Delegation

**ORS 279B** 

ORS 279B.030 - Demonstration that procurement will cost less than performing service with contracting agency's own personnel and resources or that performing service is not feasible

ORS 279B.040 - Prohibition on accepting bid or proposal from contractor that advised or assisted contracting agency to develop specifications or solicitation documents

### **Methodology Standards**

- Project Management
  - Project Management Body of Knowledge (PMBOK)
- IT Service Management
  - IT Infrastructure Library (ITIL)
- IT Security
  - NIST Cybersecurity Framework
  - NIST 800 series
  - ISO 27001, ISO 27002
  - Center for Internet Security (CIS)/MS-ISAC Controls
- Control Objectives for Information Technology (COBIT)
- Risk Management
  - ISO 31000, COSO ERM Framework
- Change Management Varied
- Other To be determined/Project specific

## Questions?

### Legislative Fiscal Office

900 Court Street NE, Room H-178, Salem, Oregon 97301 Oregon State Capitol | (503) 986-1828 | www.oregonlegislature.gov/lfo