ISO New England Regional Update

ISO-NE PUBLIC

ISO new england




Sarah Adams

STATE POLICY ADVISOR

Overview of Presentation

- About ISO New England
- Grid Transformation
- Transmission Developments
- ISO New England Studies



ABOUT ISO NEW ENGLAND



ISO New England Performs Three Critical Roles to Ensure Reliable Electricity at Competitive Prices

Grid Operation

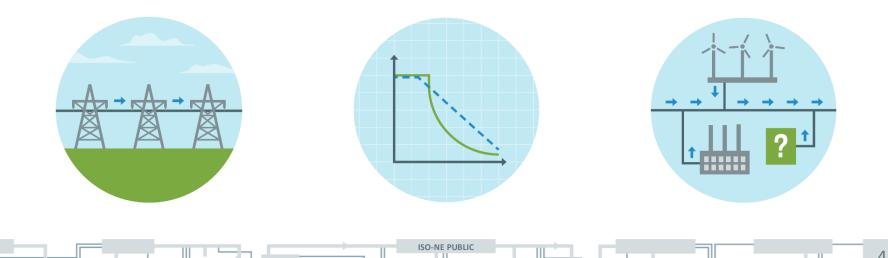
Coordinate and direct the flow of electricity over the region's high-voltage transmission system

Market Administration

Design, run, and oversee the markets where wholesale electricity is bought and sold

Power System Planning

Study, analyze, and plan to make sure New England's electricity needs will be met over the next 10 years



ISO New England's Mission and Vision

Mission: What we do

Through collaboration and innovation, ISO New England plans the transmission system, administers the region's wholesale markets, and operates the power system to ensure reliable and competitively priced wholesale electricity

Vision: Where we're going

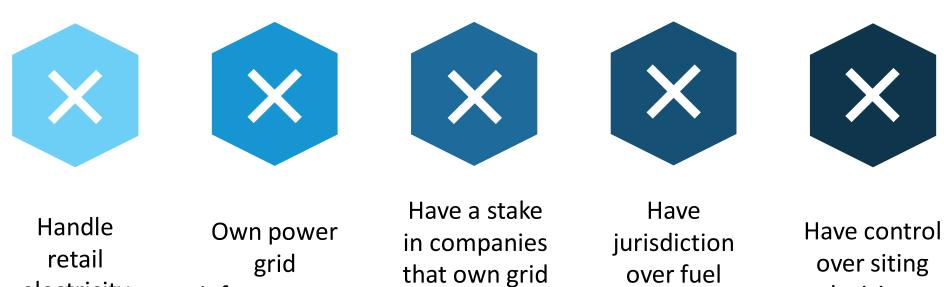
To harness the power of competition and advanced technologies to reliably plan and operate the grid as the region transitions to clean energy





The ISO's new **Vision** for the future represents our long-term intent and guides the formulation of our Strategic Goals

Things We Don't Do



electricity

infrastructure

infrastructure

ISO-NE PUBLIC

infrastructure

decisions

GRID TRANSFORMATION

Achieving state policy goals will fundamentally change the resource mix



There Are Four Pillars Necessary to Support a Successful Clean Energy Transition



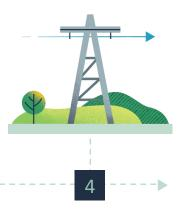
Significant amounts of clean energy to power the economy with a greener grid

Balancing resources that keep electricity supply and demand in equilibrium



Energy adequacy—a dependable energy supply chain and/or a robust energy reserve to manage through extended periods of severe weather or energy supply constraints

ISO-NE PUBLIC



Robust transmission to integrate renewable resources and move clean electricity to consumers across New England

ISO-NE Is a Summer-Peaking System

New England shifted from a winter-peaking system to a summer-peaking system in the early 1990s, largely because of the growth of air conditioning and a decline in electric heating

- Peak demand on a normal summer day has typically ranged from 17,500 MW to 22,000 MW
- Summer demand usually peaks on the hottest and **most humid** days and averaged roughly 25,600 MW since 2000
- Region's all-time summer peak demand was **28,130 MW** on **August 2, 2006**

The region could shift back to a **winter-peaking system** with the electrification of heating demand

 Region's all-time winter peak demand was 22,818 MW on January 15, 2004







State Laws Target Deep Reductions in CO₂ Emissions and Increases in Renewable and Clean Energy

≥80% by 2050	Five states mandate greenhouse gas reductions economy wide: MA, CT, ME, RI, and VT (mostly below 1990 levels)
Net-Zero by 2050	MA emissions requirement
80% by 2050	MA clean energy standard
90% by 2050	VT renewable energy requirement
100% by 2050	ME renewable energy goal
Carbon-Neutral by 2045	ME emissions requirement
100% by 2040	CT zero-carbon electricity requirement
100% by 2030	RI renewable energy requirement

ISO-NE PUBLIC

Dramatic Changes in the Energy Mix

New England made a major shift from coal and oil to natural gas over the past two decades, and is shifting to renewable energy in the coming decades

Percent of Total Electric Energy Production by Source (Past, Present, Future) 56% 45% ■ 2040 (S3) 2000 2022 25% 23% 18% 16% 14% 14% 14% 13% 12% 12% 11% 11% 5% 6% 3% 1.5% 0.3% 0% Nuclear Oil Natural Gas Hydro Coal Imports Renewables

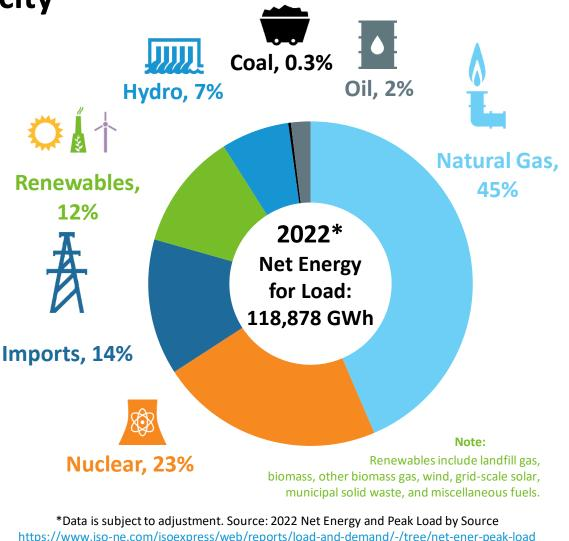
Source: ISO New England <u>Net Energy and Peak Load by Source</u>; data for 2022 is preliminary and subject to resettlement; data for 2040 is based on Scenario 3 of the ISO New England <u>2021 Economic Study: Future Grid Reliability Study Phase 1</u>.

Renewables include landfill gas, biomass, other biomass gas, wind, grid-scale solar, behind-the-meter solar, municipal solid waste, and miscellaneous fuels.

Lower-Emitting Sources of Energy Supply Most of New England's Electricity

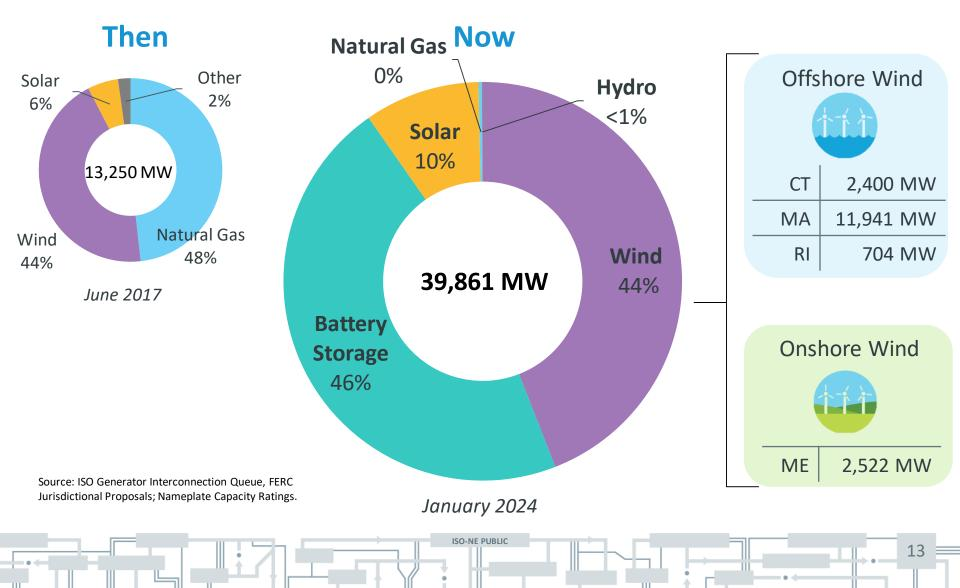
ISO-NE PUBLIC

- In 2022, most of the region's energy needs were met by natural gas, nuclear, imported electricity (mostly hydropower from Eastern Canada), renewables, and other low- or non-carbonemitting resources
- Region is transitioning away from older coal and oil resources



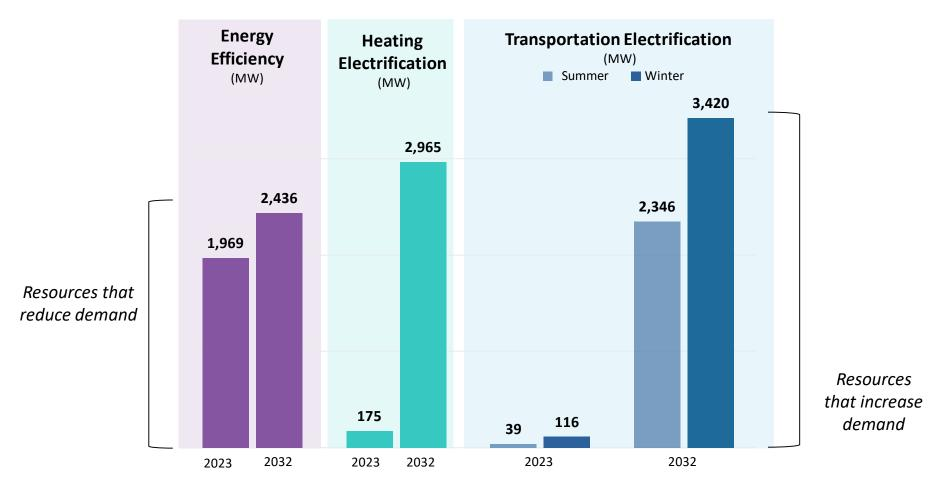
The ISO Generator Interconnection Queue Provides a Snapshot of Resource Proposals

Dramatic shift in proposed resources from natural gas to battery storage and renewables



ISO's Ten-Year Forecasts Provide an Outlook for Electricity Use and Peak Demand

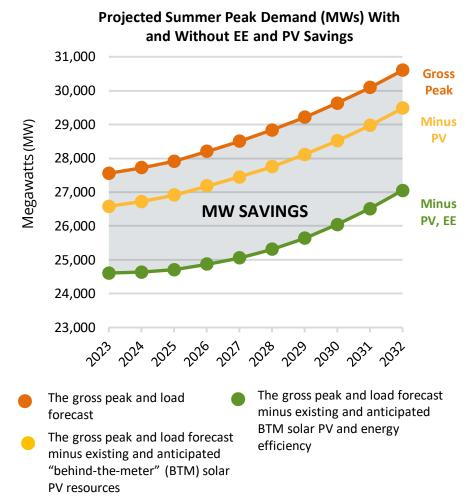
Deployment of these technologies create new challenges for grid operations and forecasting



Source: ISO New England 2023-2032 Forecast Report of Capacity, Energy, Loads, and Transmission (2023 CELT Report) (May 2023)

Energy Efficiency and Behind-the-Meter Solar Resources Are Reducing Peak Demand

ISO-NE PUBLIC



- **28,130 MW:** all-time summer peak demand, set on August 2, 2006
- Energy efficiency (EE) and behindthe-meter (BTM) solar are reducing peak demand
- Peak demand reductions:

2023: EE and BTM solar reduce
peak demand by 10.7%
2032: EE and BTM solar reduce
peak demand by 11.6%

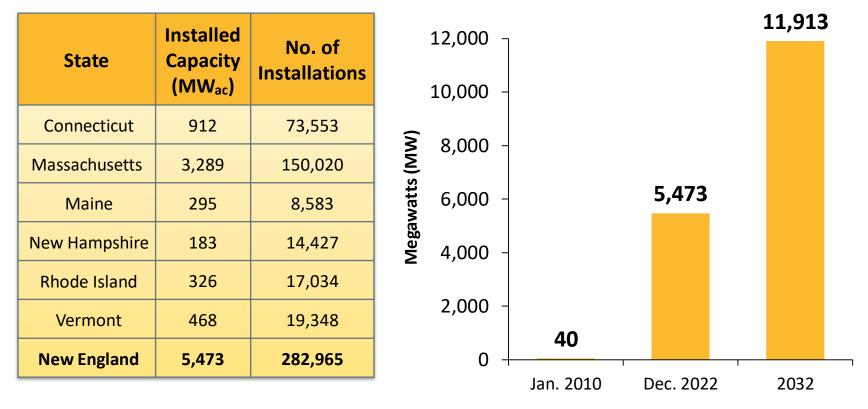
Source: ISO New England 2023 Forecast Data. Summer peak demand is based on the "50/50" forecast.

ISO New England Forecasts Strong Growth in Solar Photovoltaic (PV) Resources

December 2022 Solar PV Installed Capacity (MW_{ac})

Cumulative Growth in Solar PV through 2032 (MW_{ac})

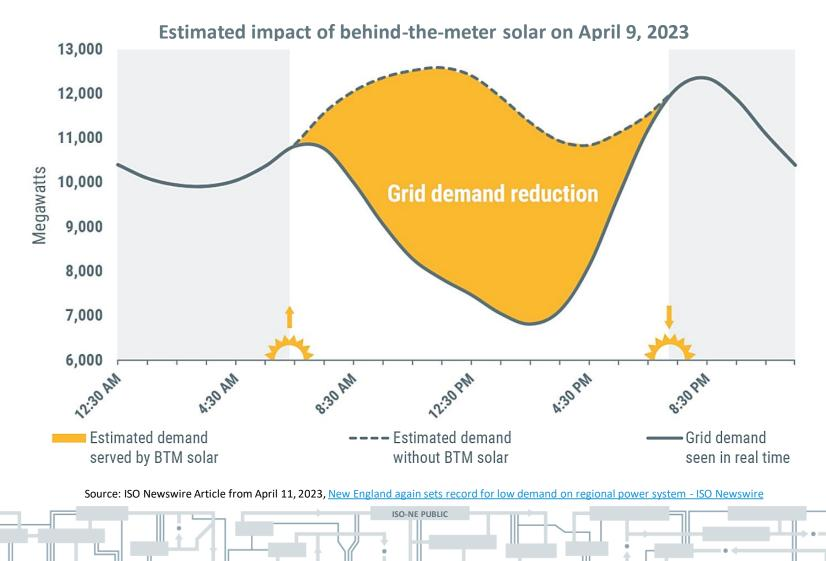
16



Note: The bar chart reflects the ISO's projections for nameplate capacity from PV resources participating in the region's wholesale electricity markets, as well as those connected "behind the meter." The forecast does not include forward-looking PV projects > 5 MW in nameplate capacity. Source: <u>ISO New England 2023-2032 Forecast Report of Capacity, Energy,</u> <u>Loads, and Transmission</u> (2023 CELT Report) (May 2023), and <u>2023 Photovoltaic (PV) Forecast</u>; MW values are AC nameplate.

Nighttime Electricity Load on the Region's Electric Grid is Exceeding Daytime Consumption On Sunny Days

Continued development of solar deployment drives down afternoon load, especially in spring when demand is lower



TRANSMISSION DEVELOPMENTS




Overview of Transmission Planning

- As the Regional Transmission Organization, the ISO is required to identify transmission infrastructure solutions that are essential for maintaining power system reliability in New England
- Through an open stakeholder process, the ISO is responsible for the development of long-range plans to address future system needs over the ten-year planning horizon

ISO New England 2023 Regional System Plan

- Summarized in a Regional System Plan (RSP)
- The transmission planning process is governed by a FERC-approved tariff
- The transmission planning process has been revised to comply with the Federal Energy Regulatory Commission's (FERC) Order No. 1000



2023 Regional System Plan

- To forecast system needs 10 years out, the RSP considers:
 - Forecasts of Electric Energy, EE, and PV Capacity and Energy
 - Existing and Future Resource Development in Areas of Need
 - Fuel-Related Risks to System Reliability
 - Existing and Pending Environmental Regulations
 - Projections of Capacity and Operating Reserves Needs
 - Federal, State, and Regional Initiatives
 - Transmission System Needs, Solutions, and Cost Considerations
 - Interregional Planning
- ISO New England hosted a public meeting to discuss the 2023 Regional System Plan on November 1
 - A <u>recording</u> of the meeting is available on our website

ISO-NE PUBLIC



ISO New England's Regional System Plan (RSP) is a comprehensive look at the 10-year horizon for New England's power grid, including resources, transmission, market efficiencies, and economic and environmental considerations. The RSP helps regional stakeholders assess needs related to grid reliability. Publishing an RSP at least once every three years is one of the ISO's responsibilities as mandated by the Federal Energy Regulatory Commission (FERC). This overview of the 2023 RSP highlights key updates since the 2021 RSP.

State and Federal Initiatives



State policy objectives and federal funding initiatives related to the clean energy transition have a significant impact on power system planning.

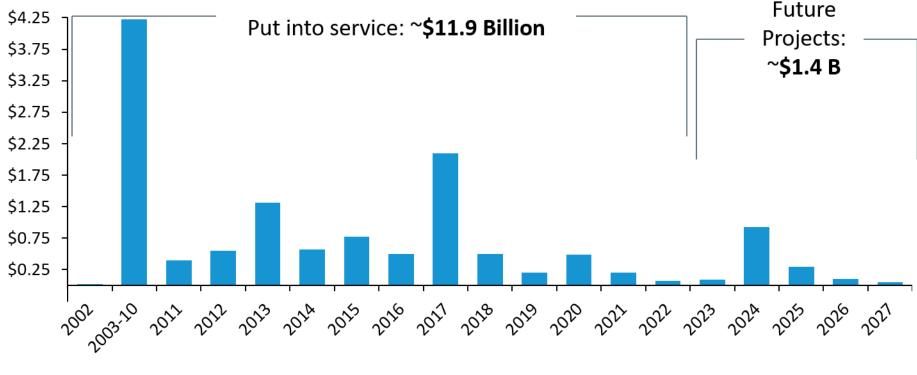
- ISO staff provided technical assistance to the New England states as they applied for funding related to the Bipartisan Infrastructure Law of 2021
- Prompted by Massachusetts renewable energy laws, construction of the New England Clean Energy Connect (NECEC), a major new transmission line, will bring 1,200 MW of hydropower from Québec into the region via Maine.
- Maine utility regulators have approved a major transmission line and wind farm that will connect Northern Maine to ISO New England and will provide renewable energy to Maine and Massachusetts utilities
- Passage of state legislation continues to increase authorizations for offshore wind procurements.

Regional System Plan 2023 Summary

New England Has Made Major Investments in Transmission to Ensure a Reliable Electric Grid

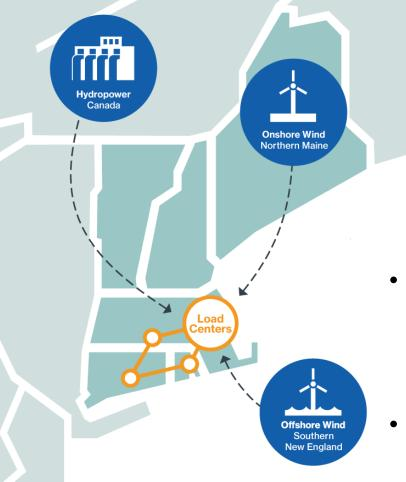
Transmission investment by year that projects are put into service (capital costs)

Billions of Dollars



Source: ISO New England RSP Transmission Project Listing, October 2023 Estimated future investment includes projects under construction, planned and proposed

ISO-NE PUBLIC



Lines represent types of ETUs private developers have proposed in recent years

Source: ISO Interconnection Queue (January 2024)

Developers Are Proposing Large-Scale Transmission Projects to Deliver Clean Energy to Load Centers

- Developers are proposing eight elective transmission upgrades (ETUs) to help deliver over **14,000 MW** of clean energy to New England load centers
- Wind projects make up over 40% of new resource proposals in the ISO Queue

ISO-NE PUBLIC

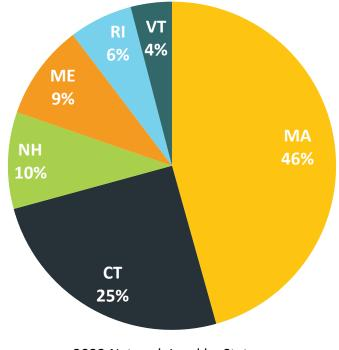
 Most are offshore wind proposals in southern New England, but some are onshore wind proposals in northern New England and would require transmission to deliver the energy to load centers

How Are Transmission Costs Allocated?

ISO-NE PUBLIC

- The New England electric grid is a tightly interconnected system; each state shares in the benefits of reliability and market efficiency upgrades
- The amount of electricity demand in an area determines its share of the cost of new or upgraded transmission facilities needed for reliability or market efficiency





2022 Network Load by State

Changes to Transmission Planning Processes

- The ISO revised Attachment K to incorporate new transmission planning process designed to look beyond the current 10-year planning horizon
 - Changes filed in <u>December 2021</u>; accepted by FERC in <u>February 2022</u>

- The 2050 Transmission Study is the first example of this longer-term transmission study
- New England states have many goals and mandates related to energy and environmental objectives
- Individual states and the New England States Committee on Electricity (NESCOE) provide input during the planning process



OTHER ISO NEW ENGLAND STUDIES



Overview of Studies Supporting Future Grid

• Weather: Operational Impacts of Extreme Weather Events

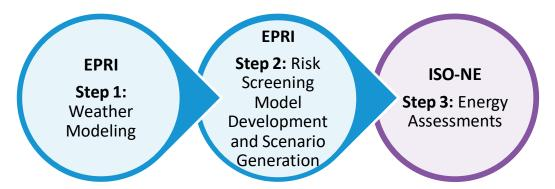
ISO-NE PUBLIC

- Rigorously model likelihood and impact of extreme weather events
- Transmission: 2050 Transmission Study
 - Determine transmission needs to support renewable/high load future
- Operations: Future Grid Reliability Study (Phase 1)
 - Examine operational effects of renewable-heavy grid
- Markets: Pathways to the Future Grid
 - Evaluate different market options to support a renewable-heavy grid
- Reliability: <u>Transmission Planning for the</u> <u>Clean Energy Transition</u>
 - Explore how near-term needs assessments should evolve with renewables



Operational Impact of Extreme Weather Events – Energy Adequacy Study

- <u>Operational Impact of Extreme Weather Events</u> is a probabilistic energy-security study undertaken jointly by the ISO and the Electric Power Research Institute (EPRI)
- The study seeks to inform the region about future energy adequacy risks and provide context for assessing solutions, is one of several <u>key projects</u> undertaken by the ISO to help New England prepare for tomorrow's greener grid
- The study is being undertaken in three major steps, with EPRI providing weather modeling and risk screening model development, and ISO completing the energy assessments, using the <u>21-day energy assessment tool</u>



 The energy adequacy risk profile is dynamic and will be a function of the evolution of both supply and demand profiles

Energy Adequacy Study Key Takeaways

- <u>Final Report</u> released in December 2023 includes results of Step 3 energy assessments completed for winter and summer 2027 and 2032 events, and reviews sensitivity analysis performed for the worst case 2032 winter event
- Results reveal a range of energy shortfall risks and associated probabilities and reveal similar energy adequacy risk with and without the Everett Marine Terminal in-service
- Sensitivity analysis of 2032 worst-case scenarios indicate an increasing energy shortfall risk profile between 2027 and 2032
- Timely additions of BTM and Utility Scale PV, offshore wind, and incremental imports from NECEC are critical to mitigate energy shortfall risks that result from significant peak winter load growth and retirements
- This energy adequacy study tool developed in partnership with EPRI provides a much needed foundation for the ISO to monitor risks and study the system as it continues to evolve



Introduction to the Regional Energy Shortfall Threshold (REST)

- The Probabilistic Energy Adequacy Tool (PEAT) framework for risk analysis under extreme weather events will be essential for evaluating regional energy shortfall risk as the resource mix evolves and as climate projections are refined
- ISO's initial 2027 and 2032 energy adequacy study results are expected to help inform the development of a Regional Energy Shortfall Threshold (REST)
 - ISO expects that the REST will be a reliability-based threshold that reflects the region's level of risk tolerance with respect to energy shortfalls during extreme weather
- The REST scope of work was <u>introduced</u> at the December NEPOOL Reliability Committee meeting; work will continue through 2024

More information on the Operational Impacts of Extreme Weather Events Key Project, including ongoing efforts related to development of a Regional Energy Shortfall Threshold, is available on the ISO website: <u>Operational Impacts of Extreme Weather Events Key Project (iso-ne.com</u>)

2050 Transmission Study

A High-Level Study for the Years 2035, 2040, and 2050

- Initial study scope and assumptions developed in conjunction with the states and in accordance with a recommendation from NESCOE's October 2022 <u>New England States Vision Statement</u>
- Aims to **inform the region** of the amount, type, and high-level cost estimates of transmission infrastructure that would be needed to cost-effectively:
 - Incorporate clean-energy and distributed-energy resources
 - Meet state energy policy requirements and goals, including economy-wide decarbonization
- Looks well beyond the ISO's 10-year horizon for transmission planning and is *not* a plan to build specific projects



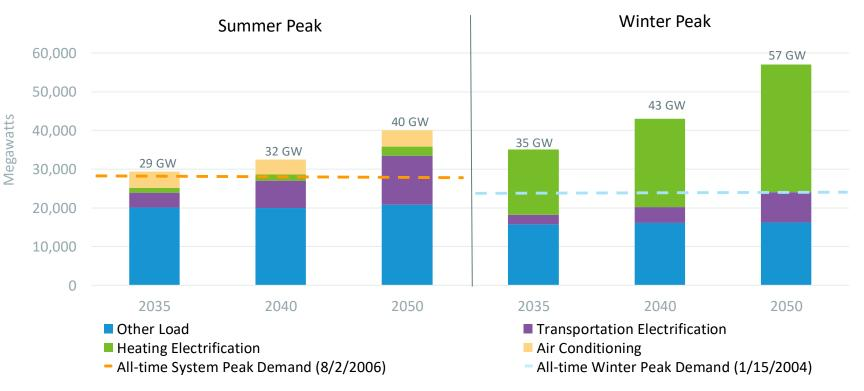
30

• The <u>Draft 2050 Transmission Study</u> was published in November 2023 and the ISO anticipates finalizing the report in early 2024

The most up-to-date information on the 2050 study is available at the <u>Planning Advisory Committee</u> and <u>Longer-Term Transmission Studies</u> webpages.

New England System Peak Grows Substantially and Shifts to Winter-Peaking

2050 Transmission Study

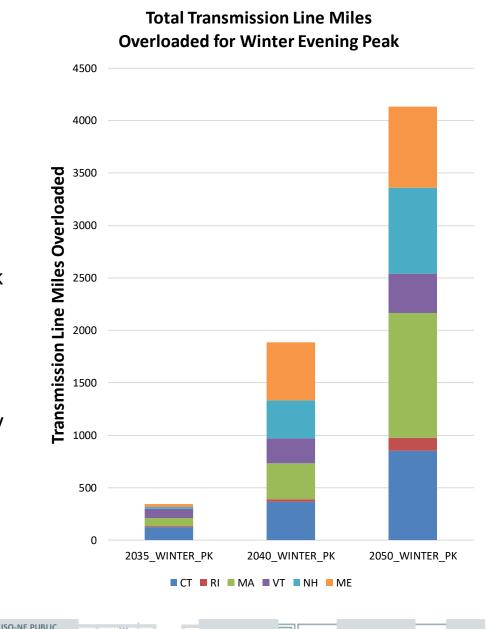


Source: ISO New England <u>2050 Study Draft Report</u>. The future scenarios in the 2050 Study were based on the All Options Pathway in <u>Massachusetts' Deep Decarbonization Roadmap</u> report, published in December 2020.

ISO-NE PUBLIC

2050 Transmission Study


- Preliminary results indicate approximately 4,000 miles, or 50%, of New England's transmission line mileage could be overloaded by 2050
- Total mileage of transmission overloads can be decreased by about 35% by reducing the 2050 winter peak from 57 GW to 51 GW
- Significant new transmission will be needed to reliably serve load under the assumptions analyzed in this study
- The final report details **multiple roadmaps** and **cost estimates** for the evolution of certain portions of the transmission system



ISO NEW ENGLAND PUBLICATIONS AND RESOURCES

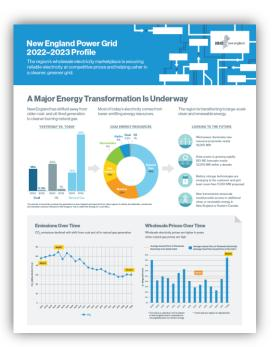


ISO New England Releases Several Publications



2022 Regional Electricity Outlook


Provides an in-depth look at New England's biggest challenges to power system reliability, the solutions the region is pursuing, and other ISO New England efforts to improve services and performance



New England Power Grid Profile

Provides key grid and market stats on how New England's wholesale electricity markets are securing reliable electricity at competitive prices and helping usher in a cleaner, greener grid

ISO-NE PUBLIC

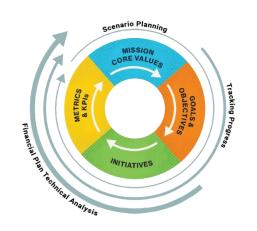


New England State Profiles

Provides state-specific facts and figures relating to supply and demand resources tied into the New England electric grid and state policies transforming the resource mix in the region

ISO New England's Strategic Plan





- In October 2022, the ISO released <u>Vision</u> <u>in Action: ISO New England's Strategic</u> <u>Plan</u>
- The plan provides insight into how the ISO intends to fulfill its three critical roles during the clean energy transition
- In addition to discussing the ISO's key goals and initiatives, the plan offers perspectives on trends shaping the power industry
- ISO CEO Gordon van Welie presented an overview of the plan at the <u>2022 Open</u> <u>Board Meeting</u>

35

Consumer Liaison Group Provides a Forum for Consumers to Learn about Regional Electricity Issues

- A forum for sharing information between the ISO and electricity consumers in New England
- The CLG Coordinating Committee consists of 12 members who represent various stakeholder groups
- Quarterly meetings are free and open to the public, with in-person and virtual options to participate
- Tentative 2024 CLG Meeting Dates:
 - Wednesday, March 6
 - Tuesday, June 4
 - Thursday, September 12
 - Wednesday, December 4



More information on the CLG is available at: <u>https://www.iso-ne.com/committees/industry-</u> <u>collaborations/consumer-liaison/</u>

36

More information on the CLG is available at: https://www.iso-ne.com/committees/industry-collaborations/consumer-liaison/

FOR MORE INFORMATION...



Subscribe to the ISO Newswire

ISO Newswire is your source for regular news about ISO New England and the wholesale electricity industry within the six-state region



Log on to ISO Express

ISO Express provides real-time data on New England's wholesale electricity markets and power system operations



Follow the ISO on X (fka Twitter)

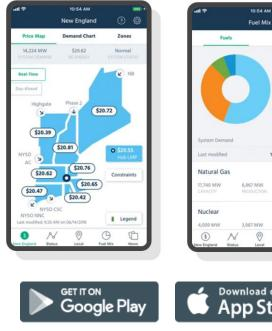
ISO-NE PUBLIC

@isonewengland



Download the ISO to Go App

ISO to Go is a free mobile application that puts real-time wholesale electricity pricing and power grid information in the palm of your hand





(?) 60

14.839 MW

0:59 AM on 06/13/2018

Renewable

2% Nucles

6% Hydre <1% Oil

<1% Coal

56% Natural Gar

Questions

ISO-NE PUBLIC



