### FY 2024-2025

DOC Women's Facility Programming and Conceptual Design

Jennifer M. V. Fitch, P.E. *Commissioner* 

Joe Aja

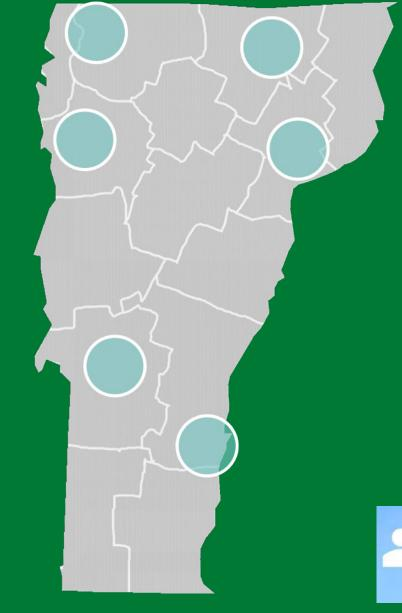
Director, Design & Construction

Tabrena Karish

Project Manager, Design &

Construction

January 26, 2024



#### TIMELINE:

2020-2021: Developed Correctional Facility Feasibility Study

2021-2022: Programming and Conceptual Design of the Women's Facility

2023-2024: Site Selection











# Evidence-Based Design





## Housing Breakdown

Re-Entry: 30+

General Population: 80

Honors: 20

Specialized Beds: 55

• Nonrated/Operational: 27

Infirmary: 4

• Flex: 4

• Assessment: 10

Incap Holding: 2

Intake Holding: 7

Rated/Permanent: 28

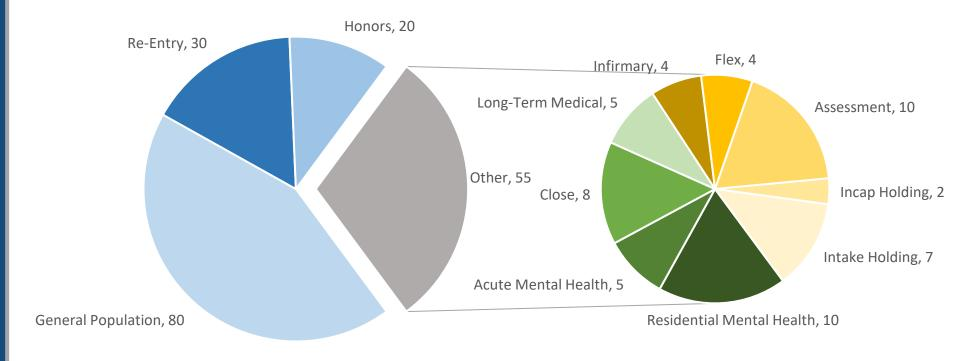
 Residential Mental Health: 10

Acute Mental Health: 5

• Close: 8

• Long-Term Medical: 5

#### **Housing Breakdown**





			SECURE	RESIDENTIA	L TREATMENT F	ACILITY			
		SECURE F	ACILITY					RE-ENTRY	
RATED BED CAPACITY		ADDITIONAL OPERATIONAL BED CAPACITY		]	RATED CAPACITY				
UNIT	CAPACITY (BEDS)	CONFIGURATION	UNIT	CAPACITY (BEDS)	CONFIGURATION		UNIT	CAPACITY (BEDS)	CONFIGURATION
CLOSE	8	SINGLE, SECURE SLEEPING ROOM	INTAKE	7	2 SINGLE, 2 GROUP (4) SECURE SLEEPING ROOM		COMMUNITY RELEASE (WORK RELEASE / RE- ENTRY	30	DOUBLE SLEEPING ROOM, POD CONFIGURATION OF 10 BEDS
MEDIUM	40	DOUBLE SLEEPING ROOM	INCAP	2	SINGLE SECURE SLEEPING ROOM		RE-ENTRY (EXPANSION)	(30 BEDS)	DOUBLE SLEEPING ROOM, POD CONFIGURATION OF 10 BEDS
MINIMUM	40	DOUBLE SLEEPING ROOM	ASSESSMENT	10	DOUBLE SECURE SLEEPING ROOM				
LONG TERM/CHRONIC MEDICAL	5	DOUBLE SLEEPING ROOM (SPACE FOR (CAREGIVER)	INFIRMARY	4	SINGLE ISOLATION SECURE SLEEPING ROOM				
ACUTE MENTAL HEALTH RESIDENTIAL MENTAL	5	SINGLE SECURE SLEEPING ROOM SINGLE SECURE	FLEX HOUSING	4	DOUBLE SECURE SLEEPING ROOMS				
HEALTH	10	SLEEPING ROOM							
HONORS HOUSING	20	DOUBLE SLEEPING ROOM							
RATED BED CAPACITY	128		OPERATIONAL BED CAPACITY	27			RATED BED CAPACITY	30	
TOTAL CAPACITY*	158								

CONFIGURATION	DRY/WFT
SECURE SLEEPING ROOM	WET
SLEEPING ROOM	DRY


EXCLUDES OPERATIONAL BEDS

RATED BED COUNT	158
NON-RATED BED COUNT FUTURE BEDS	27
TOTAL BEDS (DAY 1)	30 <b>185</b>
TOTAL BEDS (EXPANDED)	215



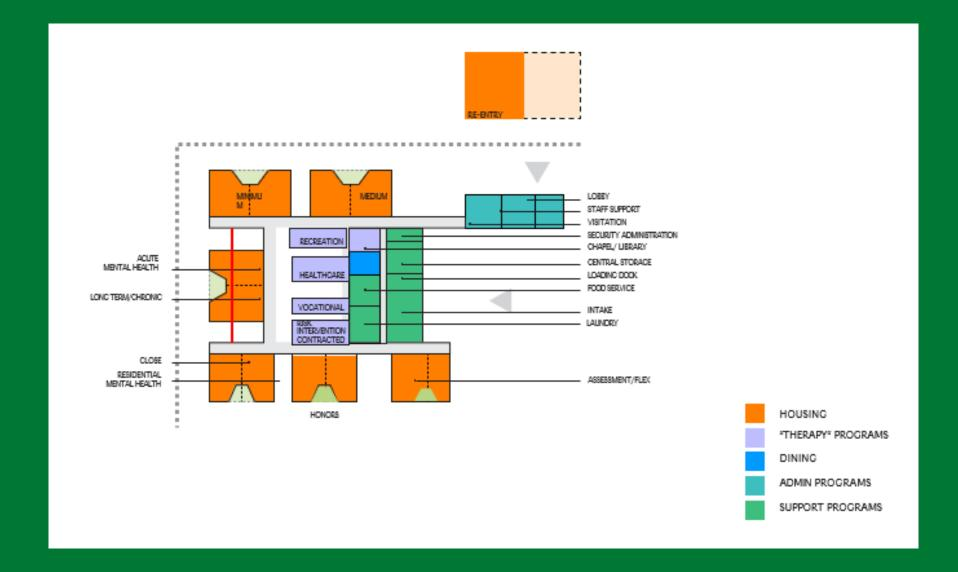
2 BED HOUSI	NG UNIT		40 BED HOUS	ING UNIT
PING ROOMS	2,457 SF	70/	SLEEPING ROOMS	3,071 SF
ROOM	5,241 SF		DAYROOM	5,241 SF
PORT AREAS	1,325 SF	+/- I J U	SUPPORT AREAS	1,325 SF
		GROSS SQUARE FOOTAGE INCREASE FOR 8 ADDITIONAL		
OSS SQFT TOTAL	9,023 SF	BEDS WITHIN A UNIT	GROSS SQFT TOTAL	9,637 SF

## Massing Studies





## **Program Plan**





## **Next Steps**

