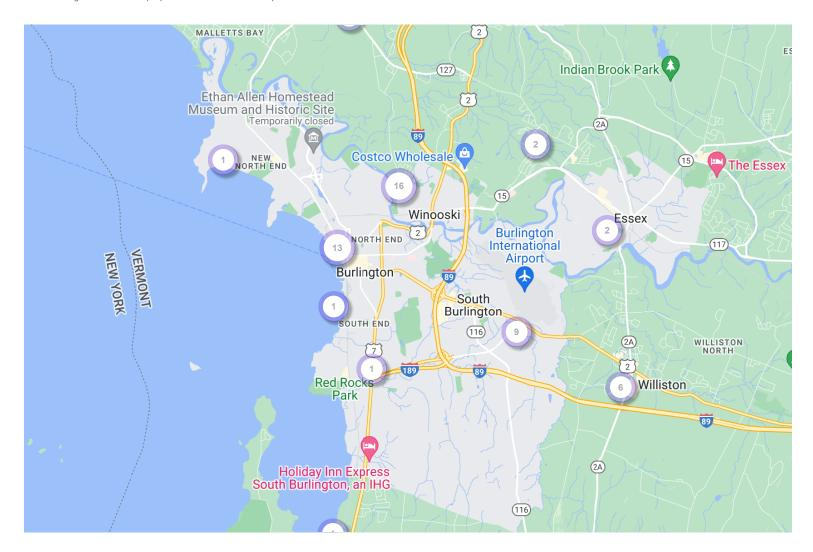
Lease Insights



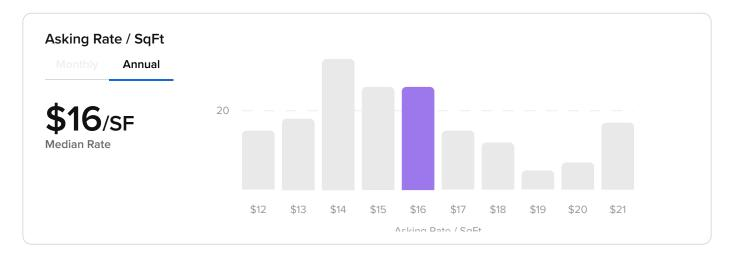


Insights Overview

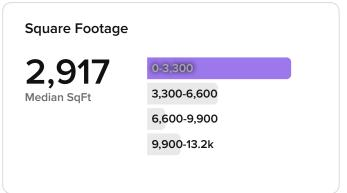
Showing results from 102 properties based on current map view



Filtered by:; Property Type-Office; Rate-\$12 to \$25 Per Year

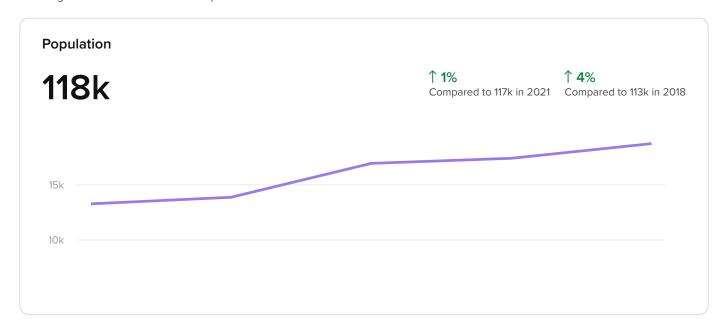






Demographic Insights

Showing results based on current map view



Median Household Income

\$79k

\$95.7k 2026 Estimate ↑ **4**% Growth Rate Median Age

36

37 2026 Estimate ↑ **3**% Growth Rate

Number of Employees

96.9k

Top 5 Employment Categories

Management

Office & Administrative Support

Sales & Related

Food Prep & Service

Production

Housing Occupancy Ratio

16:1

15:1 predicted by 2026

Occupied

Vacant

Renter to Homeowner Ratio

1:1

1:1 predicted by 2026

Renters

Homeowne