VT Pollinator Health & Pesticide Monitoring

Samantha Alger, PhD Research Assistant Professor University of Vermont Vermont Bee Lab Plant and Soil Science Department

The views expressed are my own and do not imply endorsement by the University.



vermont BEE LAB



The University of Vermont

Introductions

Samantha Alger

PhD at University of Vermont

Research Assistant Professor at UVM

Vermont Bee Lab



Outline

- Pollinator Trends
- Intro to Neonicotinoids and Bees
- Bee Lab VT Pesticide Monitoring
- Neonic Efficacy in Row Crops

Inside the Hive

\$235-577 Billion (global)





Inside the Hive



VT's Honey Bee Industry

~17,000 registered hives in 2023

Of which, about half are migratory

Migratory colonies are propagated in south and trucked in for summer, temporarily doubling the VT hives for a short period of time

Beekeepers split hives in spring/summer to make up for losses. High losses impact beekeeper's profits



Colony Loss: Measurement of Bee Health

28.7%*

2021 VAAFM Winter Colony Loss

*Not included: Migratory operations and operations < 20 colonies

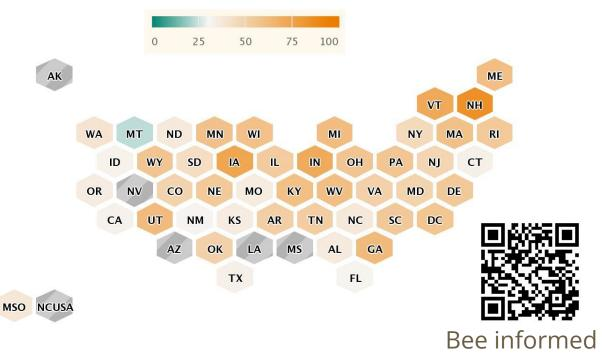
71.3%

2021 Bee Informed Partnership <u>Annual</u> Colony Loss

Since 2010, Vermont lost 15-85% colonies each year

2021/22 Weighted Average Annual All Colony Loss







State of Vermont's Wild Bees

State of Bees 2022

CURRENT KNOWLEDGE THREATS

TS CONSERVATION

NEXT STEPS

VERMONT CENTER ECOSTUDIES Uniting People and Science for Conservation





Vermont Center for Ecostudies Wild Bee Report




Over 30% of VT's native bee species ranked as critically imperiled or imperiled

55 of VT's 350 species are in urgent need of conservation action





https://conservation.stateofbees.vtatlasoflife.org/



Neonicotinoid Insecticides

Class of systemic insecticide

Used as **seed coatings** in majority of row crops (corn, soy, wheat)

Other uses include foliar sprays, soil drenches, truck injections

Turfgrass and ornamentals



Seed Treatment Insecticides in Corn and Soybeans

Neonicotinoids

- Clothianidin
- Thiamethoxam
- Imidacloprid

All are highly toxic to bees

Impacts of neonicotinoids to pollinators

Impacts with very small concentrations

Sublethal exposures make bees less able to forage, grow larvae, and fight off disease



Impacts of Neonicotinoids to Pollinators

Reduction of wild bee density, solitary bee nesting, bumble bee growth and reproduction (Rundlöf et al., 2015)

Reduction of overwintering success, colony reproduction for both honeybees and wild bees (Woodcock et al., 2017)

Decreased survival and immune response in honey bees (Tsvetkov et al., 2017)



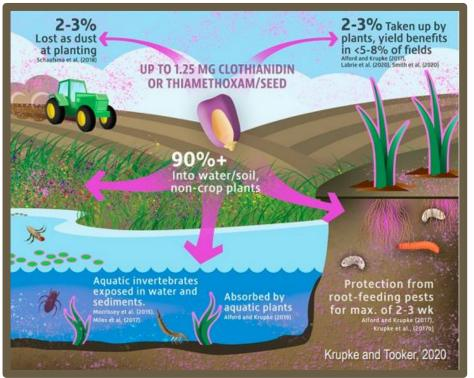
Properties of Neonicotinoids

Highly toxic to many classes of insects

Systemic, small molecules that are highly water soluble

Neonic treated seeds

- 2-3% taken up by plant
- >90% moves into soil, water, and non-crop plants
- Persistent in the environment for years





Are VT bees exposed to Neonics?





Samples processed at Cornell Chemical Ecology Core Facility

\$90/sample

Services available to beekeepers, farmers, government agencies, researchers

93-pesticide multi-residue screen

<u>Limits of detection < 1 ppb for most</u> <u>pesticides</u>



In bee collected pollen samples:

• 2021 (16 samples): 81 detections of 20 pesticides



In bee collected pollen samples:

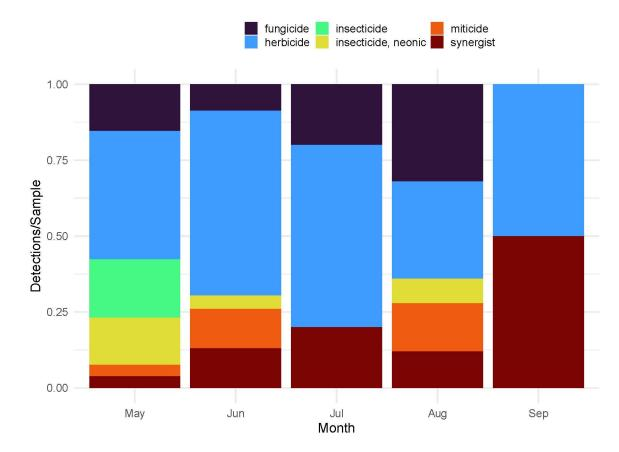
- 2021 (16 samples): 81 detections of 20 pesticides
- 2022 (18 samples): 89 detections of 23 pesticides



In bee collected pollen samples:

- 2021 (16 samples): 81 detections of 20 pesticides
- 2022 (18 samples): 89 detections of 23 pesticides
- **21% of pollen samples positive** for at least one of the 'highly toxic' neonics (clothianidin, imidacloprid, thiamethoxam). (n = 33)





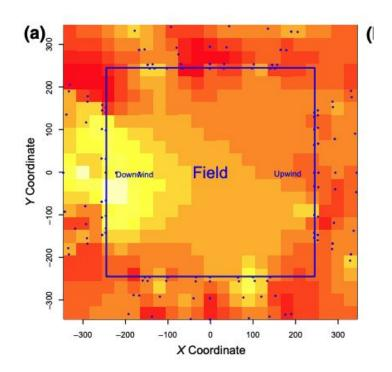
Neonicotinoid Exposure Routes

Dust during planting

Concerns about dust started in 1999

Contaminated dust first implicated as potential route to bee exposure (Greatti et al., 2003)





Krupke et al., 2017

2023:

- Focused sampling during and after planting
- 29 Apiaries with (17) and without (12) row crop
- 61 bee-collected pollen samples
- 22 flowering plant samples
- 6 soil samples



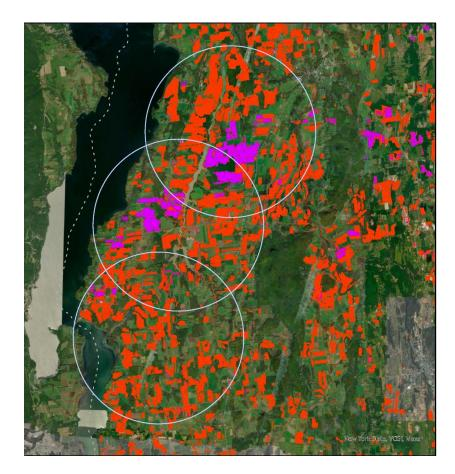
61 bee-collected pollen samples: 309 detections of 34 pesticides

Neonic Detections

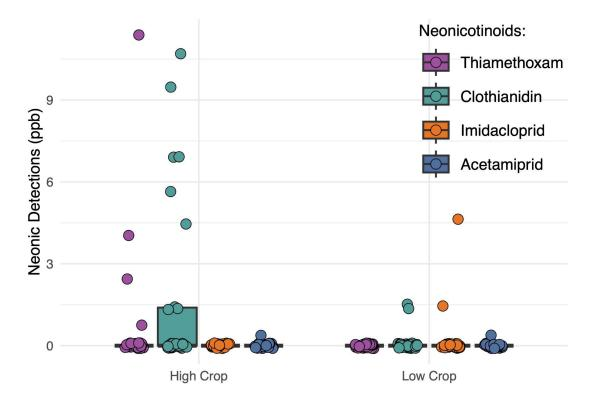
 29.5% of all bee-collected pollen samples positive (18 of 61 samples)

Neonic Detections

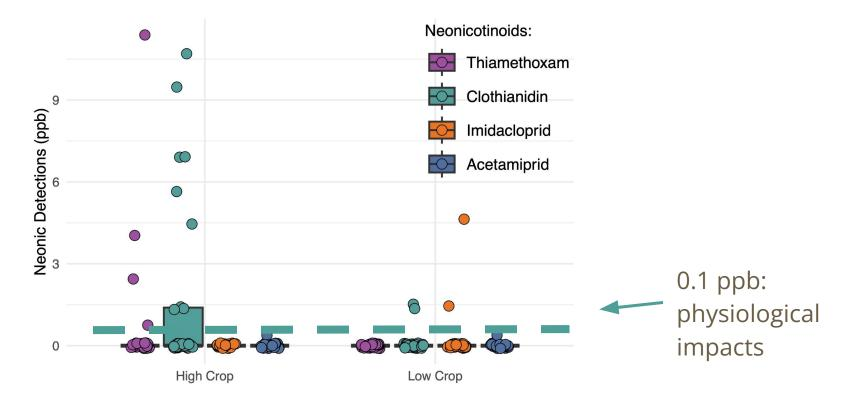
- 29.5% of all bee-collected pollen samples positive (18 of 61 samples)
- 41% bee-collected samples from row crops (16 of 39 samples)



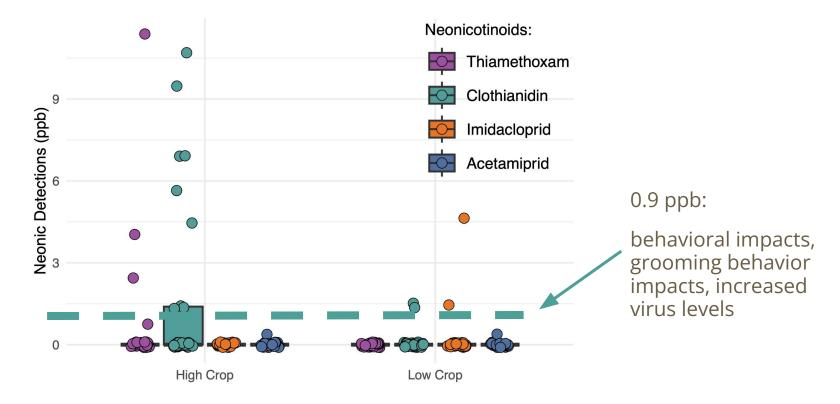
Neonic Exposure Linked to Row Crop Presence



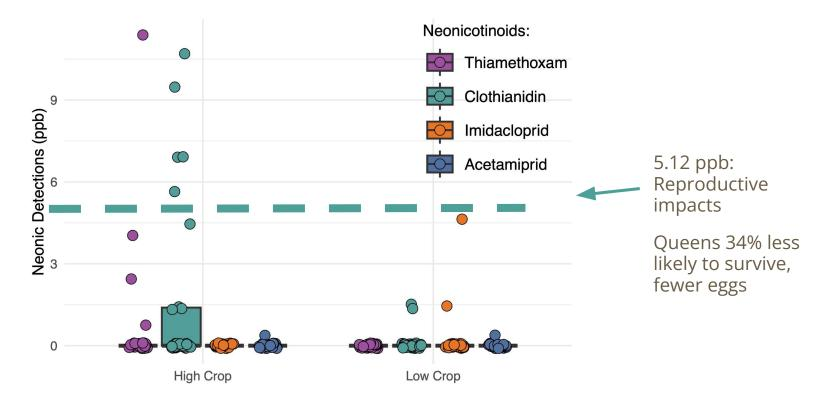
Neonic Exposure Linked to Row Crop Presence



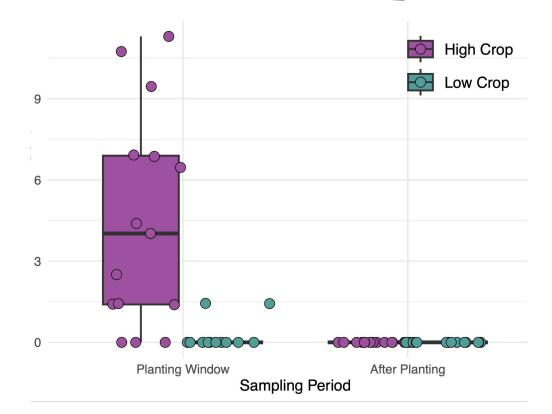
Neonic Exposure Linked to Row Crop Presence



Neonic Exposure Linked to Row Crop Presence



And During the Planting Window



Neonicotinoid Exposure Routes

Pollen and nectar of treated plants

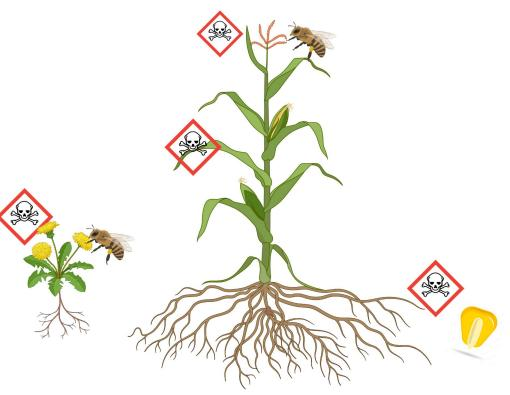
Clothianidin concentrations in corn pollen range from 1-6 ppb (Stewart et. al., 2014).

VT: Corn tassels range 1.79-7.53 ppb



Neonicotinoid Exposure Routes

Neighboring plants



Neonics on flowering plants

• 22.7% of flowering plant samples (5 of 22 samples)

/ Neonic Residues in Flowering Plants

Dandelion: 1.02 - 8.23 ppb (CLO)

Apple tree: 7.88 ppb (CLO)

Goldenrod: 1.07 ppb (CLO)

Milkweed leaf: 10.3-13.6 ppb (THIX)

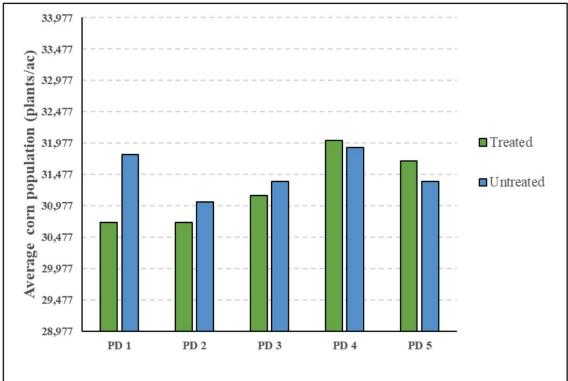






Neonics and Lack of Benefits for Crops

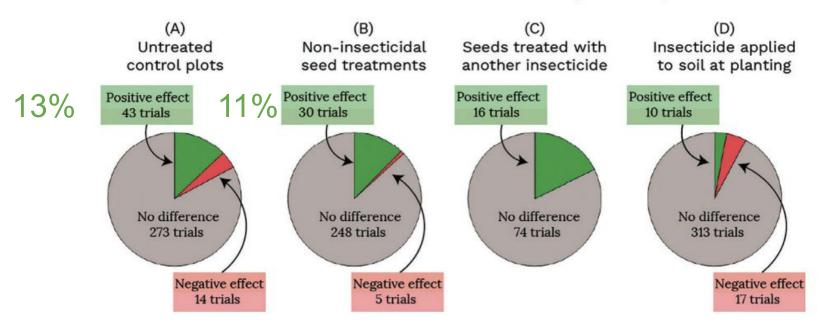
Corn seedling damage assessment for neonicotinoid treated and untreated seed, Alburgh VT, 2023.



No significant differences seen across treated and untreated seeds within planting dates

Darby, 2023 Ag innovation board presentation

Effect of neonicotinoid-treated corn seeds on yield compared to:



Change expected net income per acre:

• No difference compared to untreated seeds

McArt, 2023 Ag innovation board presentation

EPA Concluded Lack of Benefit for Soybean

"EPA concludes that these seed treatments provide little or no overall benefits to soybean production in most situations"





NY Birds and Bees Protection Bill

NY is phasing out of neonicotinoid pesticides

Restrictions on treated seed for row crops

Restrictions on non-ag uses (turfgrass and ornamentals)

DECEMBER 22, 2023 | Albany, NY

Governor Hochul Signs "Birds And Bees" Act, Nation-Leading Legislation to Protect New Yorkers and Wildlife From Harmful Pesticides

Quebec Farmer Panel Discussion

2024 Québec Farmer Panel on Transitioning Away From Neonic Treated Seeds

Attention Farmers!

Join University of Vermont Extension and the Vermont Bee Lab for a discussion with Québec farmers to learn about their experiences transitioning away from neonicotinoid ("neonic") treated seeds. In 2019, Québec limited neonic pesticide use to protect pollinators and our environment. Similar to the New York bill that was signed into law this past December, these restrictions applied to neonic coatings on corn and soybean seeds, two of the largest uses of neonics in the province.

In this panel discussion with four Québec farmers, we will learn how they navigated this transition and the challenges they faced. The panel includes the following farmers:

- Jocelyn Michon from La Présentation
- Renaud Peloquin from Sainte-Victoire-de-Sorel
- Stephane Pitre from Saint-Louis-de-Gonzague
- Francis Quintal from Saint-Ignace-de-Stanbridge







Quebec's Experiences

Decrease in treated seed use:



- 2015: 99% corn and 50% of soybeans were treated
- 2023: 0.5% of corn, none in soybeans

No impacts to crop yields

Seed companies reacted and now supply non-insecticide treated seeds

Insurance companies reacted accordingly

Some farmers moved to diamide insecticides while others abandoned insecticide treatments all together

Quebec Farmer Panel Discussion, 2024

Persistence in soil

DT50 (half-life) in soils:

Clothianidin: 148 days - 6931 days (19 years)

Imidacloprid: 100 days- 1250 days (3.5 years)

Thiamethoxam: 7-335 days

Degradation higher at soil surfaces due to UV degradation



(DeCant 2010, Goulson 2013, Baskaran et al., 1999)