# Pass Through Businesses Overview

House Ways and Means
Emily Byrne, Associate Fiscal Officer
January 31, 2023



### Business Taxes In Vermont

- Vermont like the Federal Government treats taxes on Net Income/Profit depending on how a business is structured
- Two Characterizations
  - 1. Pass- Through Businesses
    - Owners of the business pay taxes through the Personal Income Tax Code
    - Profits are divided amongst shareholders depending on shares of business
  - 2. Corporations
    - Subject to the Corporate Tax



## Who Is a Pass-Through Business

- Pass-Through Business: Profits get "passed through" to owners who pay on their own personal income taxes
  - S-Corporations: Can have one or not more than 100 share holders
    - Prohibited by law from being owned by another corporate entity
    - "S" stands for small business corporation
    - File Schedule E
  - Partnerships: two or more individuals own and operate a business.
     All partners have equal ownership rights.
    - File Schedule E
  - Sole Proprietors: Profits go to a single owner as their own income.
    - File a Schedule C



# Pass-through businesses vary significantly

- Handy man who earns income as a side-business
- HVAC and plumbing business with one owner and 2 employees
- Small accounting firm with 3 partners
- Local restaurant group with 10 equity investors
- Medium sized manufacturing firm with 100 employees with a single owner.
- A large, multi-state financial firm with \$10 billion in assets and 10 partners.



# How S-Corporation or LLC Taxes Flow Through

Owner A; 50% Owner

Owner A Claims \$50,000 in income on Personal Income Tax

S-Corporation/LLC:

- 3 owners
- \$100,000 in Profit

Owner B; 30% Owner



Owner B Claims \$30,000 in income on Personal Income Tax

Owner C; 20% Owner



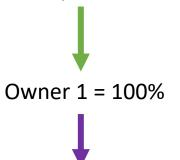
Owner C Claims \$20,000 in income on Personal Income Tax



# How Sole Proprietor Taxes Flow Through

#### **Sole Proprietor**

- 1 Owner
- \$100,000 in Profit



Owner 1 Claims \$100,000 of income on Personal Income Tax



## What is NOT a Pass- Through Business

- U.S. resident C-Corporations
  - C-Corporations: Larger businesses, profits accrue to the corporation, 100+ shareholders
- Corporate income tax is paid on the net income of a C-Corporation
  - Vermont net income is outlined in 32 V.S.A. § 5811(18)



## Pass-Through Income, Schedule 1

#### SCHEDULE 1 (Form 1040)

#### Additional Income and Adjustments to Income

Department of the Treasury
Internal Revenue Service

Go to www.irs.g

Attach to Form 1040, 1040-SR, or 1040-NR.

Go to www.irs.gov/Form1040 for instructions and the latest information.

OMB No. 1545-0074

2022

Attachment
Sequence No. 01

Name(s) shown on Form 1040, 1040-SR, or 1040-NR Your social security number **Additional Income** Part I Taxable refunds, credits, or offsets of state and local income taxes . . . . . . 2a Alimony received **b** Date of original divorce or separation agreement (see instructions): Rental real estate, royalties, partnerships, S corporations, trusts, etc. Attach Schedule E Other income: Foreign earned income exclusion from Form 2555 8d Income from Form 8853 . . . . . . . . . . . . . . . Income from Form 8889 . . . . . . . . . . . Alaska Permanent Fund dividends Activity not engaged in for profit income . . . . . . . . . . . . . . . . Income from the rental of personal property if you engaged in the rental for profit but were not in the business of renting such property . . . m Olympic and Paralympic medals and USOC prize money (see instructions)

# Pass Through Income - Part of Federal AGI

#### 1a Income 1b Attach Form(s) Tip income not reported on line 1a (see instructions) . . . 1c W-2 here. Also 1d Medicaid waiver payments not reported on Form(s) W-2 (see instructions) . . . . . . attach Forms W-2G and Taxable dependent care benefits from Form 2441, line 26 1e 1099-R if tax Pass through 1f Employer-provided adoption benefits from Form 8839, line 29 was withheld. 1g Income, on If you did not get a Form 1h Schedule 1 W-2, see Nontaxable combat pay election (see instructions) . . . . . . . . . instructions. Add lines 1a through 1h 1z Tax-exempt interest . . . b Taxable interest 2b Attach Sch. B if required. 3a 3b Qualified dividends . . . **b** Ordinary dividends . . . . . 3a IRA distributions . . . . 4a 4b 4a **b** Taxable amount . . . . 5a Pensions and annuities . . . **b** Taxable amount . . . . 5b **Federal** Standard Deduction for— Social security benefits . . . **b** Taxable amount . . . . 6b AGI: Single or If you elect to use the lump-sum election method, check here (see instructions) Married filing Vermont separately. Capital gain or (loss). Attach Schedule D if required. If not required, check here \$12,950 8 8 PI Starting Married filing Other income from Schedule 1, line 10 . . . . . . . . . . . . . . . . . . . jointly or Add lines 1z, 2b, 3b, 4b, 5b, 6b, 7, and 8. This is your total income . . . . . . . . . . . . . 9 Qualifying Point surviving spouse, 10 10 \$25,900 11 Head of



### Tax Advantage to Structuring a Business as a Pass-through

Box 1: 2018 Vermont Taxes on \$500,000 in Net Business Profits: Pass-through vs C-			
Corporation			
	C-Corporation	Sole-Proprietorship	
Marital Status (married)			
Net Income	\$500,000	\$500,000	
Taxes			
Corporate Income Tax (entity level)	\$41,800	Not Applicable	
Personal Income Tax (owner/shareholder level)	\$31,919	\$35,576	
of which: Business Income	\$0.00	\$35,576	
of which: Dividends	\$31,919	\$0.00	
Total Vermont Taxes	\$73,719	\$35,576	
Effective VT Tax Rate Net Business Income 15% 7%			

- If owner files as a C-corp, the entity pays corporate tax and the profits to the owner are taxed as dividends.
  - Opponents to corporate income taxes refer to this as "double taxation."
- If the owner files as C-corp, majority of profits are taxed at 8.5% corporate rate
- If the owner files as a passthrough, a significant amount of the profits are taxed at lower income tax brackets until the highest marginal rate of 8.75%. Leads to an effective rate of 7%, lower than the corporate 8.5%
- Generally, tax advantage exists for most passthroughs when most net income does not hit the highest marginal income tax rate, both Federally, and Vermont

# Tax Advantages: Federal Pass-Through Deduction

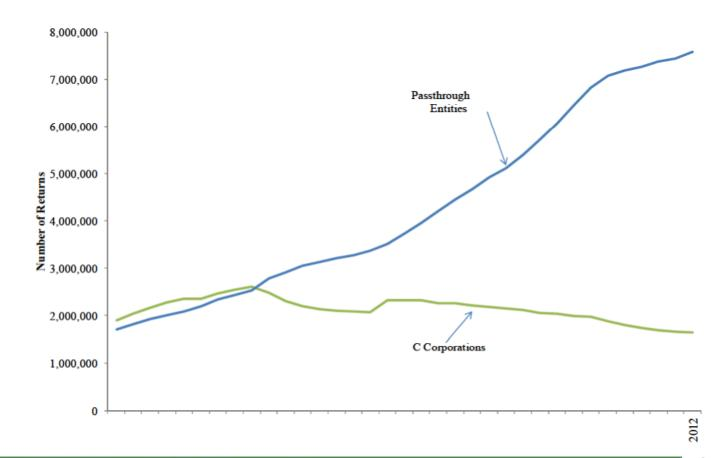
- Just like the state level, the difference between the Corporate and personal income tax rates provides Federal Tax benefits to pass-through businesses.
- Additionally, Special pass- through provision passed in Tax Cuts and Jobs Act in 2018
  - Allows most pass-through owners to deduct 20% of their pass-through income, subject to income limits
  - Estimated to be saving Vermont pass-through businesses at least \$45 million in Federal taxes each year



### Pass-Throughs vs Corporate Entities

 Pass-throughs proliferated after 1986 Tax Reform by Reagan Administration, which greatly reduced personal income tax rates

Figure 2.-Number of C Corporation Returns Compared to the Sum of S Corporation and Partnership Returns, 1978-2012



# Pass-Through Businesses are usually small, but not always

Distribution of S-Corps by Receipts, Nationwide, 2012

Firms Classified by Receipts	Number of Returns	Total Receipts (millions)	Returns	Total Receipts
\$0 or less	563,894	-\$3,420	13.41%	-0.05%
\$1 to \$2,500	96,155	102	15.70%	-0.05%
\$2,501 to \$5,000	54,793	199	17.00%	-0.05%
\$5,001 to \$10,000	80,031	576	18.90%	-0.04%
\$10,001 to \$25,000	202,996	3,431	23.73%	0.01%
\$25,001 to \$50,000	284,347	10,469	30.49%	0.18%
\$50,001 to \$100,000	415,507	30,363	40.37%	0.65%
\$100,001 to \$250,000	769,034	126,769	58.66%	2.61%
\$250,001 to \$500,000	569,970	205,296	72.21%	5.78%
\$500,001 to \$1,000,000	459,997	323,755	83.15%	10.79%
\$1,000,001 to \$10,000,000	616,617	1,710,611	97.81%	37.24%
\$10,000,001 to \$50,000,000	76,420	1,531,082	99.63%	60.92%
More than \$50,000,000	15,690	2,527,471	100.00%	100.00%
All Receipts	4,205,452	\$6,466,705		

Source: Background on Business Tax Reform, Joint Committee on Taxation, April 26, 2016.

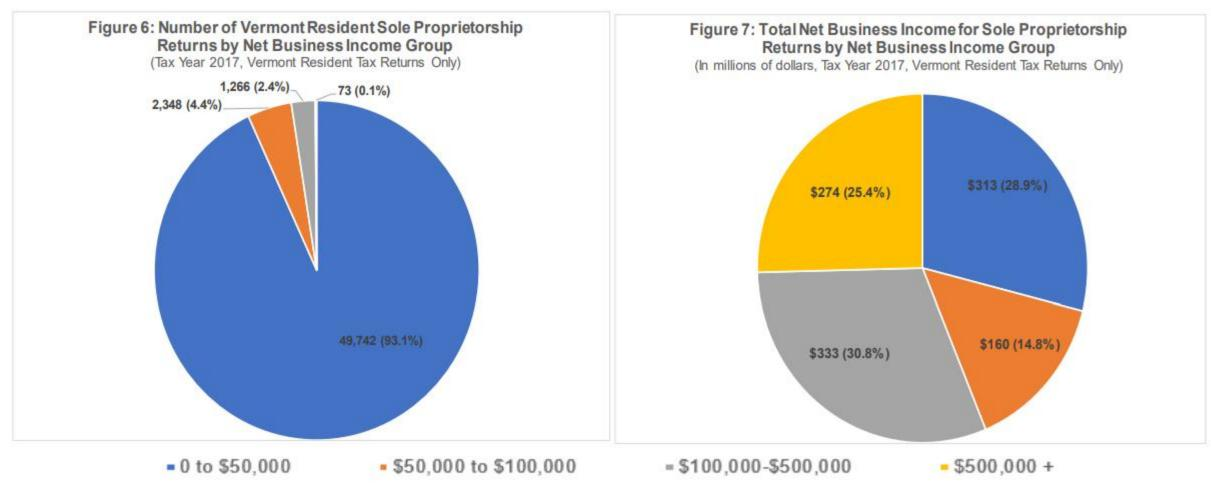
# Pass-Through Businesses are usually small, but not always

Distribution of Partnerships by Receipts, Nationwide, 2012

Firms Classified by Receipts	Number of Returns	Total Receipts (millions)	Returns	Total Receipts
\$0 or less	2,143,161	\$0	63.25%	0.00%
\$1 to \$2,500	63,031	65	65.11%	0.00%
\$2,501 to \$5,000	39,260	142	66.27%	0.00%
\$5,001 to \$10,000	56,283	415	67.93%	0.01%
\$10,001 to \$25,000	130,944	2,205	71.79%	0.06%
\$25,001 to \$50,000	100,183	3,665	74.75%	0.14%
\$50,001 to \$100,000	141,807	10,212	78.93%	0.35%
\$100,001 to \$250,000	210,177	34,305	85.13%	1.07%
\$250,001 to \$500,000	140,004	50,915	89.27%	2.14%
\$500,001 to \$1,000,000	126,895	90,707	93.01%	4.04%
\$1,000,001 to \$10,000,000	198,992	584,107	98.88%	16.31%
\$10,000,001 to \$50,000,000	28,789	597,322	99.73%	28.84%
More than \$50,000,000	9,036	3,389,677	100.00%	100.00%
All Receipts	3,388,561	\$4,763,737		

Source: Background on Business Tax Reform, Joint Committee on Taxation, April 26, 2016.

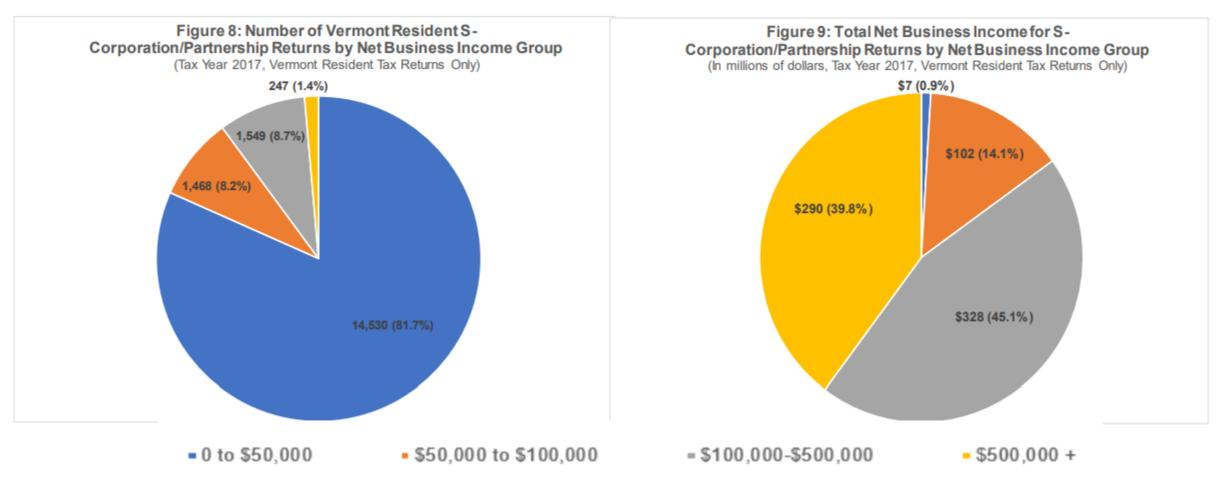
### Pass-through Income is Highly Concentrated Sole Proprietorships



- In 2017, 93% of returns with sole-prop income reported net income of less than \$50,000.
  - 73 returns had net income above \$500,000 but reported more than a quarter of total net income

# Pass-through Income is Highly Concentrated

S-Corps/Partnerships



- In 2017, 82% of returns with S-corp income reported net income of less than \$50,000.
  - 247 returns had net income above \$500,000 but reported almost 40% of total net income.

# Who reports pass-through income?

VT Federal Sole Prop Returns, 2020				
	Number of Returns	Share of VT	Total Amount of	
	with Sole Prop	Returns with Sole	Income Reported	
AGI Group	Income	Prop Income	(in thousands)	
Zero or Negative	2,150	209	<b>-\$30,203</b>	
\$0-\$10,000	5,570	129	6 \$13,307	
\$10,000 to \$25,000	9,200	179	% \$66,566	
\$25,000 to \$50,000	11,470	139	% \$123,681	
\$50,000 to \$75,000	8,540	179	%	
\$75,000 to \$100,000	6,450	209	% \$102,486	
\$100,000 to \$200,000	10,840	239	%    \$238,406	
\$200,000 to \$500,000	3,610	289	%	
\$500,000 to \$1m	540	309	<b>\$52,228</b>	
\$1m or more	210	289	% \$30,595	
Total	58,580	179	<b>\$898,235</b>	

VT Federal S-Corp and Partnership Returns, 2020				
	Share of VT Returns with			
	Number of Returns with S-S-Corp/Partnership		Total Amount of Income	
AGI Group	Corp/Partnership Income Income		Reported (in thousands)	
Zero or Negative	1,080	10%	\$2,640	
\$0-\$10,000	580	1%	\$9,750	
\$10,000 to \$25,000	1,280	2%	\$18,240	
\$25,000 to \$50,000	2,350	3%	\$33,170	
\$50,000 to \$75,000	2,400	5%	\$26,070	
\$75,000 to \$100,000	2,280	7%	\$18,300	
\$100,000 to \$200,000	5,570	12%	\$32,430	
\$200,000 to \$500,000	3,870	30%	\$8,860	
\$500,000 to \$1m	900	51%	\$1,180	
\$1m or more	520	69%	\$470	
Total	20,830	6%	\$151,110	

Source: IRS Historical Table 2, Data for

Vermont, 2020



### Questions?

- For more information:
  - JFO Issue Brief from 2019:

https://ljfo.vermont.gov/assets/Subjects/Issue-Briefs-Relating-to-RevenueTax/3c396ed2ed/Pass-Through-Brief-Final.pdf

