# ITEP's Who Pays? Report Follow-up

Stephanie Yu

Public Assets Institute

January 25, 2024

steph@publicassets.org

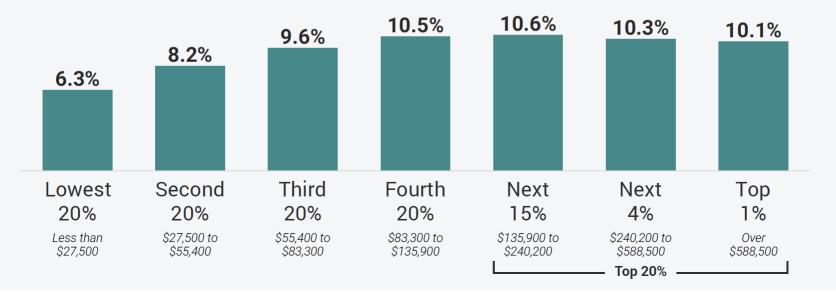




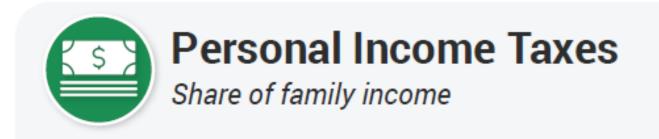


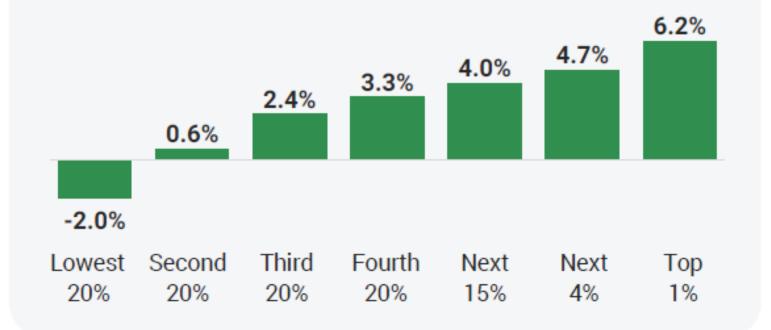
### State and local tax shares of family income

**Total Taxes** Share of family income





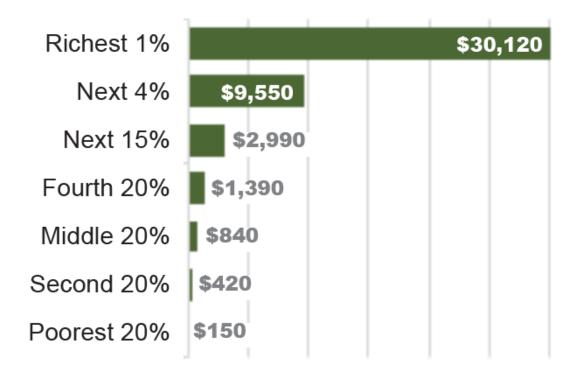






## **Richest Vermonters benefit most from federal tax breaks**

Estimated average federal tax reductions per filer by income category, 2018



Data source: Institute on Taxation and Economic Policy ©2019 Public Assets Institute



#### Minimum wage leaves families in poverty, and far from meeting basic needs



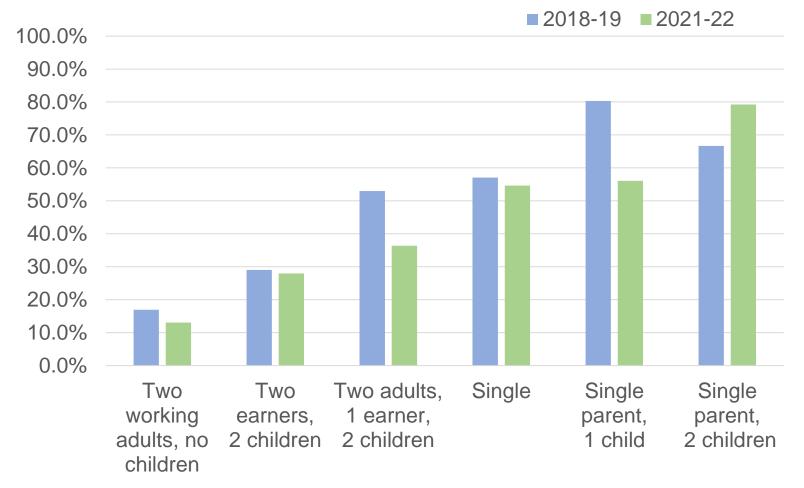
Note: This graphic uses the most recent data available from 2022 and 2024. Minimum wage reflects the annual wages for one full-time earner.

Data sources: Vermont Department of Labor, Joint Fiscal Office ©2024 Public Assets Institute



#### Many Vermont families can't meet their basic needs,

**especially single parents** Share of families with incomes below the basic needs threshold, by family type, 2018-19 and 2021-22



Data sources: Joint Fiscal Office; IPUMS-USA, University of Minnesota, <u>www.ipums.org</u>, 2018-2022 1year samples

