# INDIVIDUAL ASSISTANCE SNAPSHOT

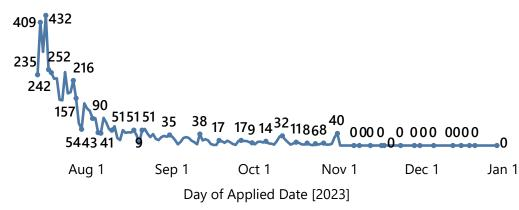
DR 4720 VT | January 2, 2024 DATA AS OF 6AM ET



DISASTER SUMMARY

REGISTRATIONS		<b>REGISTRATION METHOD</b>		VALID REGISTRATIONS BY COUNTY MAP		
Total Registrations	6,338	Null	6			
Valid Registrations	6,147		•	385		
Owners	4,955	Call Center	2,590	347		
Renters	1,125			2,343		
Own or Rent Not Specified	67	DSAT	808	422		
65+ in Household	2,094			382 1,043 Hampshire		
Under 18 in Household	1,522	Internet	1,949			
Access and Functional Needs in Household	1,149		005	334		
Avg Household Size	2.20 Mobile	985	© 2024 Mapbox © OpenStreetMap			

#### VALID REGISTRATIONS BY DAY



## ACCESS AND FUNCTIONAL NEEDS (AFN)/INCOME/AGE CROSSTAB

	AF	N	No AFN		
INCOME_LEVEL	Age 65 or	Age unde	Age 65 or	Age unde	
EXTREMELY LOW IN	132	183	210	302	
VERY LOW INCOME	111	86	227	289	
LOW INCOME	127	77	281	523	
MIDDLE INCOME	54	31	119	344	
HIGHER INCOME	84	106	382	1,281	
NO INCOME REPOR	60	98	277	954	



#### 1/2/2024 FOR OFFICIAL USE ONLY

#### INSPECTIONS AND RESIDENCE TYPE

County	Inspections Assigned	Inspections Returned	% Inspections Returned
Caledonia	288	285	99%
Chittenden	310	308	99%
Lamoille	415	414	100%
Orange	377	376	100%
Orleans	348	348	100%
Rutland	341	339	99%
Washington	2,115	2,109	100%
Windham	265	264	100%
Windsor	850	847	100%

Owner/R	Residence Type	Caledonia	Chittenden	Lamoille	Orange	Orleans	Rutland Wa	ashington	Windham	Windsor
0	Apartment						1		1	
	Condo	1	6	1			1	75	1	22
	House/Duplex	238	287	235	332	307	270	1,462	265	802
	Mobile Home	27	13	39	30	23	19	123	16	62
	Other	26	13	31	17	13	22	95	18	46
	Townhouse			2		2	3	6		2
	Travel Trailer	2	1	1	3	5		19	2	9
R	Apartment	11	30	125	16	11	29	318	10	34
	Assisted Living Facili				2			3		
	College Dorm				1					
	Condo	1	1	1		1		5	1	1
	Correctional Facility							1		
	House/Duplex	20	28	29	17	14	36	122	22	37
	Mobile Home	3	1	11	2	6	2	11	1	6
	Other	9	9	25	1	3	6	76	1	11
	Townhouse			3				7	1	
	Travel Trailer	1			1			7		1



FEMA VERIFIED DAMAGE BY RESIDENCE TYPE

Residence Type	Habitability Repairs Required
House/Duplex	2,786
Apartment	283
Mobile Home	235
Travel Trailer	28
Condo	27
Townhouse	11
Other	10
Assisted Living Facility	2
Grand Total	3382

Residence Type	Major Damage or Destroyed
House/Duplex	257
Apartment	65
Mobile Home	42
Townhouse	4
Travel Trailer	3
Condo	1
Assisted Living Facility	1
Other	1
Grand Total	374

INDIVIDUALS & HOUSEHOLDS PROGRAM (IHP) REFERRALS AND AWARDS

#### INDIVIDUALS & HOUSEHOLDS PROGRAM (IHP) REFERRALS BY COUNTY

	Caledonia	Chittenden	Lamoille	Orange	Orleans	Rutland	Washington	Windham	Windsor	Grand Total
Referred to Individuals & Households Program (IHP)	274	293	381	339	308	311	1,882	243	758	4,789

#### INDIVIDUALS & HOUSEHOLDS PROGRAM (IHP) AWARDS BY COUNTY

County	Individuals and Households Program Registrations Approved	Individuals and Households Program \$ Approved	Housing Assistance Registrations Approved	Housing Assistance \$ Approved	Other Needs Assistance Registrations Approved	Other Needs Assistance \$ Approved
Caledonia (County)	188	\$1,088,147	155	\$1,014,871	94	\$73,276
Chittenden (County)	191	\$804,081	155	\$777,864	60	\$26,217
Lamoille (County)	302	\$2,719,416	272	\$2,406,109	193	\$313,307
Orange (County)	268	\$1,878,616	229	\$1,773,118	109	\$105,498
Orleans (County)	239	\$1,339,110	202	\$1,287,953	87	\$51,157
Rutland (County)	208	\$1,630,227	177	\$1,531,485	99	\$98,742
Washington (County)	1,439	\$9,466,172	1,261	\$8,619,421	720	\$846,751
Windham (County)	191	\$1,691,294	180	\$1,648,962	57	\$42,332
Windsor (County)	558	\$4,141,266	513	\$3,982,737	192	\$158,529
Grand Total	3,584	\$24,758,329	3,144	\$23,042,521	1,611	\$1,715,808



#### HOUSING ASSISTANCE (HA) AWARD TYPE BY COUNTY

APPLICANTS CAN RECEIVE MULTIPLE TYPES OF HA ASSISTANCE

	Caledonia (County)	Chittenden (County)	Lamoille (County)	Orange (County)	Orleans (County)	Rutland (County)	Washingto n (County)	Windham (County)	Windsor (County)	Grand Total
Repair/Replacement Housing Eligible	144	148	163	204	193	147	989	166	474	2,628
Repair/Replacement Housing \$	\$884,227	\$684,933	\$1,902,726	\$1,542,462	\$1,141,973	\$1,280,269	\$7,031,865	\$1,329,661	\$3,399,535	\$19,197,652
Rental Assistance Eligible	67	25	206	108	71	108	639	132	239	1,595
Rental Assistance \$	\$130,644	\$92,581	\$496,796	\$230,656	\$145,980	\$250,169	\$1,554,072	\$318,668	\$570,453	\$3,790,019
Lodging Expenses Reimbursement Eligible	0	2	7	0	0	2	16	1	9	37
Lodging Expenses Reimbursement \$	\$0	\$350	\$6,587	\$0	\$0	\$1,047	\$33,483	\$633	\$12,749	\$54,850

#### OTHER NEEDS ASSISTANCE (ONA) AWARD TYPE BY COUNTY

APPLICANTS CAN RECEIVE MULTIPLE TYPES OF ONA ASSISTANCE

	Caledonia (County)	Chittenden (County)	Lamoille (County)	Orange (County)	Orleans (County)	Rutland \ (County)	Washington (County)	Windham (County)	Windsor (County)	Grand Total
Personal Property \$	\$28,892	\$2,973	\$184,367	\$54,495	\$19,924	\$50,625	\$385,889	\$13,026	\$40,376	\$780,567
Critical Needs \$	\$31,500	\$9,800	\$109,900	\$32,900	\$18,900	\$34,300	\$316,400	\$22,400	\$79,100	\$655,200
Miscellaneous \$	\$5,022	\$4,435	\$5,808	\$8,003	\$2,811	\$7,781	\$52,420	\$4,206	\$14,023	\$104,509
Clean & Sanitize \$	\$7,500	\$7,800	\$5,100	\$9,000	\$9,300	\$5,400	\$28,800	\$2,700	\$7,800	\$83,400
Transportation \$	\$0	\$0	\$6,540	\$0	\$0	\$0	\$49,395	\$0	\$5,350	\$61,285
Moving & Storage \$	\$362	\$1,209	\$1,592	\$1,100	\$223	\$636	\$13,484	\$0	\$3,950	\$22,554
Child Care \$	\$0	\$0	\$0	\$0	\$0	\$0	\$0	\$0	\$0	\$0
Dental \$	\$0	\$0	\$0	\$0	\$0	\$0	\$0	\$0	\$0	\$0
Funeral \$	\$0	\$0	\$0	\$0	\$0	\$0	\$0	\$0	\$2,930	\$2,930
Medical \$	\$0	\$0	\$0	\$0	\$0	\$0	\$362	\$0	\$5,000	\$5,362



HA RENTAL ASSISTANCE SUMMARY

#### HOUSING ASSISTANCE (HA) RENTAL ASSISTANCE BY COUNTY

	Initial Rental Assist	ance		Ree	certifica	tion Applica	itions Ge	nerated by	FEMA	
County	Households Approved	Award Total	County	July	August	September	October	November	December	Total
Caledonia	67	\$130,644	Caledonia	0	25	13	11	2	0	51
Chittenden	25	\$83,072	Chittenden	0	6	1	0	2	0	9
Lamoille	206	\$448,312	Lamoille	2	79	18	7	8	0	114
Orange	108	\$230,656	Orange	0	40	21	5	5	0	71
Orleans	71	\$145,980	Orleans	0	10	16	27	7	3	63
Rutland	108	\$244,813	Rutland	0	58	13	2	1	2	76
Washington	640	\$1,472,998	Washington	2	230	74	45	16	10	377
Windham	132	\$295,286	Windham	0	47	17	6	0	1	71
Windsor	239	\$542,964	Windsor	1	104	33	13	4	2	157
<b>Grand Total</b>	1,596	\$3,594,725	Total	5	599	206	116	45	18	989

#### CONTINUED TEMPORARY HOUSING ASSISTANCE BY COUNTY

Continueu Rental Assistance Applications Received											
County	Applied	Pending	Ineligible	Eligible	<b>Total Award</b>						
Caledonia	0										
Orange	1		1								
Orleans	2	1	1								
Chittenden	2		1	1	\$9,509.00						
Lamoille	11	1	4	6	\$45,366.50						
Rutland	2			2	\$5,356.00						
Washington	34	1	20	13	\$64,910.21						
Windham	4		1	3	\$20,547.00						
Windsor	8		2	6	\$27,489.00						
Total	64	3	30	31	\$173,177.71						

#### **Continued Rental Assistance Applications Received**

#### **Continued Rental Assistance Recipients – Current Status**

County	Eligible	Pending	Ineligible	Still Eligible
Chittenden	1			1
Lamoille	7	1		6
Rutland	2			2
Washington	13			13
Windham	3			3
Windsor	6			6
Total	32	2	0	31

#### 1/2/2024 FOR OFFICIAL USE ONLY

#### CURRENT PENDING, INELIGIBILITY, OR NOT REFERRED REASONS DESIGNATED COUNTIES ONLY

	Caledonia (County)	Chittenden (County)	Lamoille (County)	Orange (County)	Orleans (County)	Rutland (County)	Washingto n (County)	Windham (County)	Windsor (County)	Grand Total
Applicant in queue for inspections or casework (Pending FEMA Action)	4	2	4	1	1	1	7	1	3	24
Applicant has insurance (Pending Applicant Action)	5	7	4	6	4	6	23	3	14	72
Applicant needs to submit documentation (Pending Applicant Action)	11	8	5	3	4	7	32	3	20	93
Applicant damages were insufficient or not caused by disaster (Not Currently Eligible)	28	28	20	22	21	26	185	12	62	404
Applicant did not respond to FEMA outreach or voluntarily withdrew (Not Currently Eligible)	34	57	45	38	39	63	178	31	97	582
Duplicate application (Not Currently Eligible)	1	0	1	1	0	0	5	0	0	8
Applicant is not currently eligible for various reasons, such as non-compliance with flood insurance requirement from previous event (Not Currently Eligible)	3	0	0	0	0	0	13	2	4	22
Applicant registered for losses not covered by FEMA (Not Referred to IHP)	73	91	126	83	77	71	461	91	285	1,358
Application did not meet declaration criteria (Not Referred to IHP)	4	5	2	1	3	10	10	7	7	49







FEMA IHP FIELD OUTREACH SUMMARY

Category	Total Cases	Pending	Reviewed	Total Complete	% Complete	Complete, Contacted	Complete, No Contact
Total Cases	6,268	617	5,672	5,651	90.16%	3,083	2,568
Access and Functional Need (AFN) Reported at Registration	1,098	10	1,091	1,088	99.09%	712	376
Current Location Reported as Emergent, Unhoused	386	5	382	381	98.70%	202	179
IHP Ineligible, Not Willing to Relocate (INR)	1,810	31	1,795	1,779	98.29%	1,036	743
Service Call Line Items to Review for Payment at Actual	610	34	593	576	94.43%	317	259
Current Damage Unknown	171	0	171	171	100.00%	48	122
Failed Identity, Occupancy, or Home Ownership Verification (IIDV, INONV, IOWNV)	452	0	452	452	100.00%	184	268
IHP Application Withdrawn (WVO) or Ineligible, No Contact by Inspector (INCI)	802	10	798	792	98.75%	265	527
MH, TT Damaged/Destroyed with Insurance Reported	54	4	50	50	92.59%	15	35
Damaged Dwelling Reported Inaccessible by FEMA Inspectors	5	0	5	5	100.00%	1	4
Other Ineligibiliy Status	95	85	11	10	10.53%	7	3
Invalid Regsistrations (Undeclared County for Individual Assistance, Outside of Incident Period)	164	151	13	13	7.93%	2	11
	Speci	al Projects					
Received Letter to Gauge Need for Continued Temporary Housing Assistance (CTHA)	1,504	0	1,504	1,504	100.00%	861	643
HVAC Repair or HVAC Replace Line Item Recorded During Inspection with No HVAC Payment Received	288	5	287	283	98.26%	173	110
Potential Eligibility for US Department of Agriculture (USDA) Single Family Housing Repair Loans & Grants Program	745	0	745	745	100.00%		
Small Business Administration (SBA) Disaster Home Loan Status of HAPP (Initially Referred to SBA, Home Loan Application Issued)	1,178	2	1,176	1,176	99.83%		
Non-Referred (Reported No Damage, Losses)	1,421	1,018	403	403	28.36%		
Insufficient Damage from Inspection Results (No Verified Safety, Sanitary, Functionality Damage)	644	303	341	341	52.95%		
Insured Losses	632	104	528	528	83.54%		

#### FEMA IHP FIELD OUTREACH SUMMARY

**AFN (Access and Functional Needs):** Applicants who, at registration, indicate a disability or condition affecting their ability to fully participate in their recovery. FEMA staff will contact applicant to verify if an unmet, disaster-related need exists.

**Emergent, Unhoused:** Applicants may inform FEMA during the application process that they have been displaced from their home. FEMA staff will contact the applicant to find out if they remain displaced or if they have returned to their residence. Examples include if an applicant is staying in their vehicle, at a mass shelter, they are homeless, etc.

**INR (Ineligible No Relocation):** Inspectors ask during the inspection if the applicant is willing to relocate while repairs are finished on the home. If the applicant answers no, they are not eligible for a determination on certain Housing Assistance (HA) programs such as Rental Assistance where relocation is necessary. Callout verifies applicant understands the question and updates the applicant's file if there is a change in answer.

**Unknown Damage:** Applicant registered stating they did not know if their home sustained damage. Contact applicant for updates, to initiate an inspection if appropriate or advise if insurance information is needed.

**IDV, OCC, OWN (Identity, Occupancy, Ownership Verification):** Applicants who are unable to be verified for any of these three areas during registration or inspection are contacted to verify information and request documents as needed. An applicant cannot receive a full IHP determination without resolving these statuses.

WVO (Withdrew Voluntarily): Applicants may choose to withdraw their FEMA application for various reasons. Callouts help ensure that applicants who submitted valid applications did not withdraw unintentionally and are made aware of what assistance FEMA may be able to provide.

**MH, TT (Mobile Home, Travel Trailer):** Mobile Home Insurance policies are presumed to cover flood and provide coverage for Additional Living Expenses which is often not the case. Further, the insured app is still processed for any uninsured items, such as personal property, which can be confusing.

Service Call Line Items: Items such as furnaces, wells and septic tanks are sometimes uninsured or under-insured. FEMA can award lump sums for these items. So callouts are made to ensure full coverage.

Inaccessible: FEMA inspection could not be completed due to home being inaccessible. Call to find out if the home is now accessible to schedule and conduct an inspection.

**USDA (US Department of Agriculture):** The applicant may be eligible for the USDA's Single Family Housing Repair Loans & Grants program. Callout intended to maximize funding opportunities to assist Vermont survivors with home repairs.

**HAPP (Initially referred to SBA, home loan application issued):** In collaboration with SBA, this callout identifies applicants that were referred to the SBA for a low interest loan. The purpose of the call out is to inform the applicant that they were referred to SBA, encourage them to complete the application and explain the process if they complete or don't complete the loan application.

Pending: Cases awaiting completion via phone outreach with two or less attempts to contact the applicant.

**Reviewed:** Case identified by one of the callout categories for review has been reviewed and contact has been attempted as necessary for assistance and the review has been documented in the applicant's file.

**Total Complete:** Cases flagged for review where the applicant has been contacted; three or more unsuccessful attempts to contact the applicant have been conducted; or else all issues and ineligibilities have been addressed or resolved by prior contact with a DRC, the FEMA Helpline, or by the applicant's successful appeal.

Complete, Contacted: Cases where successful contact has been made to address all issues and ineligibilities.

Complete, No Contact: Cases where three or more attempts have been made or no contact was necessary due to issue resolution prior to case review.

#### INELIGIBLE TO ELIGIBLE SUMMARY

			TOP 9 INITIAL HA INELIGIBI HAVE SINCE RECEIVE	TOP 6 INITIAL ONA INELIGIB HAVE SINCE RECEIVE			THAT			
			INCI - Ineligible - No Contact for Inspection			91	IID- Ineligible - Insufficient Damage			167
		INSFI - Ineligible - Has Flood Insurance			76			107		
			INR- Ineligible - No Relocation			55	IINS - Ineligible due to insurance	ige	82	
	INS - Insured				102	INSS - Ineligible - No substantia		80		
DAY	S FROM INELI	GIBLE TO	IID- Ineligible - Insufficient Damage			23	submitted			
ELIGIBLE			IOWNV - Ownership Not Verified			9	INS - Insured			39
	AVERAGE	MAX	INR,INSFI - Ineligible No Relocation, Has Flood Insurance			22	INCI - Ineligible - No Contact for Inspection			15
HA	14	85					······································			
ONA	10	85	INR,IOWNV - Ineligible No Relo Ownership Not Verified	cation,		11	IIDV - Ineligible - Failed Identity Verification			
INITIALLY INELIGIBLE		IGIBLE	HA INELIGIBLE TO ELIGIBLE				ONA INELIGIBLE TO	ELIGIB	LE	
	REGISTRATIONS THAT MADE CONTACT WITH FEMA ELIGIBLE		EHR - Eligible - Home Repairs	312	\$1,406,704		ECNA - Eligible Critical Needs Assistance	378	\$39	1,982
153	153 \$1,978,476.37		ER - Eligible - Rental Assistance	581 \$4,320,		),254	EMISC - Eligible Miscellaneous Items	356	\$14	9,299
			EHRZ - Eligible - Home Repairs, Flood Insurance	106 \$1,674		4,268	EPP - Eligible - PP, No Flood Insurance Required		\$15	6,028
			Required	Eligible - Other 14 \$82,6		572	EPPZ - Eligible - PP, Flood Insurance Required 47		\$87	7,961
						512	Eligible - Other	ble - Other 13 S		3,141
		Total	1013	\$7,483	8,899	Total	841	\$83	3,412	

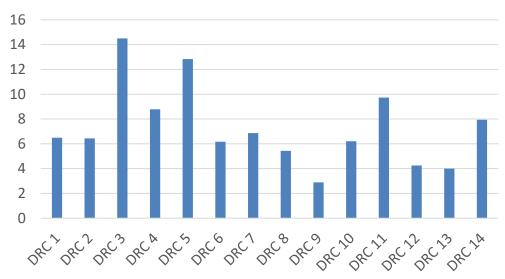
### Data as of: 12/18/2023

FOR OFFICIAL USE ONLY

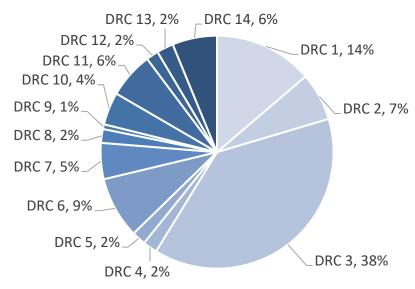
Data as of: 11/9/2023 FOR OFFICIAL USE ONLY

#### DISASTER RECOVERY CENTER (DRC) PROGRAM SUMMARY

Site	Location	County	Town	Opened	Closed	<b>Total Visits</b>
DRC 1	Waterbury Armory	Washington	Waterbury	7/22/2023	10/14/2023	545
DRC 2	ASA Bloomer Building	Rutland	Rutland	7/22/2023	9/1/2023	264
DRC 3	Barre Auditorium	Washington	Barre	7/27/2023	11/9/2023	1522
DRC 4	Flood Brook School	Windham	Londonderry	7/28/2023	8/6/2023	79
DRC 5	Twinfield Union School	Washington	Plainfield	7/31/2023	8/6/2023	77
DRC 6	Barton Memorial Building	Orleans	Barton	8/3/2023	9/27/2023	339
DRC 7	Springfield Health Center	Windsor	Springfield	8/4/2023	9/2/2023	199
DRC 8	Jamaica Fire Department	Windham	Jamaica	8/9/2023	8/23/2023	76
DRC 9	Danville School	Caledonia	Danville	8/10/2023	8/19/2023	26
DRC 10	Northern Vermont University	Lamoille	Johnson	8/10/2023	9/8/2023	180
DRC 11	Vermont College of Fine Arts	Washington	Montpelier	8/11/2023	9/6/2023	253
DRC 12	Cabot Town Hall	Washington	Cabot	8/22/2023	9/7/2023	68
DRC 13	Wardsboro Town Hall	Windham	Wardsboro	8/26/2023	9/18/2023	5
DRC 14	Ludlow Community Center	Windsor	Ludlow	9/20/2023	10/21/2023	246
					Total	3966



#### DRC Visits per Day Open

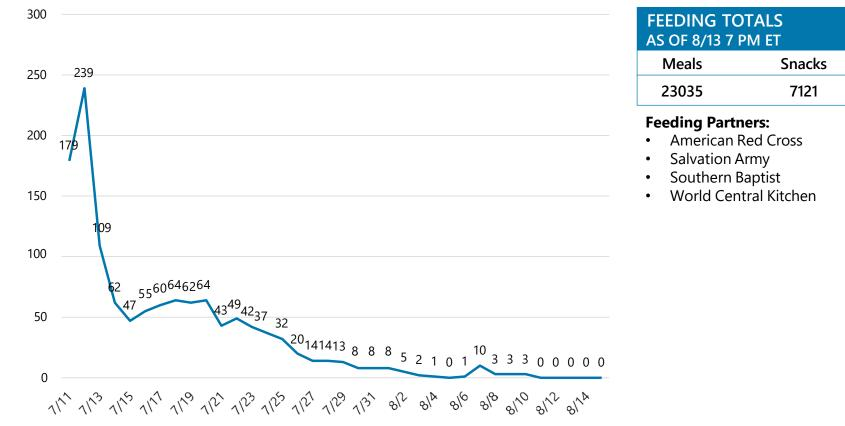


#### Proportion of Total DRC Visits

**Meal Equivalent** 

1027

MASS CARE PROGRAM SUMMARY



#### TOTAL SHELTER POPULATION