MileageSmart, Used Vehicle Incentive Program

PRESENTATION FOR HOUSE TRANSPORTATION COMMITTEE, FEBRUARY 8, 2023

PATRICK Ó. MURPHY, SUSTAINABILITY + INNOVATIONS PROJECT MANAGER, VT AGENCY OF TRANSPORTATION



HOUSE/SENATE TRANSPORTATION COMMITTEE PRESENTATION - JANUARY 2023

Climate Action Plan

Initial plan finalized in December 2021

EV Adoption Goals:

- **27,000** PEVs by **2025** (17% of sales)
- **126,000** PEVs by **2030** (68% of sales)
- Reduce GHG emissions below 2005 GHG emissions in Vermont by no less than 26% below 2005 GHG emission levels by January 1, 2025;
- by no less than 40% below 1990 GHG emission levels by January 1, 2030;
- and no less than 80% below 1990 GHG emission levels by January 1, 2050.



Vermont Climate Council DECEMBER 2021



https://climatechange.vermont.gov/

CAP – Pathway 1 – Light Duty Electrification

1) Technology Forcing ZEV Regulation (100% by 2035)

2) EV Purchase Incentives

- a) New & used EVs and electric bicycles, designed for equity
- b) Expand to fleets
- c) Continue MileageSmart and Replace Your Ride
- d) Vehicle Efficiency Purchase and Use Tax Adjustment
- **3)** EV Charging Investment
 - a) Continue support for DCFC and Level 2
 - b) Public, workplace and multifamily priorities
 - c) Direct the PUC to consider EV charging rates
- 4) Transportation Climate Initiative (TCI)
- 5) EV and VMT reduction Outreach and Education

Electrify **27,000** vehicles by 2025

126,000 by 2030



mileagesmart ••••

Program Summary

- For Vermonters at or below 80% of State Area Median Income
- For used vehicles rated by EPA at **40 MPG or higher** (includes PEVs, conventional hybrids, some ICEVs)
 - Incentives up to 25% of vehicle cost, capped at \$5,000

~\$2.967 million in incentive funds remaining (Out of \$5,200,000 total since 2020)

\$3 million authorized for SFY2023 in Act 184

 Up to 15% of total incentives issued is allowed for program administration



Income Guidelines Comparison

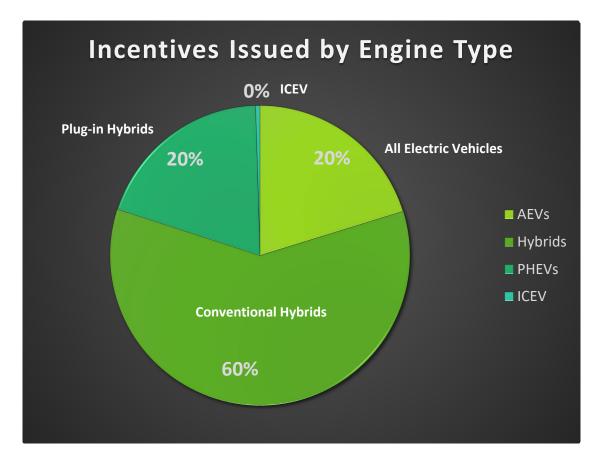
MileageSmart

Incentive Program for New PEVs

Number of				Adjusted Gross Income (AGI) Limits for Enhanced	State Incentive Amount	
Persons in Household	Annual	Monthly			Plug-in Hybrid Electric	All- Electric
1	\$51,968.00	\$4,330.67	Tax Filing Status	and Standard Incentives	Vehicle	Vehicle
2	\$59,392.00	\$4,949.33	Individual filing as single or head of	\$50,000 or less	\$3,000	\$4,000
3	\$66,816.00	\$5,568.00	household	\$50,001 up to \$100,000	\$1,500	\$2,500
4	\$74,240.00	\$6,186.67	Married filing jointly	\$75,000 or less	\$3,000	\$4,000
	. ,	<i>\$0,100.07</i>		\$75,001 up to \$125,000	\$1,500	\$2,500
5	\$80,179.20	,,,,,,,,,,,,,,,,,,,,,,,,,,,,,,,,,,,,,	Married filing	\$50,000 or less	\$3,000	\$4,000
6	\$86,118.40	\$7,176.53	separately	\$50,001 up to \$100,000	\$1,500	\$2,500
7	\$92,057.60	\$7,671.47	Individual filing as	\$75,000 or less	\$3,000	\$4,000
8	\$97 <i>,</i> 996.80	\$8,166.40	qualifying widower	\$75,001 up to \$125,000	\$1,500	\$2,500



mileagesmart ••••



Average Incentive:	\$4,255.54
Average Vehicle Price:	\$20 <i>,</i> 887.36
Average incentive share:	20.4%
Delivery costs per incentive:	\$877.29

20

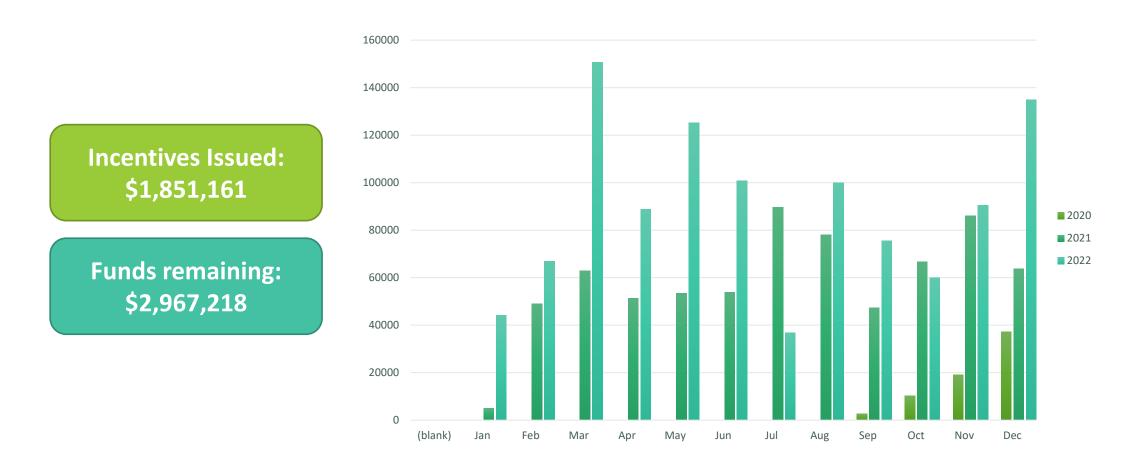
Top Models

1.	Toyota Prius	152
----	--------------	-----

- 2. Nissan Leaf60
- 3. Toyota RAV439
- 4. Ford Fusion 21
- 5. Hyundai loniq
- 6. Chevy Bolt 16
- 7. Kia Niro 15
- 8. Honda Clarity 12



Historical Monthly Incentive Funds Issued





VERMONT ELECTRIC VEHICLE & INFRASTRUCTURE PROGRAMS

Additional Incentives

State Incentives

• Replace Your Ride Program

Inflation Reduction Act

- Federal Used Clean Vehicle Tax Credit (Vehicles \$25k or less)
- Federal Alternative Fuel Refueling Property (EV charging) tax credit

\$3,000 (\$5,000 proposed)

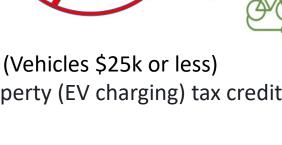
up to 30% capped at \$4,000 up to 30% capped at \$1,000

Local

• Local utilities

up to \$1,500 vehicle rebate





Contact

Patrick Ó. Murphy

Sustainability & Innovations Project Manager Policy, Planning & Intermodal Development Division Vermont Agency of Transportation

802.595.6738 Patrick.Murphy@vermont.gov

