Assessing our Housing Needs

Population and Housing Trends

Quantify Regional Housing Needs

NORTHWEST REGION

HOUSING NEEDS ASSESSMENT

Identify Gaps and Inequities

How to Reduce Unmet Needs, Improve Equity



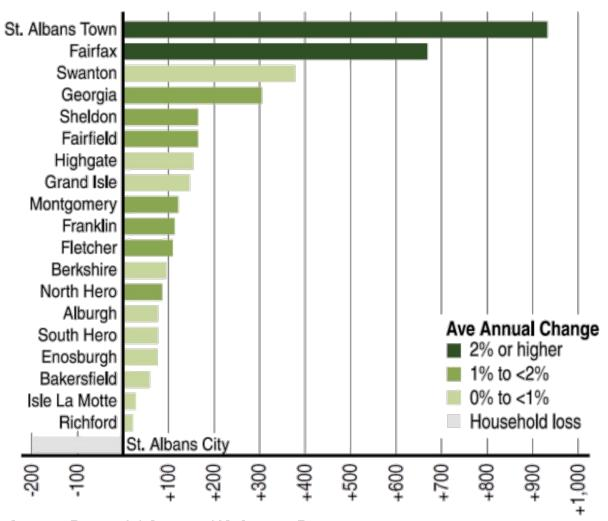
- Completed by PlaceSense for the Northwest Regional Planning Commission
- Most data based on 2020 Census, implications of pandemic not fully quantified



Household Growth

- Population and households growing at slower rates
- Household growth higher than population due to smaller households (18% vs 9% from 2000-2020)
- Household growth is not distributed evenly in region
- 45% of new households in St. Albans Town and Fairfax



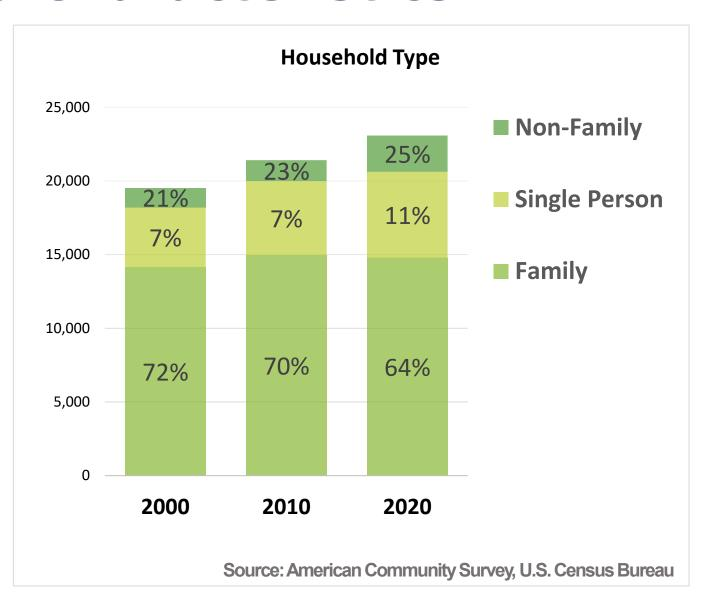


Source: Decennial Census, US Census Bureau

^{*}St. Albans City glitch in census count

Household Characteristics

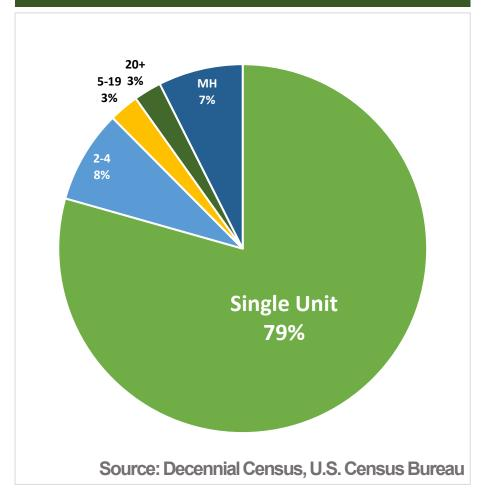
- Median Age rising (40.5 in FC and 48.7 in GIC).
- Household size continues to decline (2.47 in FC and 2.30 in GIC).
- Rise in proportion of nonfamily households and single person households.



Housing Stock

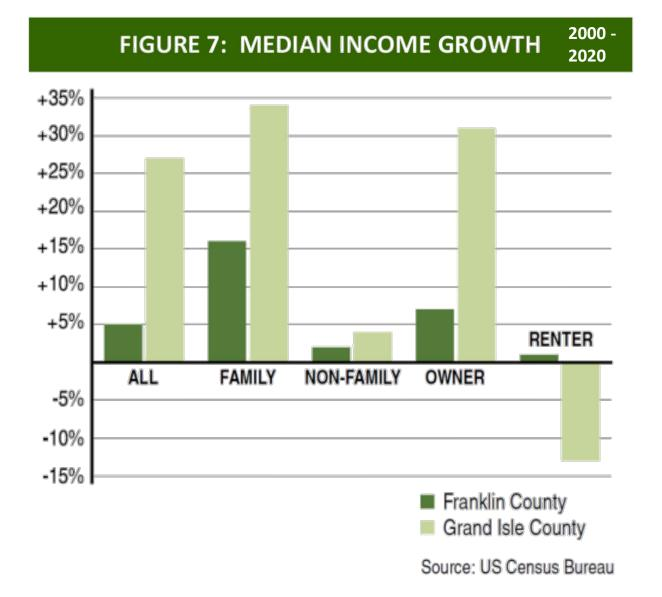
- Homogeneous stock –
 79% single unit
- Low quantities of "missing middle" and multi-unit housing
- Data shows a loss in 2-4 unit dwellings and mobile homes

Housing Stock by Units in Structure



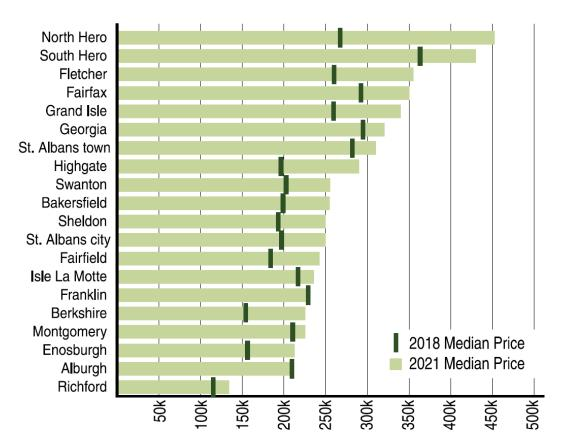
Household Income

- Renter and non-family households did not experience equal income growth
- Median incomes for homeowners was ~twice that of renting households

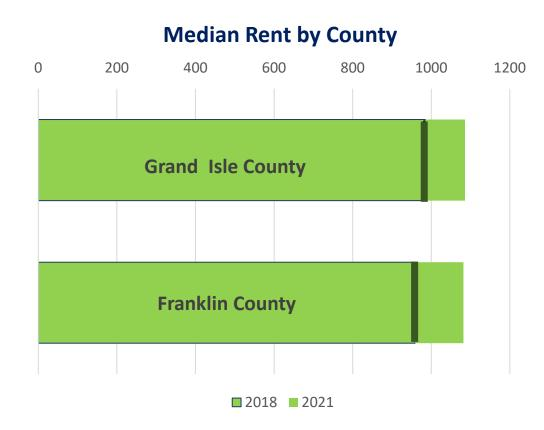


Cost of Housing

Median Sale Prices by Town



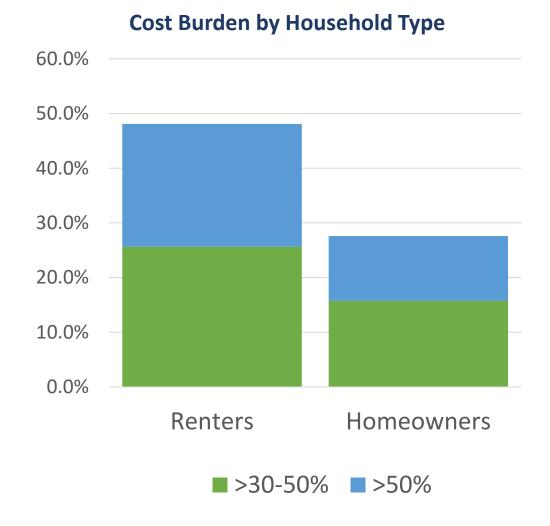
Source: VT Department of Taxes



Source: American Community Survey, U.S. Census Bureau

Affordability

- Housing is considered affordable when a household uses no more than 30% of their income to pay for it.
- Almost 1 in 3 households spending more than 30% of income on housing.
- A home remains unaffordable for 48% of **renters** in the region.



Source: American Community Survey, U.S. Census Bureau


Cost Burden Greater for Vulnerable and Marginalized Populations



7,600 Households Have Unmet Housing Needs

TABLE 1: UNMET HOUSING NEEDS	
Unhoused	80 new units
Underhoused	3,350 new or improved units
Cost Burdened	6,620 low-income households
Total (accounting for overlap)	7,600 households
Source: 2022 Northwest Region Housing Needs Assessment	

Regional Projects Currently Working on Meeting Housing Needs



Bylaw Modernization:
Understanding and Reducing
Regulatory Barriers to Housing
Choice and Affordability.



Housing for All – Working Communities Challenge.

Recommendations to Meet Needs

Focus efforts on those experiencing disproportional impacts:

- Severely cost-burdened households
- Households currently living in substandard housing
- BIPOC households
- Seniors facing difficulties with aging in place
- Young adults seeking to move into or form a household within the region

Develop new affordable housing units, especially "missing middle"

- Reduce permitting barriers for housing in smart growth areas
- Set goals by region and town to ensure accountability and distribution
- Improve access to data and track of new units







