### Agency of Education Fiscal Year 2025 Budget Recommendation Presentation

**February 28, 2024** 



### **Agenda**

- Agency Overview and Secretary's Message
- Budget Overview and Key Drivers
- B.500 Finance and Administration
- B.501 Education Services
- Education Fund Presentation



### **Purpose Statement**

The Agency of Education implements state and federal laws, policies, and regulations so that all Vermont learners have equitable access to high-quality learning opportunities. The Agency accomplishes this mission through the provision of **leadership**, **support**, and **oversight** of Vermont's public education system.

### **Agency Overview**

### There are six divisions at the AOE:

- 1. Education Quality
- 2. Federal and Educational Support Programs
- 3. Student Pathways
- 4. Student Support Services
- 5. Finance and Administration
- 6. Data Management and Analysis



## **About the Agency**



### **Organization Chart**

**Heather Bouchey**Secretary of Education (interim)

**Legal** Emily Simmons Secretary's Office Maureen Gaidys **Operations**Jill BriggsCampbell

**Communications**Ted Fisher

**Anne Bordonaro** 

Deputy Secretary (interim)

**Education Quality**Josh Souliere

Federal and Ed.
Support Programs
Anne Bordonaro

**Student Pathways**Jess DeCarolis

Student Support
Services
Meg Porcella

William Bates
Chief Financial Officer

Finance and Administration Sean Cousino

Data Management and Analysis Jennifer Hicks





### Secretary's Message

### Secretary's Message

- Education spending growth:
  - End of pandemic funding
  - Inflation and increased costs
  - Healthcare
  - Growing student needs
- Student Mental Health and wellbeing



### **Key Policy Initiatives**

- CTE Finance Reforms
- Literacy
- Remote Learning
- Education Spending and Cost Control



## **Budget Summary**



# Recommended Budget Key Drivers

- Governor Recommended FY 2025 budget is \$2.697 billion across all AOE Appropriations. This represents an increase of \$143.2 million or 5.6% over FY 2024
  - \$215.6 million increase Statewide Education Spending, for a total appropriation of \$1.919 billion (Gov.'s Recommend)
  - (\$138.3 million) decrease in federal funds, due primarily to expiration of pandemic funding
  - \$2 million increase to Personal Service and Operations

# Recommended Budget Key Drivers (2)

- AOE personnel and operations recommended budget: \$55.7 million, with an increase of \$2 million or 3.8%.
- Increase drivers:
  - 15% increase in healthcare costs
  - New FMLI and Childcare taxes
  - Administrative cost increases:
    - Office space
    - Insurance
    - Shared and back-office services (VISION, ADS IT, Human Resources)



# **Agency Budget Request Notables**

### **New Requests:**

- Addition of 1 FTE (Education Programs Coordinator) for AOE's Career Technical Education unit.
  - Related to ongoing CTE reform policy conversations with General Assembly
- \$70,000 for a contract for Civil Rights data collection

### **Budget Changes:**

 AOE moved Local Food Grant request from B.500 (in FY 24) to B.501 to include with other Child Nutrition Program appropriations



### **Total Appropriation Categories**

Grand Total	FY 2024		Change
<b>Expenditure Categories</b>	Appropriation	FY 2025 Recommend	FY24 to FY25
Personal Services	\$48,673,445	\$50,588,269	\$1,914,824
Operating Expenses	\$5,493,942	\$5,651,649	\$157,707
Grants	\$2,499,645,365	\$2,640,786,759	\$141,141,394
Total All Categories	\$2,553,812,752	\$2,697,026,677	\$ 143,213,925

### FY 2025 Agency Overview

- Operations of the Agency are primarily supported by 2 appropriations at a cost of \$55.7 million for Personal Services and Operating Expenses
- B.500 Finance and Administration
  - Secretary's Office, Communications and Legal
  - 2 Divisions: Finance and Data Management and Analysis
  - 76 Positions or 43% of total agency staff
- B.501 Education Services
  - 4 Divisions: Education Quality, Federal Education and Support Programs, Student Pathways, and Student Support Services
  - 100 Positions or 57% of total agency staff



### **General Fund Appropriation:**

Grand Total Expenditure Categories	FY 2024 Appropriation	FY 2025 Recommend	Change FY24 to FY25
Personal Services	\$8,756,228	\$9,444,730	\$688,502
Operating Expenses	\$1,402,339	\$1,433,152	\$30,813
Finance and Administration Grants	\$500,000	\$0	\$(500,000)
Education Services Grants	\$2,121,066	\$2,622,866	\$501,800
Adult Education & Literacy Grants	\$3,496,850	\$3,496,850	0
Flexible Pathways Grants	\$921,500	\$921,500	0
Grants Total	\$6,539,416	\$7,041,216	\$501,800
Total General Fund	\$17,197,983	\$17,919,098	\$721,115

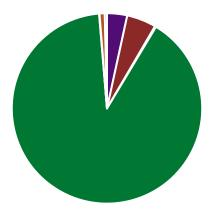


### Federal, Special and Interdepartmental Funds Appropriation:

Grand Total Expenditure Categories	FY 2024 Appropriation	FY 2025 Recommend	Change FY24 to FY25
Personal Services	\$37,558,119	\$38,277,850	\$719,731
Operating Expenses	\$2,693,442	\$2,820,076	\$126,634
Finance and Administration Grant	\$14,770,700	\$14,770,700	\$0
Education Services Grant	\$457,504,631	\$319,249,631	\$(138,255,000)
Adult Education & Literacy Grant	\$916,050	\$916,050	\$0
Afterschool	\$0	\$4,000,000	\$4,000,000
Grants Total	\$473,191,381	\$338,936,381	\$(134,255,000)
Total Fed, Spec, Interdept. Funds	\$513,442,942	\$380,034,307	\$(133,408,635)

The Agency is predominantly federally funded:





- General Fund
- Federal Funds

- Special Funds
- Global Commitment
- Tobacco Fund
- Education Fund

# **Key Cost Drivers – Finance** and Administration

- Total FY 2025 Budget Request \$41.2 million
  - \$3,875,884 increase or 10.4% above FY 2024
- Key Drivers:
  - \$4,278,472 increase in personal services
  - \$97,412 increase in operating expenses
  - (\$500,000) decrease in grants due to Local Foods moving to B.501
- \$3,875,884 Total from Ups & Downs



# **Key Cost Drivers – Education Services**

- Total FY 2025 Budget Request \$351.57 million.
  - (\$140,562,863) decrease or 28.56% below FY 2024
- Key Drivers:
  - (\$2,863,648) decrease in personal services
  - \$60,295 increase in operating expenses
  - (\$139,000,000) decrease in federal spending authority (ESSER II and ARP ESSER)
  - (\$2,575,000) decrease in federal spending authority (GEER I and GEER II)
- (\$140,562,863)— Total from Ups & Downs





### **B.500 – Finance and Administration**



# **B.500 Finance and Administration**

- Two Divisions under the Chief Financial Officer
  - Finance
  - Data Management and Analysis
- Secretary's Office and three staff-level units:
  - Legal
  - Communications
  - Operations
- Finance and Administration divisions and teams support the work of the Agency overall, as well as Vermont School Systems

## **B.500 Finance and Administration Appropriation**

Grand Total Expenditure Categories	FY 2024 Appropriation	FY 2025 Recommend	Change FY24 to FY25
Personal Services	\$17,683,192	\$21,961,664	\$4,278,472
Operating Expenses	\$4,387,522	\$4,484,934	\$97,412
Grants	\$15,270,700	\$14,770,700	\$(500,000)
Total All Categories	\$37,341,414	\$41,217,298	\$3,875,884

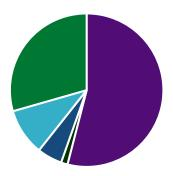
Source of Funds	FY 2024 Appropriation	FY 2025 Recommend	Change FY24 to FY25
General Fund (A)	\$7,415,742	\$7,192,085	\$(223,657)
Education Fund (B)	\$3,486,447	\$3,486,988	\$541
Federal Funds (C)	\$9,220,942	\$13,154,385	\$3,933,443
Special Funds (D)	\$16,835,926	\$16,878,543	\$42,617
Interdept. Transfer (E)	\$382,357	\$505,297	\$122,940
Total All Sources	\$37,341,414	\$41,217,298	\$3,875,884



# **B.500 Finance and Administration Positions**

- 76 Positions
  - 54% General Fund
  - 29% Federal Fund
  - 9.9% Medicaid Funds

B. 500 Finance and Administration FY 2025
Position Funding



■ General Fund ■ Licensing Funds ■ Inter Dept. Transfer ■ Medicaid ■ Federal Funds

<b>Positions by</b>	General.				Federal	
Fund	Fund	Licensing	Interdept.	Medicaid	Funds	Total
Total	41	1	4	8	22	76
% of Total	54.02%	1.38%	5.26%	9.9%	29.43%	100.00%

AOE Budget Book: Page 29



# Finance and Administration Finance Division

- Central Business Office
- School Finance
- Regulatory Compliance
- School Finance Data
- Uniform Chart of Accounts

# Finance and Administration Data Management and Analysis Division

- Data collection and stewardship
- Data systems administration
- Analysis and reporting (state and federal)
- Statewide Assessment administration and data analysis



### Finance and Administration Secretary's Office, Legal and Communications

#### Secretary's Office

- Leadership of the Agency
- Whole Agency Projects
- Support for Boards, Commissions and Working Groups (including State Board)

#### · Legal Team

- Litigation, contract review, legislative support, administrative rule drafting, and public records
- Educator license investigations and sanctions
- Administrative appeals, hearings and dispute oversight for special education

#### Communications

- Public Information
- Legislative Affairs
- Digital Communications and Publishing
- Accessibility and Language Access





### **B.501 – Education Services**



### **B.501 Education Services**

- 4 Divisions Under Deputy Secretary
  - Education Quality
  - Federal Education and Support Programs
  - Student Pathways
  - Student Support Services
- FY 2025 budget of \$351.6 million
  - \$28 million in personal services
  - Majority grants (\$322,345,763)
- Changes for FY25 (\$140.6 million decrease):
  - Decrease to personal services
  - Increase in operating expenses
  - Significant change in federal grants Federal Spending Authority due expiration of federal pandemic funding



## **B.501 Education Services Appropriation**

#### **Appropriation All Categories:**

Department Grand Total  Expenditure Categories	FY 2024 Appropriation	FY 2025 Recommend	Change FY24 to FY25
Personal Services	\$30,951,348	\$28,087,700	\$(2,863,648)
Operating Expenses	\$1,074,617	\$1,134,912	\$60,295
Grants	\$460,105,273	\$322,345,763	\$(137,759,510)
Total All Categories	\$492,131,238	\$351,568,375	\$(140,562,863)

#### **Source of Funds:**

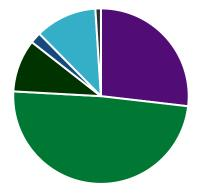
Funding Sources	FY 2024 Appropriation	FY 2025 Recommend	Change FY24 to FY25
General Fund (A)	\$5,293,183	\$6,237,955	\$944,772
Federal Funds (B)	\$483,168,107	\$340,584,414	\$(142,583,693)
Tobacco Litigation Fund (C)	\$750,388	\$750,388	\$0
Special Funds (D)	\$2,919,560	\$3,033,144	\$113,584
Inter Dept. Transfer (E)	\$0	\$962,474	\$962,474
Total All Sources	\$492,131,238	\$351,568,375	\$(140,562,863)



## **B.501 Education Services Positions**

- 100 FTE
  - 48% Federal Funds
  - 26% General Fund
  - 11% Medicaid
  - 10% Licensing Fees

### B. 501 Education Services FY2025 Position Funding



■ General Fund	<ul><li>Federal</li></ul>	<ul><li>Licensing</li></ul>	Interdept.	<ul><li>Medicaid</li></ul>	■ Tobacco
----------------	---------------------------	-----------------------------	------------	----------------------------	-----------

Positions by	General	Federal					Afterscho	
Fund	Fund	Funds	Licensing	Tobacco	Medicaid	Interdept	ol	Total
Total	26	48	10	1	11	2	2	100
% of Total	26%	48%	10%	1%	11%	2%	2%	100%



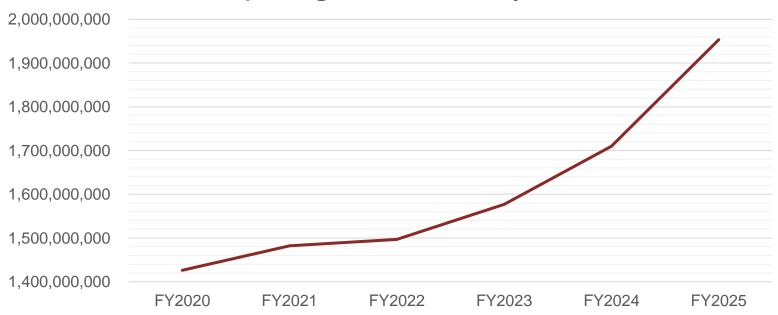


### **Statewide Education Spending**



## Education Spending: FY 2020 to FY 2025

### Ed Spending FY20 - Preliminary FY25



This graph represents only ed spending, not the entire ed fund. Data based on warned budget collection in late January 2024.



## Education Spending: FY 2020 to FY 2025

		Average Daily	Ed.			
	Education	Membership	Spending	% Change	% Change	% Change
Year	Spending	(ADM)	Per Pupil	ADM	ES/Pupil	ES
			\$			
FY 2020	\$1,426,223,756	86,773	16,237	-0.8%	4.6%	4.0%
			\$			
FY 2021	\$1,481,991,518	86,429	16,975	-0.4%	4.5%	3.9%
			\$			
FY 2022	\$1,496,715,572	86,670	17,207	0.3%	1.4%	1.0%
			\$			
FY 2023	\$1,576,870,735	83,787	18,373	-3.3%	6.8%	5.4%
			\$			
FY 2024	\$1,709,697,481	83,382	20,254	-0.5%	10.2%	8.4%
FY 2025	\$1,953,423,013	82,423	[pending]	-1.2%	[pending]	14.3%

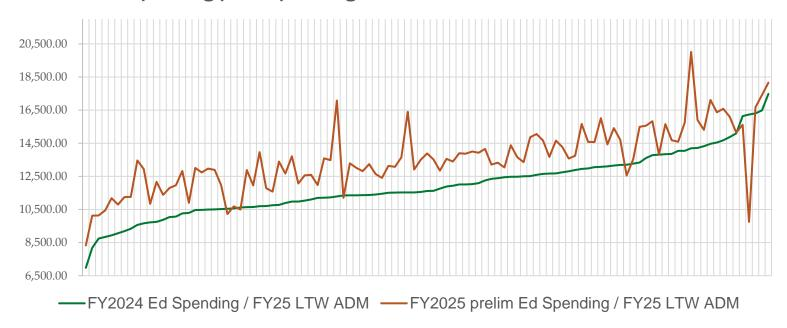
Ed. Spending (ES) per pupil: FY2020 – FY2024 this represents ed spending per equalized pupil, beginning in FY25, this will represent ed spending per long term weighted average daily membership (LTW ADM)

FY25 ed spending is based on warned budget data, because the AOE did not receive a response from all districts, it would be inaccurate to calculate ed spending per LTW ADM using a projection for ed spending and actual FY25 LTW ADM



## Change in Education Spending: Per Pupil and Long-Term ADM

Change in FY24 Education Spending and FY25 Preliminary Ed Spending per Pupil Using FY25 LTWADM as a Denominator

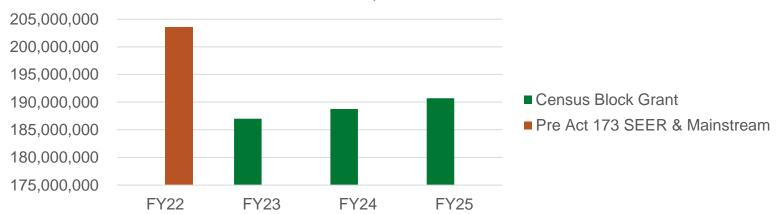


The X-axis represents districts and the data is intentionally sorted from least FY24 Ed Spending / FY25 LTW ADM to show the range for FY24 and how that compares to FY25



## **Education Spending: Special Education**



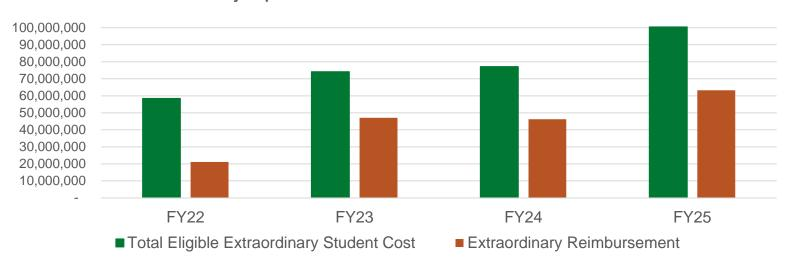


		SEER Intensive (cost-based	
Year	Census Block Grant	reimbursement)	Mainstream Block Grant
FY 2022	N/A	\$170,188,064	\$33,325,480
FY 2023	\$186,993,183	N/A	N/A
FY 2024	\$188,775,196	N/A	N/A
FY 2025	\$190,708,906	N/A	N/A



### **Education Spending: Special Education**

#### Extraordinary Expenditure Cost and Reimbursement FY22 - FY 25



Year	Student Count	Total Eligible Extraordinary Student Cost	Extraordinary Reimbursement
FY 2022	600	\$58,410,349	\$21,132,551
FY 2023	719	\$74,115,238	\$47,120,697
FY 2024	711	\$77,128,671	\$46,244,614
FY 2025**	885	\$100,443,311	\$63,204,560

<sup>\*\*</sup> FY25 is a projection of cost and extraordinary reimbursement based on budget submissions in December 2023





#### Questions



## **Education Services: Education Quality Division**

- Educator Licensing, Pre-Service Educator Quality, Education Quality Assurance
- 20 FTE, partially funded by licensing fees
- Supports Education Recovery, ESSER fund applications, school health facilities projects



### **Education Quality Division Teams**

- Educator Licensing:
  - Licensing for Vermont Educators
  - Teaching Endorsements and Background Investigation
  - Support Standards Board for Professional Educators (VSBE), Licensing Rules
- Pre-Service Educator Quality
  - Approval of Educator Preparation Programs
  - Professional Standards
- Education Quality Assurance
  - Education Quality Reviews
  - Field Reviews
  - ESSER and Education Recovery Funding Applications



### **Education Quality Division Grants**

- Teacher of the Year
- Licensing
- ESSER I
- ESSER II
- ARP ESSER (ESSER III)
- Title I School Improvement

# **Education Services: Federal Education and Support Programs (FESP) Division**

- Consolidated Federal Programs, Child Nutrition, Student and Educator Support
- 25 FTE, primarily federally funded
- Responsible for administration of federal grants to schools, technical assistance, and support for state-level activities
- Administers state school meals programs and related nutrition programs
- Provides support for students in need of multi-agency services, administers a range of specialized programs

#### Federal Education and Support Programs (FESP) Division Teams

- Consolidated Federal Programs administers:
  - Federal Title grant programs
  - Assists Supervisory Unions (LEAs) with applications, compliance and effective administration
  - Programs to support:
    - Closing the achievement gap
    - Economically disadvantaged students
    - Homeless, migrant, neglected or delinquent students
    - New American and English Learner students
    - Students in state (DCF custody)
  - Supports State activities related to various federal education programs



#### Federal Education and Support Programs (FESP) Division Teams (cont.)

- Child Nutrition
  - Administer national school lunch and breakfast programs
  - Other state nutrition programs (including after school and summer)
  - State universal meals program
  - State local foods incentive program
- Student and Educator Support
  - Interagency coordination
  - Drivers Education
  - Home Study
  - Tobacco / Substance Use prevention



#### Federal Education and Support Programs (FESP) Division Grants

- Division administers 26 grant programs (see budget book for full list)
- Federal Title Grant Programs for:
  - English Leaners
  - Student Support and Academic Enrichment
  - Migrant Students
- Child Nutrition Grants for meals and food program support
- Substance Abuse, Mental Health and Tobacco settlement grants
- Homeless children and youth (ARPA)
- Rural, Low Income Schools



## **Education Services: Student Pathways Division**

- Flexible Pathways, Personalized Learning, Career Technical Education, Afterschool and Summer Programs, Adult Education and Literacy
- 24 FTE (23 permanent, 1 limited service), approximately half funded by federal funds
- Supports state Education Quality Standards and Flexible Pathways initiative, as well as career pathways, personalized learning, and dual enrollment and early college programs
- Responsible for Community Schools, Expanded Learning Opportunities, and Literacy



### **Student Pathways Division Teams**

- Adult Education and Literacy
- Personalized Learning
- Proficiency Based Learning
- Afterschool and Summer Programs
- Career Technical Education

### **Student Pathways Division Grants**

- 12 Grants, both federal and state funding
- Federal Career Technical Education (Perkins), Afterschool and Summer Programs, and Governor's Emergency Education Relief (GEER).
- State Adult CTE grants, and Governor's Institutes

### **Education Services: Student Support Services Division**

- Special Education, Early Education (Prekindergarten), and Multi-Tiered Systems of Support
- 29 FTEs
- Support federal special education requirements and provide supports to Supervisory unions for students who need additional support
- Administer state universal PreK program



### **Student Support Services Division Teams**

- Special Education Team:
  - Supports local SU special education programs
  - Special Education monitoring and reporting
  - Parent and community support
- Early Education Team
  - Administers Vermont Universal PreK program
  - Early Education Monitoring
  - Early Education Multi-tiered systems of support
- Vermont Multi-Tiered Systems of Support (VTmtss)
  - Administers VTmtss framework
  - Technical assistance and supports to schools
  - Supports implementation of Act 173 special education reform



### **Student Support Services Division Grants**

- Special Olympics
- IDEA-B Subgrants (special education)
- IDEA B Prek and Early Childhood Special Education
- ARP IDEA and ARP IDEA Prek grants

