

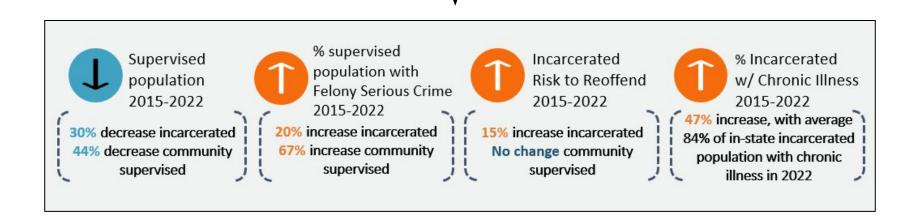
# Department of Corrections

January 19, 2023

# **DOC Population Change**

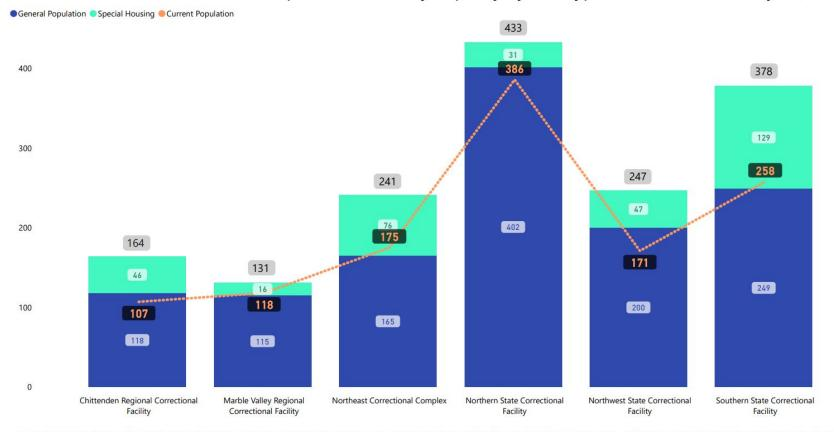


Vermont's incarcerated & community supervision **populations have changed** in recent years, resulting in population with greater levels of need & higher risk to reoffend.



#### VT DOC: Current Incarcerated Population & Facility Capacity by Bed Type and Location January 13, 2023





Note: Chittenden Regional Correctional Facility is the only female facility. Special Housing examples: infirmary, booking, medical unit, segregation, COVID isolation. This includes beds used for short-term placements prior to arraignment or while awaiting placement in the general population, and are not long-term housing units. Isolation bed designations may be adapted to meet facility needs.

## **Crime Types & Booking Status**



#### Crime Type by Booking Status | N=1354

Crime Type	Detained	Hold	Sentenced	Total
01:Fel./Serious	284		535	819
02:Fel./Person	26	1	82	109
03:Fel./Property	43		119	162
04:Fel./Drug	21	1	30	52
05:Fel./MotorV	8		27	35
06:Fel./Other	12		16	28
07:Misd./Person	23		33	56
08:Misd./Property	2		1	3
09:Misd./Drug	1		1	2
10:Misd./MotorV	3	1	7	11
11:Misd./Other	5			5
Uncategorized		72		72
Total	428	75	851	1354

#### Crime Type Examples:

01:Fel./Serious: Aggravated Assault, Aggravated Sexual Assault,

Murder

02:Fel./Person: Assault and Robbery, Lewd and Lascivious 03:Fel./Property: Burglary Occupied, Grand Larceny, Arson 04:Fel./Drug: Dealing, Trafficking, Possession and Sale

05:Fel /MotorV: DUI3 or more

06:Fel./Other: Obstruction of Justice, Fugitive

07:Misd./Person: Domestic Assault, Simple Assault

08:Misd./Property: Unlawful Trespass, Retail Theft

09:Misd./Drug: Possession of drugs

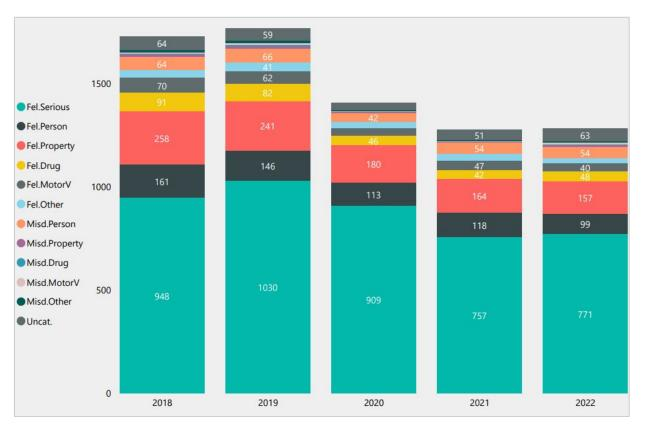
10:Misd./MotorV: Careless and Negligent Operation 11:Misd./Other: Violations Conditions of Release

Note: All Uncategorized Crime Types have a Hold Status

Data as of 12/31/22; uncategorized/hold status relates to federal detainee population; full reports available at: tps://doc.vermont.gov/content/research-and-data

### **Incarcerated Population by Crime Type 2018-2022**

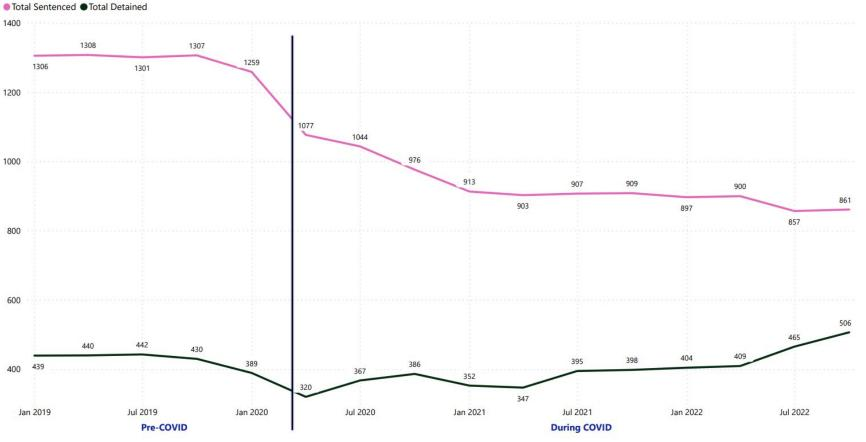




Data as of 12/31/22; uncategorized/hold status relates to federal detainee population; full reports available at: https://doc.vermont.gov/content/research-and-data

#### Vermont Department of Corrections: Quarterly Sentenced Individuals and Detainee Averages 2019-2022





Total Sentenced = all individuals incarcerated by VTDOC who were sentenced for crime(s); Total Detained = all individuals incarcerated by VTDOC who are detained for crime(s).

# **Crime Types**



#### Crime Type by Correctional Facility | N = 1354

Crime Type	CRCF	MVRCF	NECC	NSCF	NWSCF	SSCF	TCCF	Total
01:Fel./Serious	36	74	67	276	77	188	101	819
02:Fel./Person	8	13	13	27	15	28	5	109
03:Fel./Property	15	17	45	38	14	33		162
04:Fel./Drug	14	10	13	2	9	4		52
05:Fel./MotorV	4	4	17	6	2	1	1	35
06:Fel./Other	3	1	4	6	3	8	3	28
07:Misd./Person	5	1	8	21	6	15		56
08:Misd./Property	1			1	1			3
09:Misd./Drug	1					1		2
10:Misd./MotorV	4		3	1	1	2		11
11:Misd./Other		2	1			2		5
Uncategorized	15	3		5	45	4		72
Total	106	125	171	383	173	286	110	1354

#### Crime Type Examples:

01:Fel./Serious: Aggravated Assault, Aggravated Sexual Assault, Murder

02:Fel./Person: Assault and Robbery, Lewd and Lascivious 03:Fel./Property: Burglary Occupied, Grand Larceny, Arson 04:Fel./Drug: Dealing, Trafficking, Possession and Sale

05:Fel./MotorV: DUI3 or more

06:Fel./Other: Obstruction of Justice, Fugitive

07:Misd./Person: Domestic Assault, Simple Assault 08:Misd./Property: Unlawful Trespass, Retail Theft

09:Misd./Drug: Possession of drugs

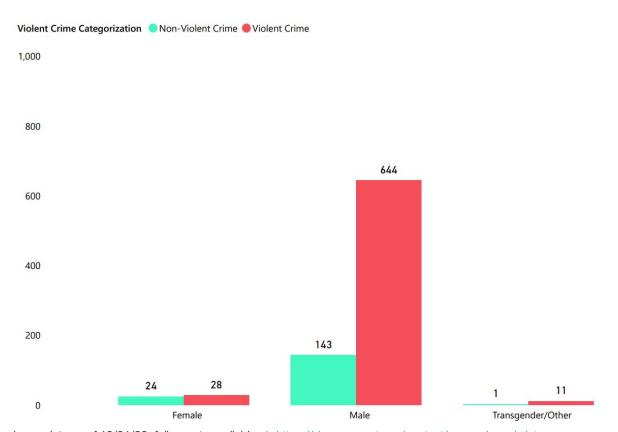
10:Misd./MotorV: Careless and Negligent Operation 11:Misd./Other: Violations Conditions of Release

Note: All Uncategorized Crime Types have a Hold Status

Data as of 12/31/22; uncategorized/hold status relates to federal detainee population; full reports available at: tps://doc.vermont.gov/content/research-and-data

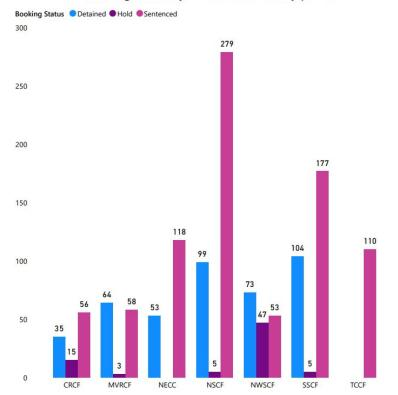
### Sentenced Population: Violent Crime Status by Gender



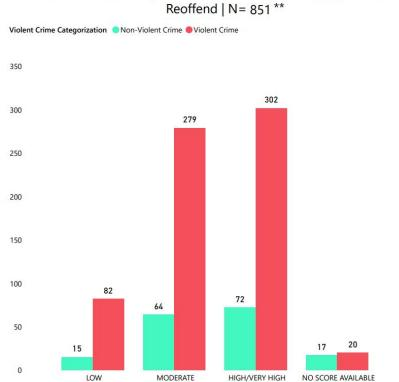


N = 851; listed crimes shown above; data as of 12/31/22; full reports available at: https://doc.vermont.gov/content/research-and-data





## Sentenced Population: Violent Crime Categorization by Risk to





### **Contact**



**Isaac Dayno** 

**Executive Director for Policy & Strategic Initiatives** 

(802) 793-4392 • <u>isaac.dayno@vermont.gov</u>



# **Appendix**

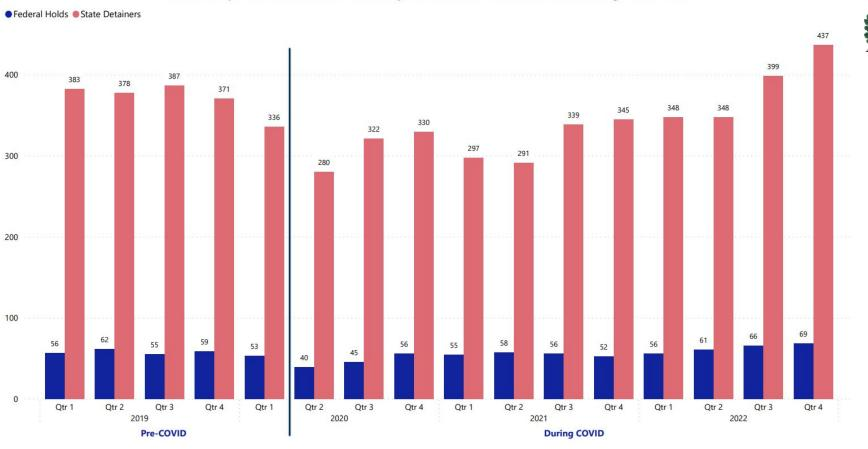


# VT DOC: Facility Capacity by Bed Type January 2023

Facility	General Population	Special Housing**	Total
Chittenden Regional Correctional Facility*	118	46	164
Marble Valley Regional Correctional Facility	115	16	131
Northeast Correctional Complex	165	76	241
Northern State Correctional Facility	402	31	433
Northwest State Correctional Facility	200	47	247
Southern State Correctional Facility	249	129	378
In-State Total Capacity	1249	345	1594

<sup>\*</sup>Female Facility

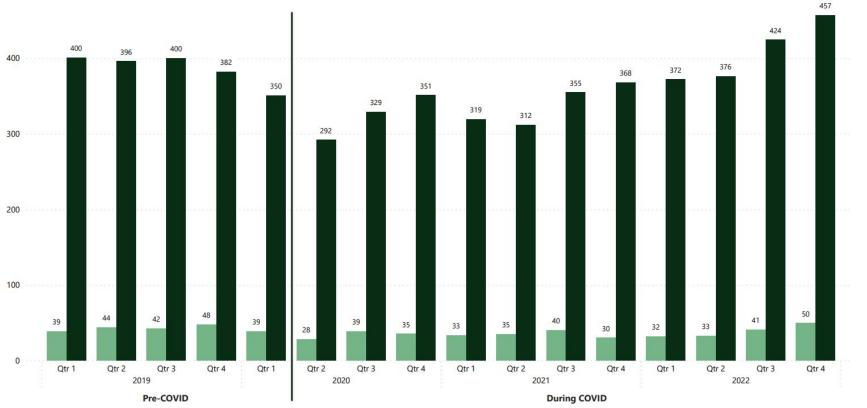
<sup>\*\*</sup>Special Housing examples: infirmary, booking, medical unit, segregation unit, COVID isolation. This includes beds used for short-term placements prior to arraignment or while awaiting placement in the general population, and thus are not long-term housing units. Isolation bed designations may be adapted to meet facility needs.



Federal Holds = all detainees that are held for the US Marshals/federal prisons; State Detainers = all detainees held for the state of Vermont.

● Female Detainees ● Male Detainees

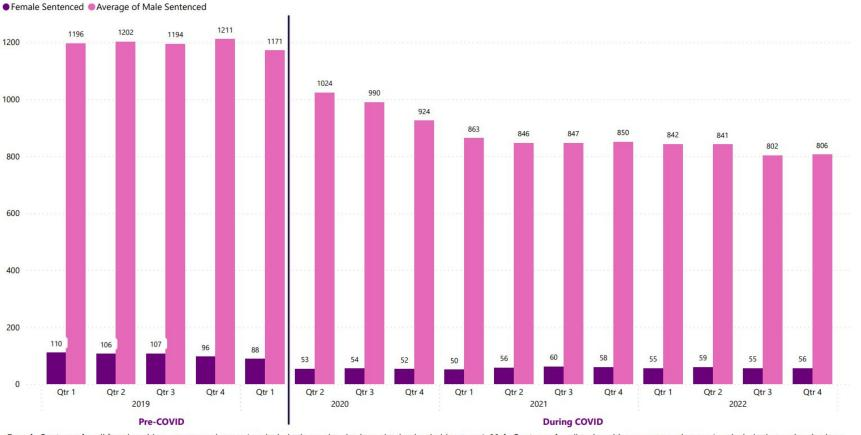




Female Detainees = all female federal holds and state detainers; Male Detainees = all male federal holds and state detainers

#### Vermont Department of Corrections: Quarterly Sentenced Individuals Averages by Sex 2019-2022





Female Sentenced = all females with any sentenced status (can include those who also have detained or hold statuses); Male Sentenced = all males with any sentenced status (can include those who also have detained or hold statuses)