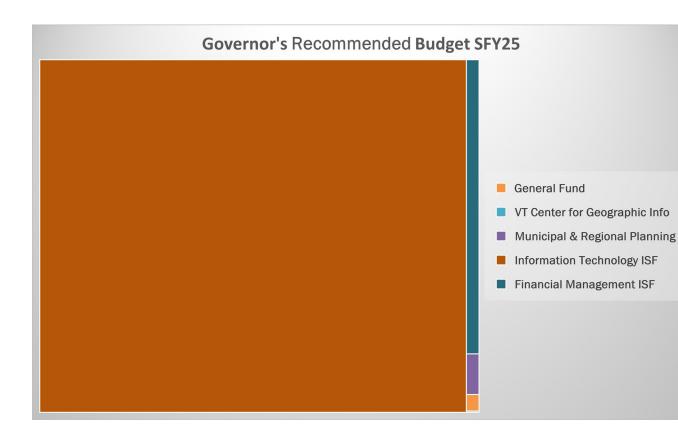
### Agency of Digital Services SFY2025 Budget Request

House Appropriations Committee

Denise Reilly-Hughes, Secretary & CIO Kate Slocum, Chief Financial Officer February 15, 2024 <u>digitalservices.vermont.gov</u>







#### SUMMARY & HIGHLIGHTS

- Identified as Statewide Savings or Cost Avoidance of over \$42.4M since the creation of ADS
- Total Base Budget \$145,629,430
- 18 Exempt, 389 Classified Positions
- Security Information and Event Management (SIEM) system
- Statewide ERP in Active Procurement
- DMV Modernization on Schedule
- UI Modernization in Active Procurement
- All IT Modernization Projects in Progress
- Work on AI continues to Advance
- Tech Bus Management Rollout Underway
- IT Asset Assessment Initiated
- Security Risk Score Model in Progress



**AGENCY OF DIGITAL SERVICES** 

#### Agency of Digital Services

Agency	of Digital Services					🔊 VERMON	ľΤ
ADS FY2025 Budget Request	Office of the CIO Provides direction and oversight for all	Staff Training Hours	Apps Modernized	Security as % of IT Staff	Contract Cycle Time, Days		N T
\$145,623,430	Information Technology, Data, and Security Services within the Executive Branch of the	8.7K	152	3.60%	10.0	Thwarted Cyber Threats	
ADS Funding Sources	State of Vermont. Establishes Policy and Standards for IT.	() ()	()	0	⑦		?
Financial Mana_						17.000	
	Project Management Provides project management, oversight,	Projects in Progress	On-Target Projects	New Initiative Projects	Maintenance Projects	VIC Online Transactions	
L	and procurements services for Partner Agencies. Ensures IT projects are managed	97	74.0%	30%	10%	866.2K	?
	to accepted standards, proper stakeholder engagement, and success.	?	?	?	?	Public-Facing Services	
Information Technology \$140,895,773	Agency Support Embedded staff in our Partner Agencies.	Users Supported	Customer Satisfaction	Embedded Staff	Applications Supported	311 <sup>(</sup>	?
<ul> <li>Financial Management Fund \$4,012,126</li> </ul>	Provide daily support of users, applications, & enhancements. Ensure	12,474	В	167	1,148	Percentage of Positions	
<ul> <li>Municipal &amp; Regional Planning \$497,401</li> </ul>	technology investments meet Agency needs & align with IT direction.	0	(?)	(?)	?	Vacant	?
<ul> <li>General Fund \$209,808</li> </ul>	needs of anyn with the direction.					11.0%	9
<ul> <li>VT Center for Geographic Info \$14,322</li> </ul>	Shared Services Through economies of scale provides IT	Supported Computers	Internet Availability	On Time Ticket Closure	Tickets Opened	ADS Confirmed Savings and Budget Budget Request	vings
Savings To Date 🥥	services for Partner Agencies in the areas of Email, Collaboration, Mainframe, ERP,	9,996	99.9%	90.4%	75,248	\$127.114\$1	
\$42,016,284	and Desktop Support.	0	?	?	0	\$75.4M \$91.0M \$117.4M \$40.2M \$72.3M \$83.9M \$40.2M	
							וח

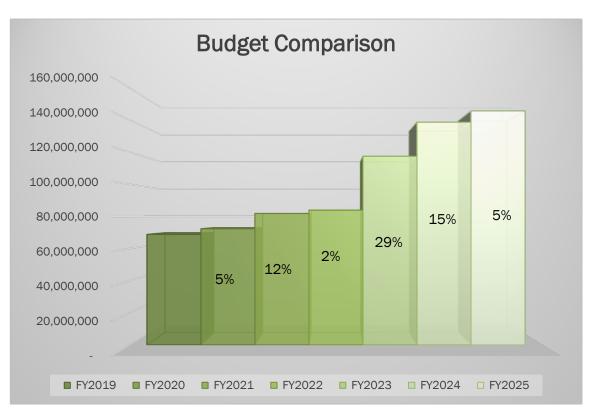


AGENCY OF DIGITAL SERVICES

### Proposed ADS Base Budget

# \$7M Overall Increase to Base:

- Business Partner Projects/Demand
- Staffing Pressures







### Structure – ADS Internal Service Fund (ISF)

This ISF is enables ADS to invoice for services provided via 5 chargeback areas in 2 top recovery categories:

### Allocation:

1. IT Foundations

### Demand:

- 2. ADS SLA (Hosting, Application Support, Software Licensing)
- 3. ADS Timesheets
- 4. Telephone/Communication
- 5. Bespoke

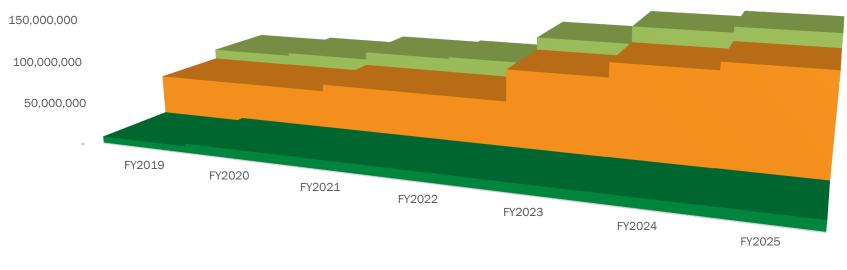






### **Current ADS ISF Breakdown**

Budget: Allocation vs. Demand

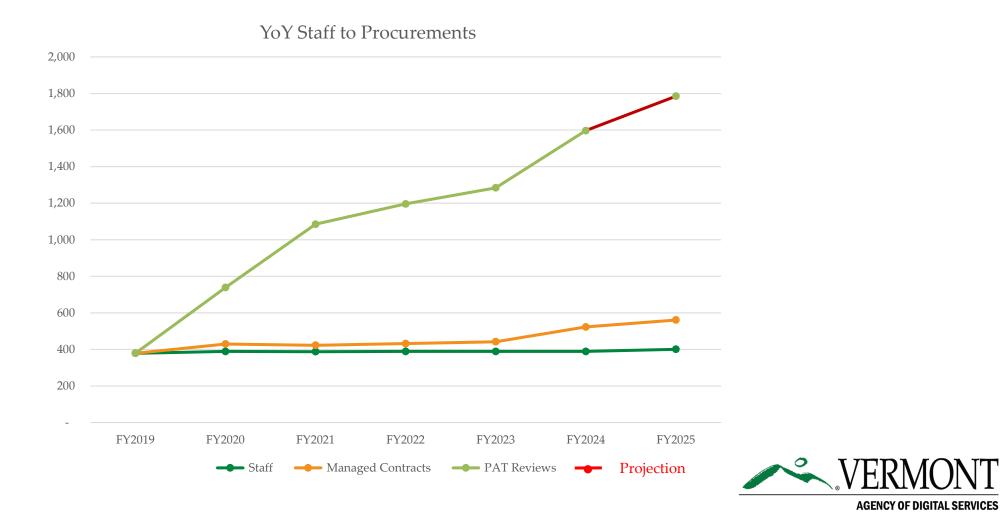


■ Allocation ■ Demand ■ Budget





### **IT Procurement Visibility**





## **Budget Cross Walk**

Approp #1 [1105500000] Agency of Digital Services: FY 2024 Approp	186,726	471,611	137,970,115	138,628,452
Other Changes: (Please insert changes to your base appropriation that				0
occurred after the passage of the FY24 budget]				
FY 2024 Other Changes	0	0	0	0
Total Approp. After FY 2024 Other Changes	186,726	471,611	137,970,115	138,628,452
CURRENT SERVICE LEVEL/CURRENT LAW	23,183	43,749	6,937,784	7,004,716
Personal Services	23,183	43,749	6,937,784	7,004,716
Salaries & Wages	6,557	12,747	1,051,157	1,070,461
Fringe Benefits	12,472	24,413	1,339,571	1,376,456
Contracted & 3rd Party Service	4,147	6,574	4,483,701	4,494,422
PerDiem and Other Personal Services	7	15	63,355	63,377
REDUCTIONS TO TARGET	(101)	(3,637)	0	(3,738)
Operating Expenses	(101)	(3,637)	0	(3,738)
IT/Telecom Services & Equipment	(90)	(3,612)		(3,702)
IT Repair & Maintenance	(11)	(25)		(36)
				0
Subtotal of Increases/Decreases	23,082	40,112	6,937,784	7,000,978
FY 2025 Governor Recommend	209,808	511,723	144,907,899	145,629,430
FY 2025 Governor Recommend Target	192,328	471,611	142,109,218	142,773,157
FY 2025 Target vs. Recommend	(17,480)	(40,112)	(2,798,681)	(2,856,273)

Agency of Digital Services FY 2024 Appropriation	186,726	471,611	137,970,115	138,628,452
Reductions and Other Changes	0	0	0	0
FY 2024 Total After Other Changes	186,726	471,611	137,970,115	138,628,452
TOTAL INCREASES/DECREASES	23,082	40,112	6,937,784	7,000,978
Agency of Digital Services FY 2025 Governor Recommend	209,808	511,723	144,907,899	145,629,430
FY 2025 Governor Recommend Target	192,328	471,611	142,109,218	142,773,157
FY 2025 Target vs. Recommend	(17,480)	(40,112)	(2,798,681)	(2,856,273)





## **ADS Technology Services**

- Agency Application Support & Development
- Contractor and Partner Services
- Data Analytics and AI
- Data Governance
- Datacenter Management
- Desktop and Helpdesk Support
- Enhanced Security Services
- Extended IT Support
- Finance and Contracts Management
- Identity Access Management
- Inventory & Asset Management
- IT Baseline Standards

- IT Project Management
- Legacy System & Business Process Support
- Line of Business IT Support
- Network Connectivity
- Security and Compliance Audit Support
- Security Foundations
- System & App Maintenance
- Technical Debt Management
- Telephony (analog and VOIP)
- User Productivity Suite
- VCGI and GIS Open Data
- Web Services





