## Public Transit Program Budget



HOUSE TRANSPORTATION COMMITTEE

JANUARY 20, 2022







# Public Transit Program in Vermont

Approximately \$40 million annual budget – normally, over 65% comes from state funds or are "flexed over" from FHWA funds.

FTA Formula and Competitive Funds
FHWA "Flex" funds
State Funds
Local Funds

Fixed Routes w/ ADA Paratransit service
Deviated Fixed Routes
Vermont Elders and Persons with Disabilities Demand Response
NEMT (Medicaid) Demand Response
Intercity
Go Vermont



# Current Transit Program in Vermont

Additional Service may include:

Meals on Wheels Charter Services Emergency Response

7 providers serving 255 municipalities from 15 facilities with over 600 employees. Approximately 15,900 riders per day (pre-COVID)

Our budget allows for rural transit investments and innovations that would not be possible without the current legislative and administration support. Our Microtransit pilot, Statewide AVL, and Recovery and Job Access programs are examples.

# Program Budget Elements



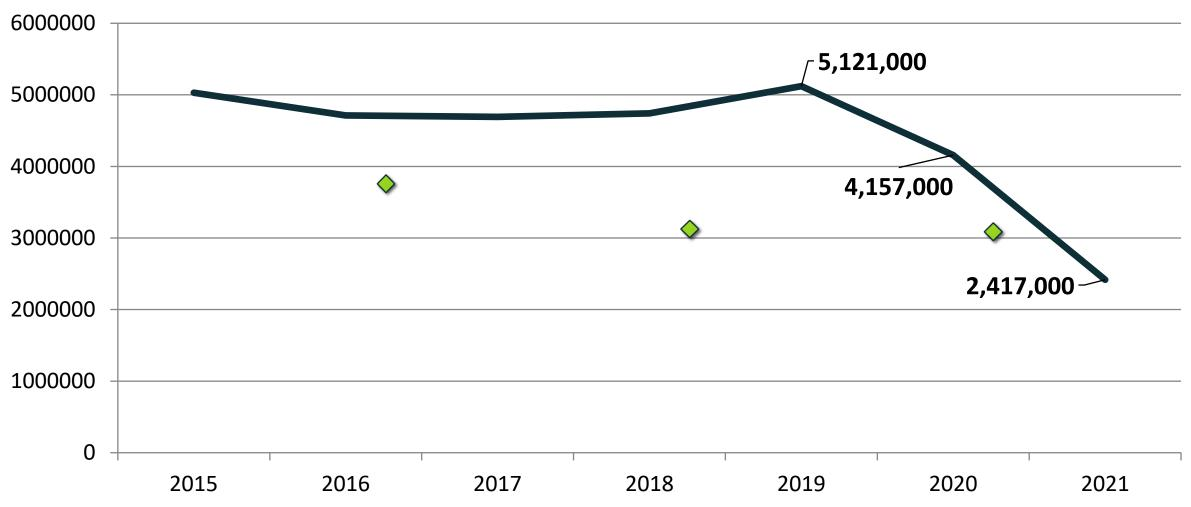
- COVID Impacts Service and Costs to Maintain Operations
- > Expands Microtransit pilot
- > Further investments in electric vehicles
- Addresses Intermodal Connectivity
- Continues the TDM Grant Program
- >...and more
  - >UV Research, GMT Facility, Capstone Pilot, etc.



#### Program Highlights: Public Transit

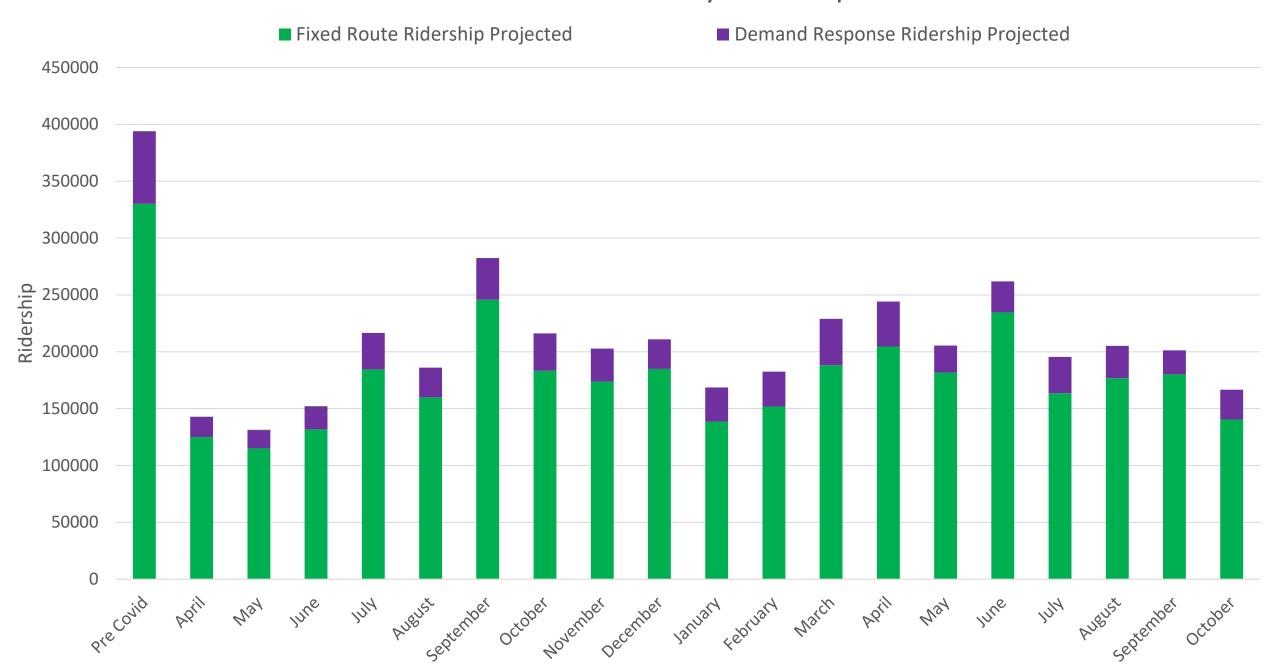
53% decline from 2019 due to COVID-19

**Public Transit Ridership by State Fiscal Year** 





#### Public Transit Monthly Ridership



## **MyRide by GMT**



MyRide by GMT is a new flexible-route, flexible-schedule service in Montpelier. Operated by GMT, MyRide features technology-enabled vehicles that provide curb-to-curb service, when and where you need it.

#### Hours of Operation:

Monday – Friday: 7:00AM – 6:00PM

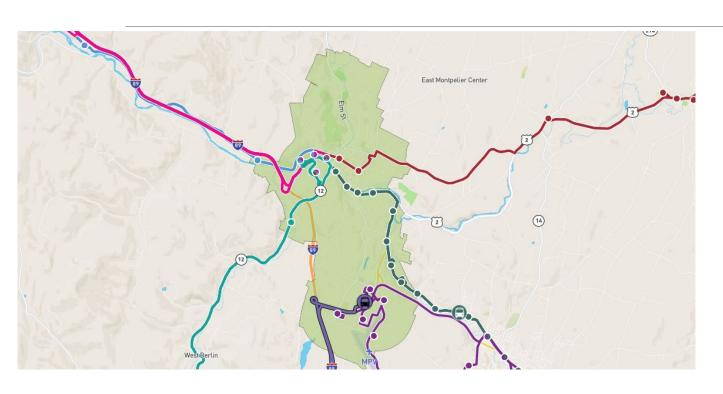
Saturdays: 8:00AM - 6:00PM

Service Began: January 4, 2021

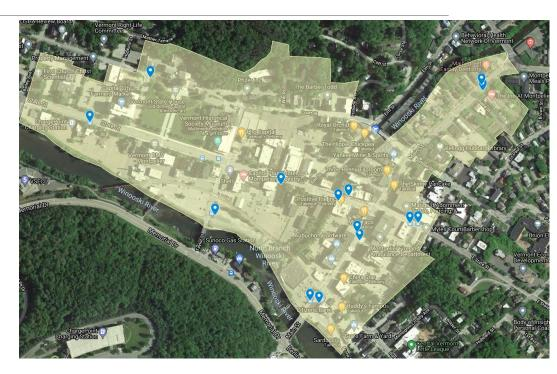
This service replaced three fixed route services: Capitol Shuttle Montpelier Circulator Montpelier Hospital Hill



## **MyRide by GMT Service Area**



13.6 square mile service area the covers Downtown Montpelier, CVMC, Berlin Mall, etc.



Walk Zone to cover the State and Main Street area



# VTrans Zero-emission transition plan:



- Purpose and Goals of the Project
- State of the Industry
- Existing Conditions
- Outreach
- Energy
- Route & Block Analysis
- IT, Training, and Maintenance Considerations
- Capital Expenditures
- Funding Programs
- Questions / Next Steps



# Demand Response Pilot – Recovery and Job Access Rides

- \$320k over two years to cover costs for recovery and job access transportation
  - Service began in September 2019.
  - VTrans and the Agency of Human Services collaborating on oversight and funding
- Over 4,000 trips provided from September 2019 through FY2021.
- \$400k (\$200k Fed/\$100k VTrans/\$100kAHS)
   currently committed to expand this demand
   response service throughout VT in SFY '23.





### TDM Grant Program



- H.942 Sec. 16 TRANSPORTATION DEMAND MANAGEMENT AND MICROTRANSIT INNOVATIONS GRANT PROGRAM
  - \$500,000 with a max of \$100,000 per grant award
  - Distributed by November 30, 2020
  - The purpose of this TDM program is to incentivize innovative strategies that improve both mobility and access for transit-dependent Vermonters, reduce the use of single occupancy vehicles for work trips, and reduce greenhouse gas emissions.

#### 25 Awards in 2020 and 2021

0	Microtransit Pilots	
0	Bike Share/E Bike Programs	
0	Public Transit Rider Support	
0	Telework Resources	
0	Carshare/Mobility Support	

#### Highlights:

Launched new e-Bike Share programs

Launched three new e-bike lending locations

Identified 10 school for new bike racks

Started engagement with older adults about MyRide Microtransit

Started the planning of new public transit/school bus routes

Received over 40 applications for e bike subsidy

Released new telework resources

https://vtrans.vermont.gov/public-transit/mti



Category		SFY 2023		2021/22/23													
		State Funds		A formula	FTA Comp.	COVID funds	COVID funds   STP/CMAQ Flex		To	Total Federal		Total FY 23		Actual FY 22		Difference	% Difference
Planning 20.505	\$	28,000	\$	117,200					\$	117,200	\$	145,200	\$	145,200	\$	-	0.9%
CMAQ routes 20.509							\$	3,125,000	\$	3,125,000	\$	3,125,000	\$	3,117,462	\$	7,538	0%
Expanded Service - Barre									\$	-	\$	-	\$	220,000			
Program Administration 20.509	\$	150,126					\$	700,000	\$	700,000	\$	850,126	\$	750,627	\$	99,499	13%
									\$	-							
<b>Operations</b>									\$	-							
Transit Agencies - Administration 20.509	\$	-					\$	4,750,000	\$	4,750,000	\$	4,750,000	\$	3,150,000	\$	1,600,000	51%
Transit Agencies - Maintenance 20.509	\$	-					\$	2,900,000	\$	2,900,000	\$	2,900,000	\$	1,725,000	\$	1,175,000	68%
Transit Agencies - Operating 20.509			\$	750,000		\$ 9,560,000			\$	10,310,000	\$	10,310,000	\$	7,600,000	\$	2,710,000	36%
State Match for Operations	\$ 1	1,858,768							\$	-	\$	1,858,768	\$	1,487,523	\$	371,245	25%
Elders and Disabled Service 20.509							\$	4,750,000	\$	4,750,000	\$	4,750,000	\$	4,250,000	\$	500,000	12%
Reserve Assistance for E&D 20.509							\$	184,324	\$	184,324	\$	184,324	\$	184,324	\$	-	0%
VT Kidney Association grant	\$	50,000							\$	-	\$	50,000	\$	50,000	\$	-	0%
RTAP (training) 20.509	\$	-	\$	115,910					\$	115,910	\$	115,910	\$	115,910	\$	-	0%
RouteMatch Annual Maintenance and Support 20.509		33,000	\$	231,000					\$	231,000	\$	264,000	\$	264,000	\$	-	0%
Recovery and Job Access DR Program	\$	100,000	\$	200,000					\$	200,000	\$	300,000	\$	84,064	\$	215,936	257%
go!Vermont	\$	30,000					\$	843,000	\$	843,000	\$	873,000	\$	793,400	\$	79,600	10%
Capital Assistance																	
Capital - General (formula & comp 20.526, flex 20.509)	\$ 1	1,506,183	\$	1,806,691	\$ 4,397,576	\$ 1,500,000	\$	2,290,000	\$	9,994,267	\$	11,500,450	\$	18,288,512	\$	(6,788,062)	-37%
Capital - E&D 20.513	\$	62,500	\$	300,000					\$	300,000	\$	362,500	\$	562,500	\$	(200,000)	-36%
Capital - Facilities 20.509 comp, formula 20.526)	\$	290,000	\$	1,160,000		\$ -	\$	750,000	\$	1,910,000	\$	2,200,000	\$	-	\$	2,200,000	#DIV/0!
									\$	-							
<b>Grand Total</b>	\$ 4	,108,577	\$	4,680,801	\$ 4,397,576	\$ 11,060,000	\$	20,292,324	\$	40,430,701	\$	44,539,278	\$	42,788,522	\$	1,750,756	4%
GMT Direct Flex							\$	3,000,000	\$	3,000,000	\$	3,000,000	\$	3,000,000	\$	-	0%
Combined Totals							\$	23,292,324	\$	43,430,701	\$	47,539,278	\$	45,788,522	\$	1,750,756	4%



## THANK YOU

PUBLIC TRANSIT PROGRAM — ROSS MACDONALD

ROSS.MACDONALD@VERMONT.GOV

802-522-7120

