

VERMONT PRISON CLIMATE SURVEYS

SUMMARY FINDINGS REPORT

RE-ORDERED TO SUPPORT HOUSE CORRECTIONS AND INSTITUTIONS TESTIMONY

FEB 16, 2022



SURVEY RESPONDENTS - STAFF



70%

of correctional staff completed the survey.

• Age: 42 years (median)

• Race: 91% white

• Ethnicity: 86% white

• Gender identity: 21% female, 79% male

• Employer: 95% corrections, 5% contractor

Years working at SSCF

40% 0-5 years, 60% 6+ years

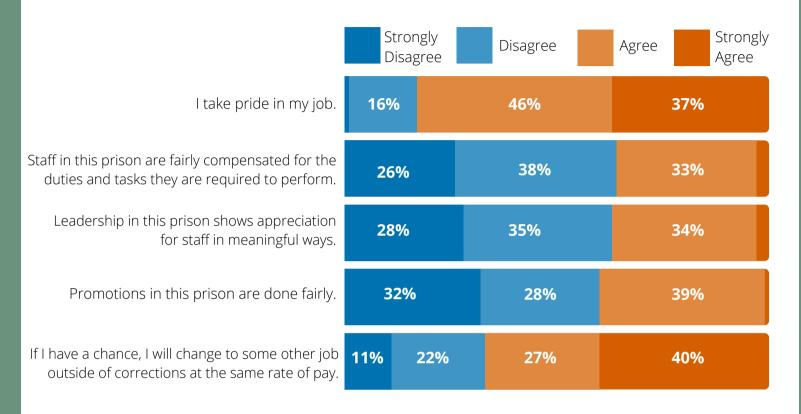
Years working in Corrections

33% 0-5 years, 67% 6+ years

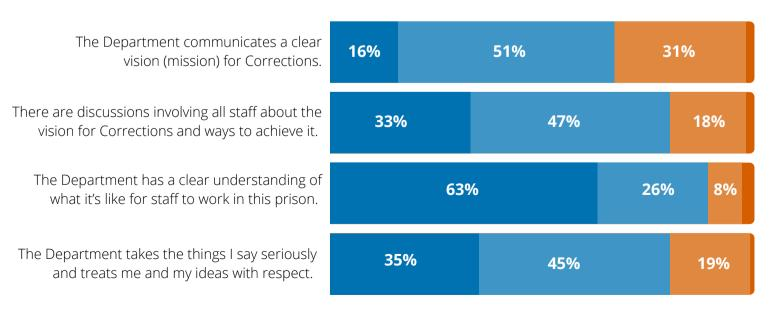
The Correctional Staff
Vermont Prison Climate
Survey was administered to
staff working in Vermont's
Southern State
Correctional Facility in
June 2021. Surveys were
paper-based, confidential,
and anonymous. Of 131
eligible correctional staff,
92 completed the survey
(70% response rate). The
demographic data
presented here are selfreported.



1. JOB SATISFACTION



2. THE DEPARTMENT OF CORRECTIONS (CENTRAL OFFICE)





SURVEY RESPONDENTS - INCARCERATED PERSONS



• Age: 39 years (median)

• Race: 80% white

• Ethnicity: 77% white

Gender identity: 91% male

Transgender: 6%

• Status:

- 27% Detained, awaiting trial
- 50% Serving sentence
- 22% Incarcerated for a violation of conditions
- # Years incarcerated at SSCF
 - 85% 0-5 years, 15% 6+ years

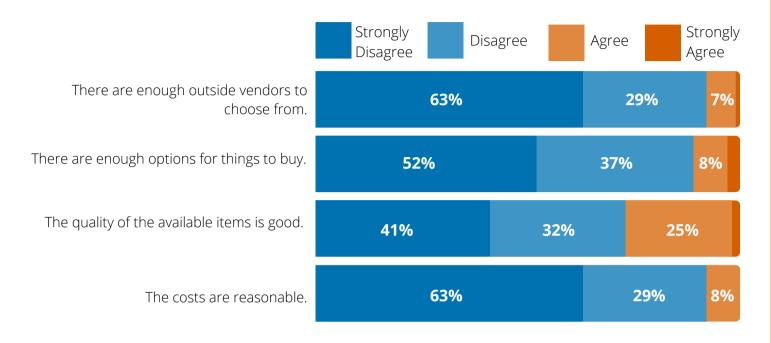
70%

of incarcerated persons completed the survey.

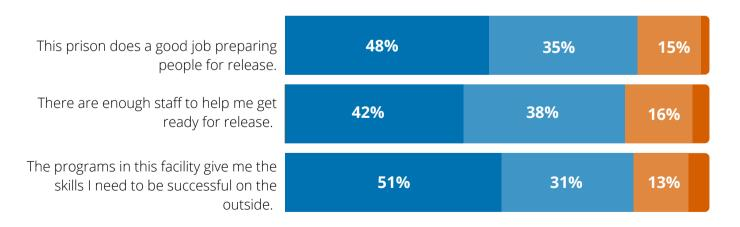
The Incarcerated Persons
Vermont Prison Climate
Survey was administered to
people incarcerated in
Vermont's Southern State
Correctional Facility in
June 2021. Surveys were
paper-based, confidential,
and anonymous. Of 267
eligible incarcerated
people, 186 completed the
survey (70% response rate).
The demographic data
presented here are selfreported.



1. COMMISSARY

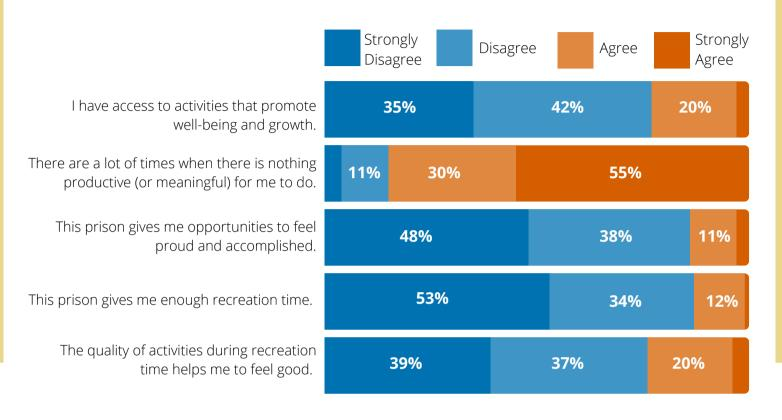


2. PLANNING & PREPARATION FOR RELEASE





3. PRISON ACTIVITIES

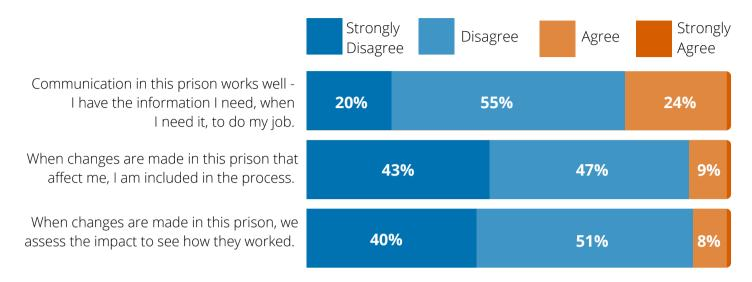


When asked, "What types of programs would you find most helpful to meet your needs?" This is how incarcerated people answered:

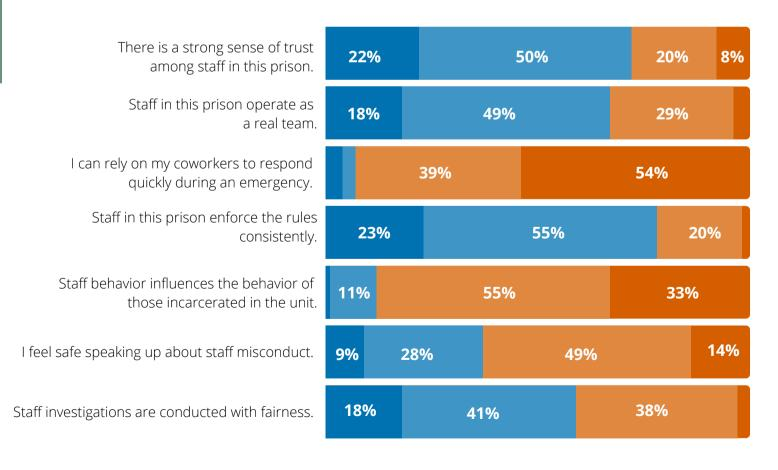
- **63%** Job Training,
- **49%** Community service (e.g. dog training program, gardening for food shelf).
- Meaningful activities to pass time (e.g. book club, music or art programs).
- **35%** Education.



3. COMMUNICATIONS & CHANGE

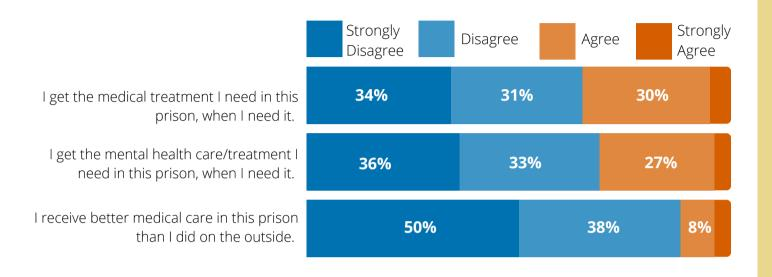


4. STAFF RELATIONSHIPS & CULTURE





4. MEDICAL & MENTAL HEALTH CARE



5. HEALTH & WELL-BEING

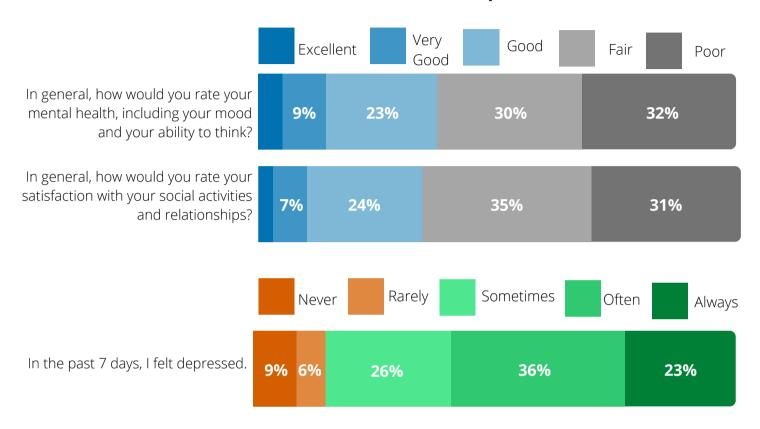


When asked, "Since entering prison, have you developed the following health conditions?" This is how incarcerated people answered:

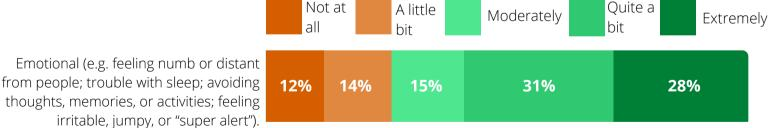
- **70%** Anxiety
- > 65% Depression
- **55%** Post-traumatic Stress Disorder (PTSD)



5. HEALTH & WELL-BEING, CONTINUED



In the past month, how much have you been bothered by emotional reactions when something reminded you of a stressful experience from the past?

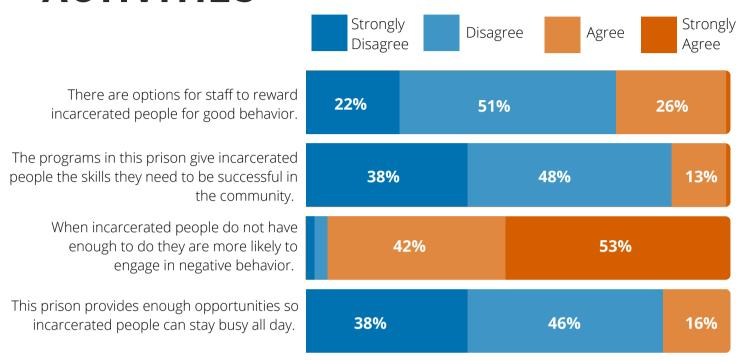


At any time in the last 12 months did you seriously think about trying to kill yourself?

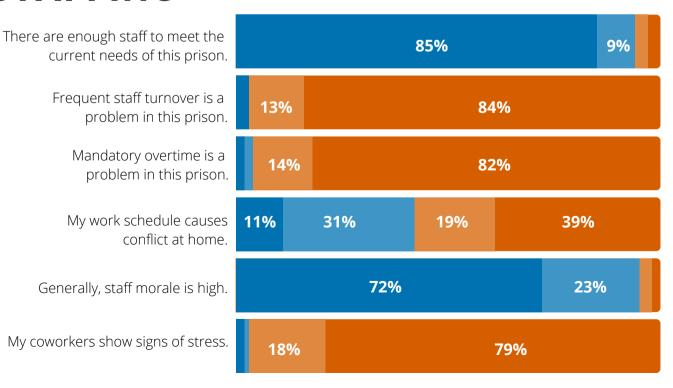




5. CORRECTIONAL PRACTICES & ACTIVITIES

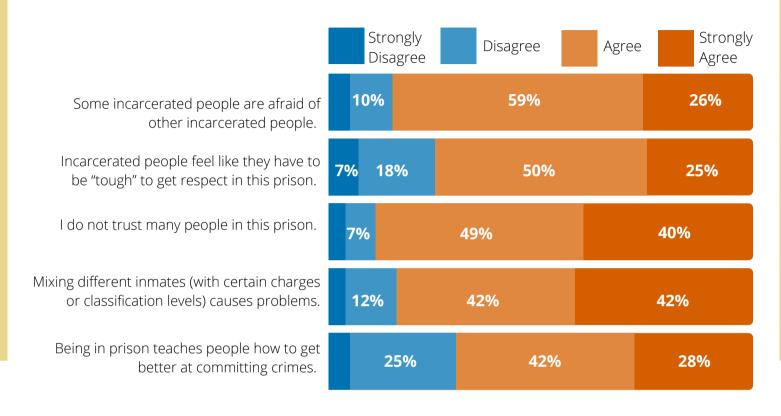


6. STAFFING

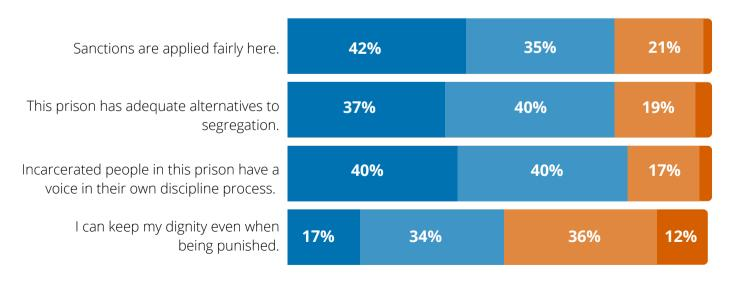




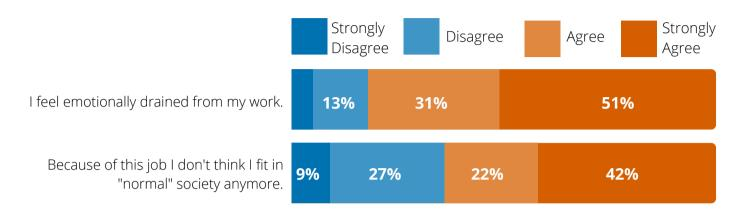
6. PRISON CULTURE



7. DISCIPLINE PROCEDURES



7. HEALTH & WELL-BEING

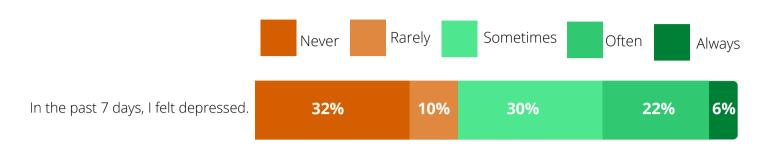


When asked, "Since starting work in corrections, have you developed the following health conditions?" This is how correctional staff answered:

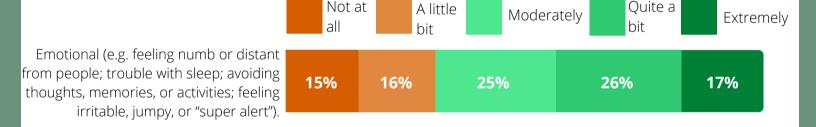
- **49%** Anxiety
- 46% Depression
- 43% Being overweight or obese
- **40%** High blood pressure
- **39%** Post-traumatic Stress Disorder (PTSD)
- 23% Alcohol or substance use disorder



7. HEALTH & WELL-BEING, CONTINUED



In the past month, how much have you been bothered by emotional reactions when something reminded you of a stressful experience from the past?

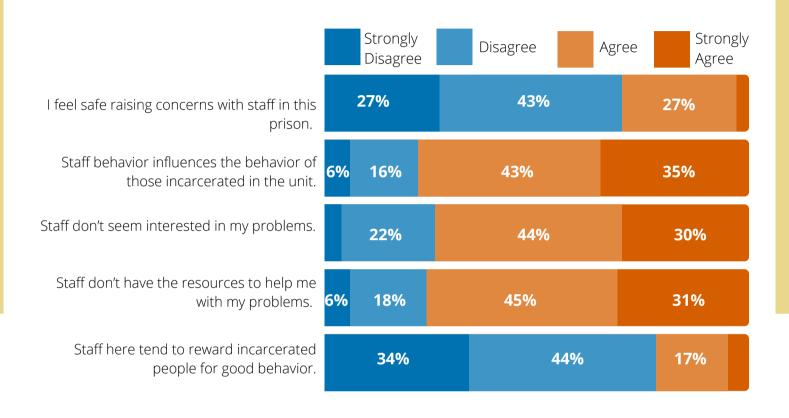


At any time in the last 12 months did you seriously think about trying to kill yourself?





8. CORRECTIONAL STAFF & PRACTICES



9. GRIEVANCE PROCEDURES

