

STATE OF VERMONT DEPARTMENT OF CORRECTIONS

CORRECTIONAL FACILITY FEASIBILITY AND CONCEPTUAL DESIGN STUDY



SCOPE of STUDY

Two Part Structure

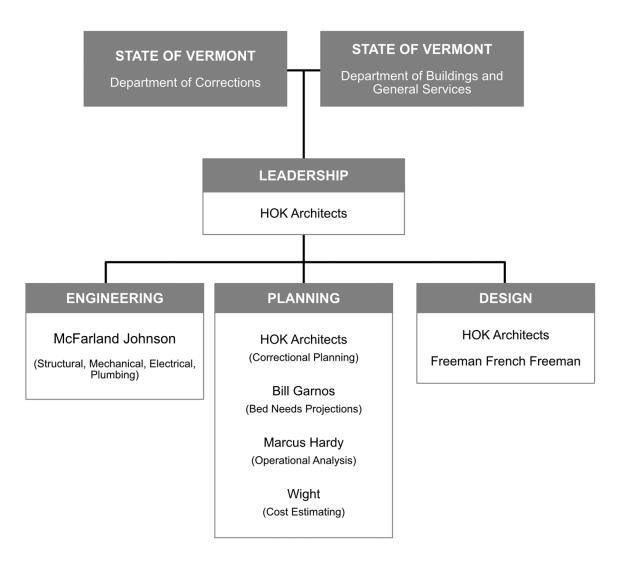
- Survey of Existing
 Conditions
- Conceptual Plan for Expansion/ Modernization

Part 1 Survey of Existing Conditions

- Review Documentation
- Tour Facilities
- Review Population and Create
 Projections
- Identify Operational Costs
- Make Recommendations Based
 on Data

MASTER PLAN TEAM

CORRECTIONAL FACILITY FEASIBILITY STUDY



- 15,000 beds designed and built in last 5 years.
- Real built solutions

HOK

- Behavioral / Normative Design Experts
- Outcome-driven design
- Operationally Based Design
 - Staffing
 - Safety
 - Work satisfaction
 - Energy
 - Reduce Recidivism
 - Economics











Freeman, French, Freeman(FFF)



- 80 years Architectural leader in Vermont
- Located in Burlington
- Successful history with Vermont Buildings and General Services:
 - Waterbury State Office Complex
 - Chittenden Regional Correctional Facility
 - Physically Secure Residential Recovery Center
 - Vermont Veterans' Home Security Upgrades
 - VA Medical Center Inpatient Mental Health Unit
 - UVM Medical Center Inpatient Psychiatric Unit



McFarland Johnson (MJ)

- MEP, site/civil, structural, traffic, transportation, and environmental services
- 100% employee-owned firm
- 70 years
- Local office in South Burlington, VT
- Successful history with Vermont Buildings and General Services:
 - Northwestern State Correctional Facility Design
 - Northern State Correctional Facility Design
 - Costello Courthouse Mezzanine Renovation
 - Chittenden Regional Correctional Facility
 - Asa Bloomer Fire Alarm Replacement
 - McFarland State Office Building Design





Illinois DOC Joliet In-Patient Treatment Center





Illinois DOC Joliet Inpatient Treatment Center

Ohio Reformatory for Women SMI Housing and Treatment Unit

Ohio Reformatory for Women SMI Housing and Treatment Unit

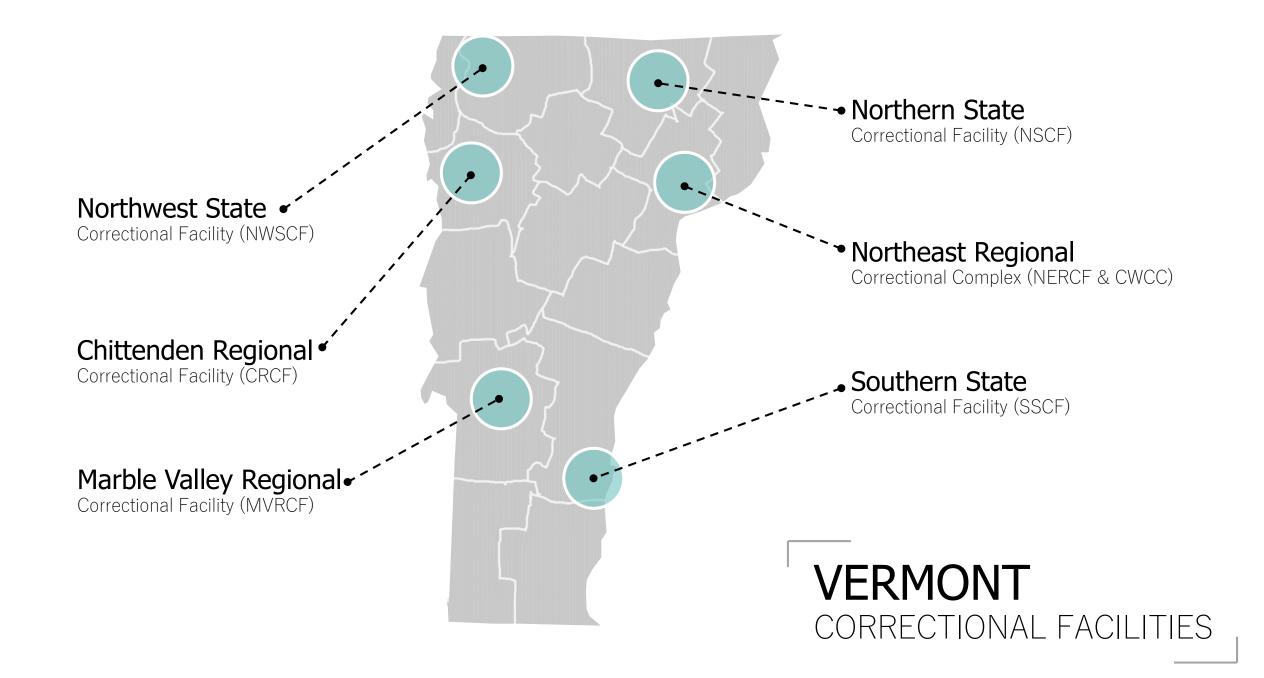
Utah State Correctional Facility

1 43



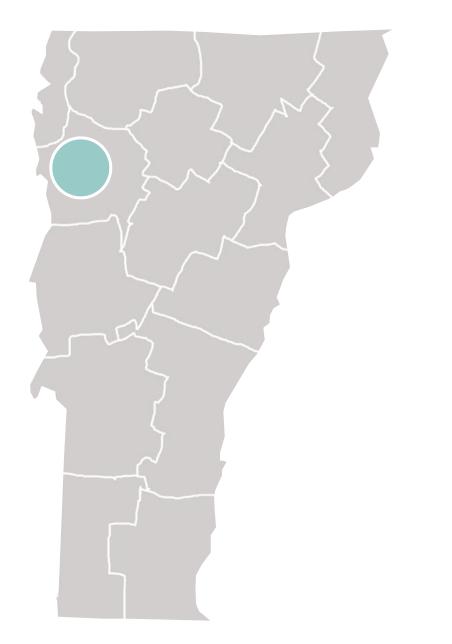
Davidson County, TN Treatment Focused Solution

-



Chittenden Regional Correctional Facility (CRCF)

7 FARRELL STREET SOUTH BURLINGTON, VT 05403



Chittenden Regional

Correctional Facility (CRCF)





- BUILT 1974
- ADDITION IN 1983 TO PHYSICAL PLANT, LIVING UNITS, AND OFFICE SPACE





- 51,211 GSF
- 6.02 ACRES





• 177 BED CAPACITY

ALL FEMALE
 FACILITY

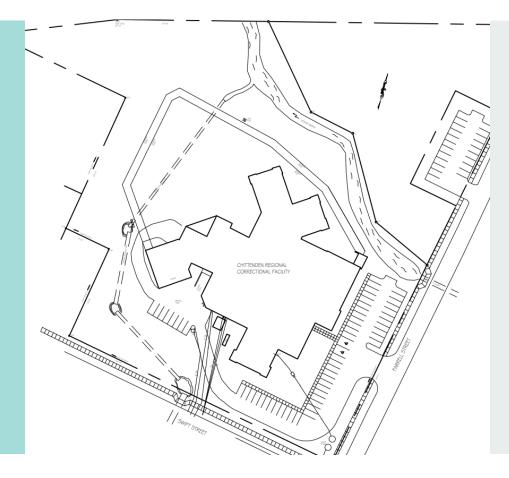


- HOSPITAL AFFILIATES
- UVM MEDICAL
 CENTER




- SOUTH BURLINGTON
- POPULATION 19,162
 PEOPLE
- CHITTENDEN COUNTY
- POPULATION 162,646
 PEOPLE

Chittenden Regional Correctional Facility (CRCF)



EXISTING CONDITIONS































Existing Conditions Chittenden Regional Correctional Facility (CRCF)





Chittenden Regional Correctional Facility (CRCF)



DEFERRED MAINTENANCE

Description	Deferred Maintenance	Scheduled (2021-2032)
Shell	\$325,802	\$655,723
Interior	\$2,714,180	\$2,638,830
Services	\$450,561	\$678,950
Equipment and Furnishings	\$144,970	\$144,989
Sitework	\$366,300	\$51,559



sitework systems

- SIDEWALK CURBING IS ERODING
- PAVED SIDEWALK IS SETTLING



substructure systems

NO ISSUES



shell systems

- METAL FASCIA IN NEED OF REPAIR
- MASONRY WALLS WITH BRICK AND CONCRETE MASONRY UNITS HAVE CRACKED JOINTS, MISSING MORTAR & BROKEN BLOCKS



interior systems

- MAJORITY OF INTERIORS IN POOR
 CONDITION
- DETENTION DOORS AND HARDWARE IN NEED OF REPLACEMENT
- CERAMIC TILE SEPARTING FROM MORTAR BED
- ACOUSTICAL CEILING TILES
 DETERIORATING AND SAGGING

service systems

- FIRE ALARM SYSTEM REACHED ITS END-OF-LIFE
- HEATING, VENTILATION, & AIR CONDITIONING SYSTEM REACHED ITS END-OF-LIFE
- PLUMBING SYSTEMS IN NEED OF REPLACEMENT

Chittenden Regional

Correctional Facility (CRCF)



EXISTING CONDITIONS

Southern State

Correctional Facility (SSCF)

700 CHARLESTOWN ROAD **SPRINGFIELD**, VT 05156







• BUILT 2004



• AREA

- 145,805 GSF
- 27 ACRES



POPULATION

- 377 BED CAPACITY
- ALL MALE FACILITY



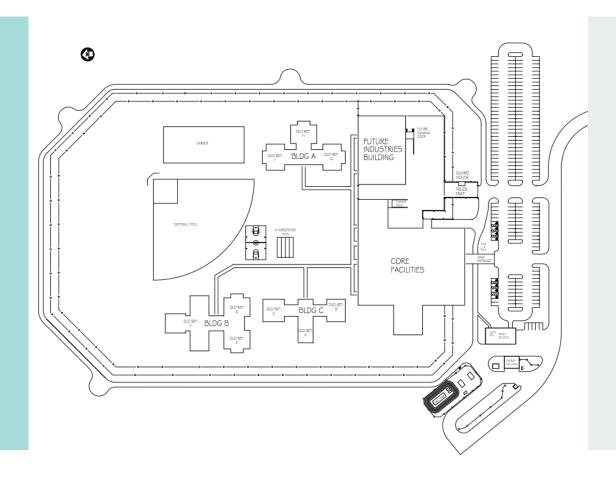
HOSPITAL AFFILIATES


SPRINGFIELD
 HOSPITAL



- POPULATION 8,908
 PEOPLE
- WINDSOR COUNTY
- POPULATION 58,658
 PEOPLE

EXISTING CONDITIONS





















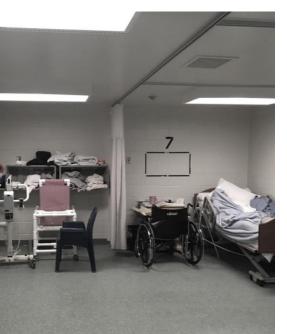













Existing Conditions

Southern State Correctional Facility (SSCF)









DEFERRED MAINTENANCE

Description	Deferred Maintenance	Scheduled (2021-2032)
Shell	\$0	\$330,826
Interior	\$90,629	\$981,129
Services	\$188,024	\$3,142,143
Equipment and Furnishings	\$239,006	\$131,988
Sitework	\$0	\$382,518



sitework systems

FRONT CONRETE SIDEWALK TO BE REPLACED
 WITH CURRENT MAINTENCE PROJECT



substructure systems

NO ISSUES



shell systems

- E & F UNITS IN NEED OF FULL ROOF REPLACEMENT
- DETENTION WINDOWS IN FAIR CONDITION BUT DISCONTINUED AVAILABILITY OF PARTS



interior systems

- MAJORITY OF INTERIORS IN FAIR
 CONDITION
- WORK ORDER FOR SAFE CELLS TO BE COMPLETED BY 2022
- 48 DETENTION CELL LEAFS TO BE REPLACED

service systems

- FIRE ALARM SYSTEM REACHED ITS
 END-OF-LIFE
- MOST UNDERGROUND PIPING
 REPLACED IN THE LAST YEAR
- BOILERS IN NEED OF REPLACEMENT
- PLUMBING SYSTEMS IN GOOD
 CONDITION

Southern State

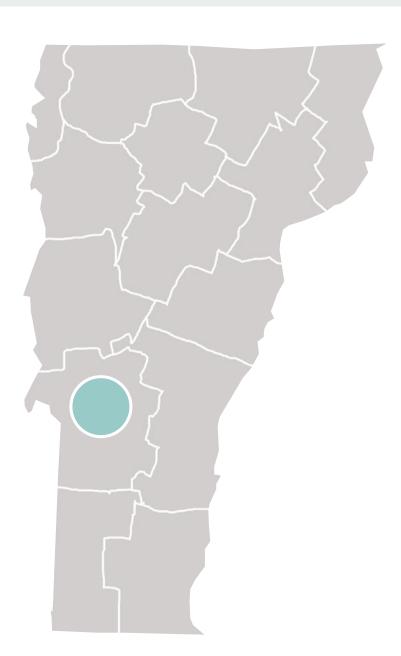
Correctional Facility (SSCF)



EXISTING CONDITIONS

Marble Valley Regional Correctional Facility (MVRCF)

167 STATE STREET RUTLAND, VT 05701



Marble Valley Regional

Correctional Facility (MVRCF)



- BUILT 1979
- ADDITION IN 1983 TO PHYSICAL PLANT, LIVING UNITS, AND OFFICE SPACE





- 34,308 GSF
- 5 ACRES



- POPULATION
- 118 BED CAPACITY
- ALL MALE FACILITY



HOSPITAL AFFILIATES

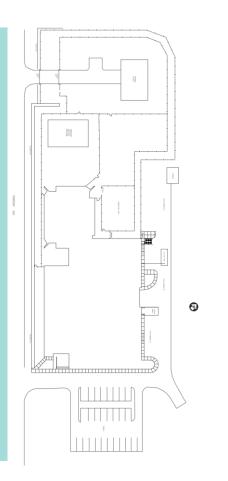
RUTLAND REGIONAL
 HOSPITAL



- RUTLAND
 - POPULATION 15,398 PEOPLE
- RUTLAND COUNTY
- POPULATION 58,892
 PEOPLE

Marble Valley Regional Correctional Facility (MVRCF)

EXISTING CONDITIONS











Existing Conditions


Marble Valley Regional Correctional Facility (MVRCF)























Existing Conditions

Marble Valley Regional Correctional Facility (MVRCF)







Marble Valley Regional Correctional Facility (MVRCF)



DEFERRED MAINTENANCE

Description	Deferred Maintenance	Scheduled (2021-2032)
Shell	\$291,381	\$51,623
Interior	\$81,019	\$198,132
Services	\$184,923	\$314,624
Equipment and Furnishings	\$21,300	\$18,000
Sitework	\$512,250	\$458, 054



sitework systems

 IMPROVEMENTS TO PERIMETER SECURITY FENCE AND GRADING ISSUES PLANNED



substructure systems

SINKHOLE RECENTLY REMEDIATED



shell systems

- BRICK/ STONE VENEER SYSTEM IN GOOD CONDITION
- WINDOWS FAILING, BOTH DETENTION AND COMMERCIAL
- EXTERIOR DOORS IN NEED OF
 REPLACEMENT
- MAIN FACILITY ROOFING SYSTEM
 REQUIRES FULL REPLACEMENT



interior systems

- MAJORITY OF INTERIORS IN GOOD
 CONDITION
- DETENTION DOORS, HARDWARE & DOOR CONTROLS TO BE REPLACED

service systems

- FIRE ALARM SYSTEM RETROFITTED
 WITH NEW FIRE ALARM CONTROL
 PANELS
- BUILDING CONTROLS TO BE REPLACED
- PLUMBING SYSTEM SHOWING SIGNS OF FAILURE AND IN NEED OF REPLACEMENT

Marble Valley Regional

Correctional Facility (MVRCF)



Northwest State

Correctional Facility (NWSCF)

3649 LOWER NEWTON ROAD **SWANTON**, VT 05488



Northwest State

Correctional Facility (NWSCF)





- BUILT 1969
- ADDITION IN 1996 OF
 SATELLITE HOUSING
 UNIT





- 114,082 GSF
- 85 ACRES



- POPULATION
- 255 BED CAPACITY
- ALL MALE FACILITY



- HOSPITAL AFFILIATES
- NORTHWEST
 MEDICAL CENTER




- POPULTION 6,801
 PEOPLE
- FRANKLIN COUNTY
- POPULATION 49,116
 PEOPLE

Northwest State Correctional Facility (NWSCF)

ΠΠΠΠ

EXISTING CONDITIONS







Existing Conditions

Northwest State Correctional Facility (NWSCF)
















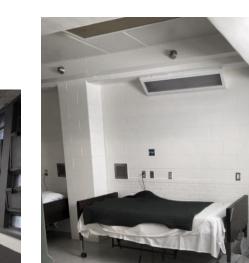






Existing Conditions

Northwest State Correctional Facility (NWSCF)







Northwest State

Correctional Facility (NWSCF)



DEFERRED MAINTENANCE

Description	Deferred Maintenance	Scheduled (2021-2032)
Substructure	\$18,726	\$0
Shell	\$1,881,210	\$805,203
Interior	\$1,783,447	\$1,390,005
Services	\$396,538	\$645,090
Equipment and Furnishings	\$80,742	\$292,751



sitework systems

- CONCRETE DETIORATION AT THE LOADING DOCK
- SURFACE WATER AT RECREATION FIELD



substructure systems

 CONCRETE DETIORATION AT THE LOADING DOCK



shell systems

- WORK ORDER ISSED FOR ROOF
 REPLACEMENT AT DINING
- POOR CONDITION OF BRICK MASONRY VENEER AT MAIN BUILDING
- DETENTION WINDOWS RECENTLY REPLACED



interior systems

- DETENTION DOORS RECENTLY REPLACED AT B & C UNITS
- POOR CONDITION OF DETENTION DOORS AT I & J UNITS
- DETENTION DOORS IN KITCHEN IN IMMEDIATE NEED OF RELPACEMENT

service systems

- FIRE ALARM SYSTEM RETROFITTED
 IN 2020
- 3 BOILERS SHOULD BE REPLACED
- PLUMBING IN GOOD CONDITION
- POLE-MOUNTED UTILITY TRANSFORMERS RECENTLY REPLACED

Northwest State

Correctional Facility (NWSCF)



EXISTING CONDITIONS

Northern State

Correctional Facility (NSCF)

2559 GLEN ROAD NEWPORT, VT 05855



Northern State

Correctional Facility (NSCF)











- 148,093 GSF
- 41 ACRES



POPULATION

- 433 BED CAPACITY
- ALL MALE FACILITY



HOSPITAL AFFILIATES

 NORTH COUNTRY HOSPITAL



- NEWPORT
- POPULATION 4,305
 PEOPLE
- ORLEANS COUNTY
- POPULATION 27,037
 PEOPLE












Existing Conditions

Northern State Correctional Facility (NSCF)









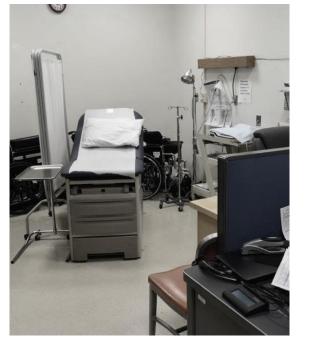








Northern State Correctional Facility (NSCF)











Northern State

Correctional Facility (NSCF)

DEFERRED MAINTENANCE

Description	Deferred Maintenance	Scheduled (2021-2032)
Shell	\$2,449,095	\$869,900
Interior	\$474,112	\$802,324
Services	\$2,751,706	\$1,400,825
Equipment and Furnishings	\$51,596	\$1,643,762



substructure systems

- EXTERIOR CONCRETE STAIR HEAVED & CRACKED
- LOADING DOCK CONCRETE HEAVED & CRACKED
- TUNNEL GROUNDWATER & SEWAGE LEAKS
- KITCHEN GREASE TRAP NEEDS TO BE REPLACED



shell systems

- EXTERIOR STEEL WINDOWS NOT
 INSULATED & DO NOT CLOSE PROPERLY
- CMU WALLS AT STAIRS ARE CRACKED



interior systems

 ONGOING CAPITAL IMPROVEMENT TO REPLACE DETENTION DOORS, FRAMES, HARDWARE, DOOR CONTROLS & CAMERAS



service systems

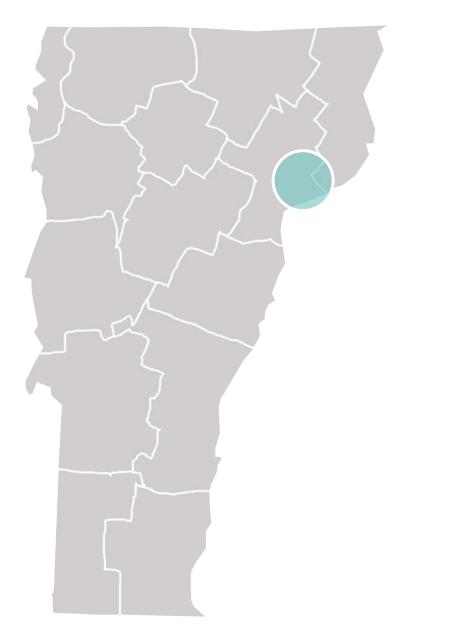
- SECTIONAL BOILER NO LONGER
 RELIABLE
 DUMENNO OVOTENALO AT
- PLUMBING SYSTEM IS AT CAPACTIY

Northern State Correctional Facility (NSCF)



EXISTING CONDITIONS

1266-1279 US ROUTE 5 **ST. JOHNSBURY**, VT 05819









- AUXILIARY BUILDING
 ADDITION 1990
- WOODSHEDS
 COMPLETED 2000





AREA

- 39,819 GSF
- 47 ACRES



POPULATION

- 219 BED CAPACITY
- ALL MALE FACILITY



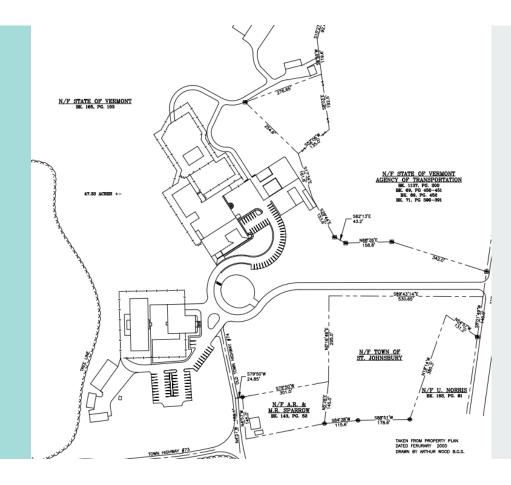
HOSPITAL AFFILIATES

NORTHEASTERN
 VERMONT REGIONAL
 HOSPITAL



- ST. JOHNSBURY
- POPULTION 7,157
 PEOPLE
- CALEDONIA COUNTY
- POPULATION 29,993
 PEOPLE

EXISTING CONDITIONS












Existing Conditions


Northeast Regional Correctional Complex (NERCF & CWCC)



















Existing Conditions

Northeast Regional Correctional Complex (NERCF & CWCC)







DEFERRED MAINTENANCE

Description	Deferred Maintenance	Scheduled (2021-2032)
Shell	\$266,800	\$184,270
Interior	\$85,149	\$177,547
Services	\$238,252	\$138,865
Equipment and Furnishings	\$77,475	\$120,945
Sitework	\$308,400	\$543,149



sitework systems

- SEASONAL WATER PONDING
- HEAVING CONCRETE



substructure systems

TUNNEL SYSTEM HAS CONSTANT WATER
 AND SEWAGE LEAKS



shell systems

- ROOF SYSTEM ON ADMINISTRATION AND CCWC SHOULD BE REPLACED
- WINDOW SYSTEM NEEDS TO BE REPLACED
- DETENTION WINDOWS IN OVERALL GOOD
 CONDITIOM
- B & C UNITS HAVE DETERIORATING BRICK VENEER



interior systems

- UNIT A TO REPLACE SHOWER
 FLOORS & WALLS WITH A
 SEAMLESS EPOXY FLOOR SYSTEM
- NO ADA COMPLIANCE

service systems

- LIMITED NUMBER OF CIRCUIT SPACES IN EXISTING PANELBOARDS
- FIRE ALARM SYSTEM HAS
 REACHED ITS END-OF-LIFE
- REPLACEMENT OF THE GENERATOR, FUEL TANKS, & TRANSFER SWITCH IS UNDER DESIGN
- NOTED PROBLEMS WITH SANITARY
 PIPING IN THE TUNNELS

Northeast Regional

Correctional Complex (NERCF & CWCC)



EXISTING CONDITIONS

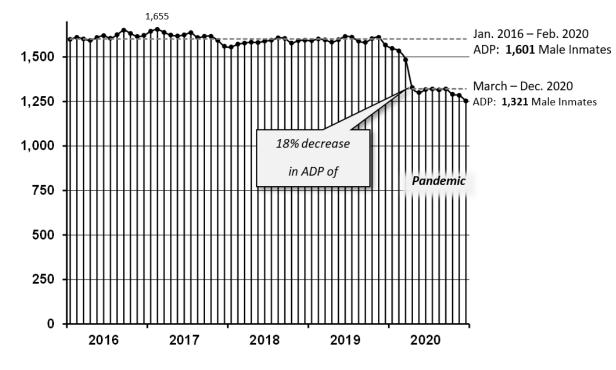
INMATE POPULATION PROFILE AND PROJECTIONS

Average Daily Population	Current Capacity	Projected Bed Needs
ADP for Past 10 Months March – December 2020 1,321 Male Inmates <u>+ 90</u> Female Inmates 1,411 Total Inmates Pre-Pandemic ADP Jan. 2016 – Feb. 2020 1,601 Male Inmates <u>+ 146</u> Female Inmates 1,747 Total Inmates	177 CRCF 118 MVRCF 219 NERCC (NERCF + CWCC) 433 NSCF 255 NWSCF + 377 SSCF 1,579 In-State Facilities + 350 Out-of-State Contract 1,929 Total Beds	 "80% Rule" = 2,184 Beds "85% Rule" = 2,055 Beds 2,055 – 2,184 Total Beds Pre-Pandemic ADP = 80 to 85% of total beds needed, to accommodate routine peaks in the population; and to provide sufficient capacity to separate genders, to separate inmates with different security requirements, and to allow for disciplinary or administrative segregation.

Comparison of ADP, Existing Capacity, and Projected Bed Needs

Male Inmates (2016 – 2020)

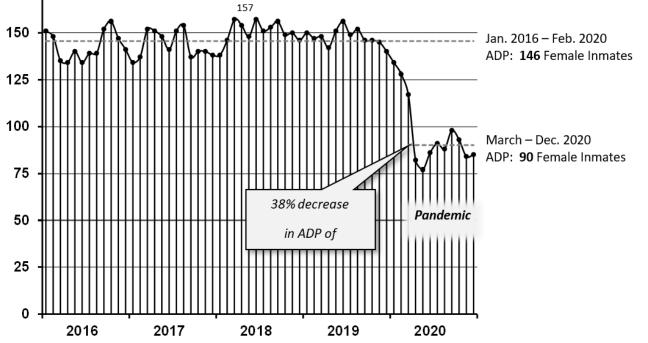
Includes male inmates at all facilities, in-state and out-of-state.



Month	2016	2017	2018	2019	2020
January	1,599	1,644	1,556	1,592	1,548
February	1,610	1,655	1,572	1,601	1,534
March	1,601	1,638	1,578	1,596	1,484
April	1,593	1,623	1,583	1,583	1,328
May	1,609	1,618	1,581	1,597	1,300
June	1,620	1,624	1,589	1,615	1,317
July	1,605	1,636	1,594	1,611	1,320
August	1,625	1,609	1,607	1,589	1,315
September	1,650	1,616	1,604	1,582	1,320
October	1,632	1,616	1,578	1,603	1,290
November	1,615	1,593	1,592	1,610	1,284
December	1,621	1,560	1,594	1,567	1,253
Annual ADP	1,615	1,619	1,586	1,595	1,356

Female Inmates (2016 – 2020)

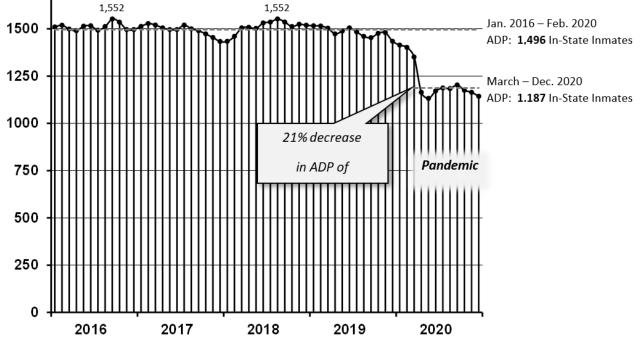
Includes female inmates at all facilities.



Month	2016	2017	2018	2019	2020
January	151	134	138	150	134
February	148	137	146	147	128
March	135	152	157	148	117
April	134	151	154	142	82
May	140	148	148	151	77
June	134	141	157	156	86
July	139	151	151	149	91
August	139	154	153	152	88
September	152	137	156	146	98
October	156	140	149	146	93
November	147	140	150	145	84
December	141	138	146	140	85
Annual ADP	143	144	150	148	97

In-State Inmates (2016 – 2020)

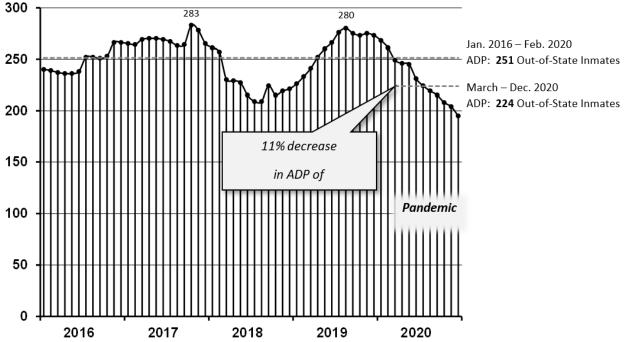
Includes all inmates at all in-state facilities.



Month	2016	2017	2018	2019	2020
January	1,510	1,513	1,434	1,516	1,414
February	1,519	1,528	1,460	1,515	1,402
March	1,499	1,520	1,505	1,503	1,351
April	1,490	1,505	1,508	1,473	1,164
May	1,514	1,496	1,502	1,488	1,132
June	1,516	1,496	1,531	1,505	1,171
July	1,493	1,520	1,536	1,484	1,187
August	1,512	1,500	1,552	1,460	1,184
September	1,552	1,490	1,536	1,453	1,203
October	1,535	1,473	1,512	1,476	1,175
November	1,496	1,454	1,524	1,480	1,164
December	1,496	1,433	1,519	1,434	1,143
Annual ADP	1,511	1,494	1,510	1,482	1,223

Out-of-State Inmates (2016 – 2020)

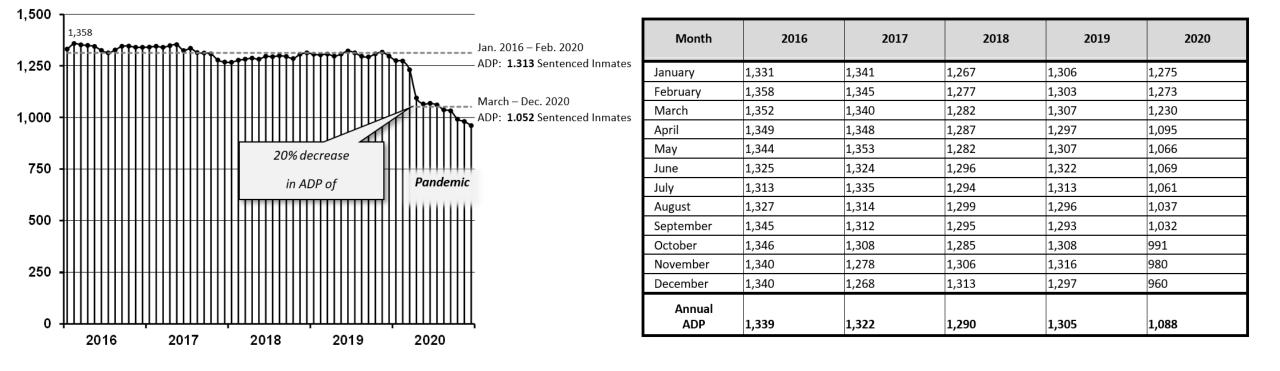
Includes all inmates held in Mississippi.



Month	2016	2017	2018	2019	2020
January	240	265	261	226	268
February	239	264	257	233	261
March	237	269	230	241	249
April	236	270	229	252	246
May	236	270	227	260	245
June	238	269	215	266	231
July	252	267	209	276	224
August	252	263	209	280	219
September	251	264	224	275	215
October	253	283	215	273	208
November	266	278	219	275	204
December	266	265	221	273	195
Annual ADP	247	269	226	261	230

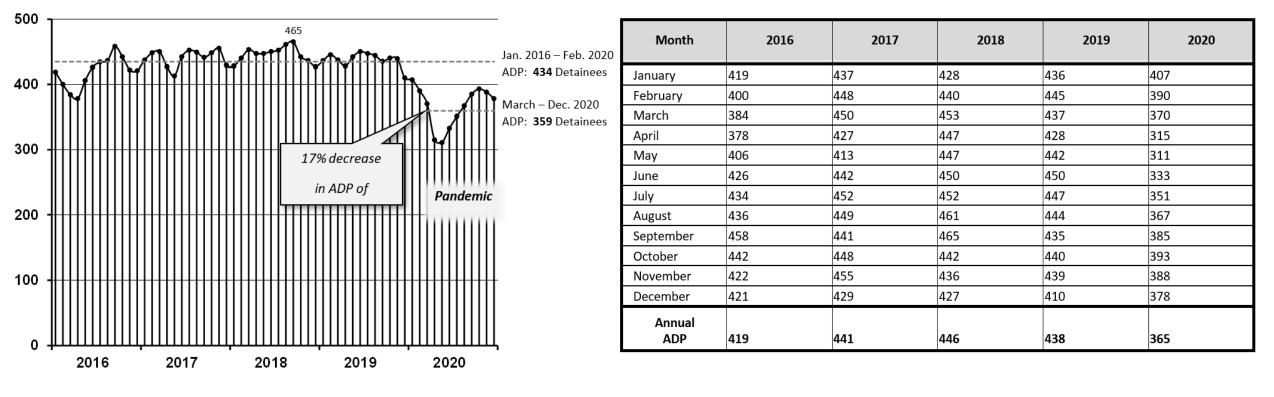
Sentenced Inmates (2016 – 2020)

Includes all inmates at all facilities, in-state and out-of-state.



Detainees Inmates (2016 – 2020)

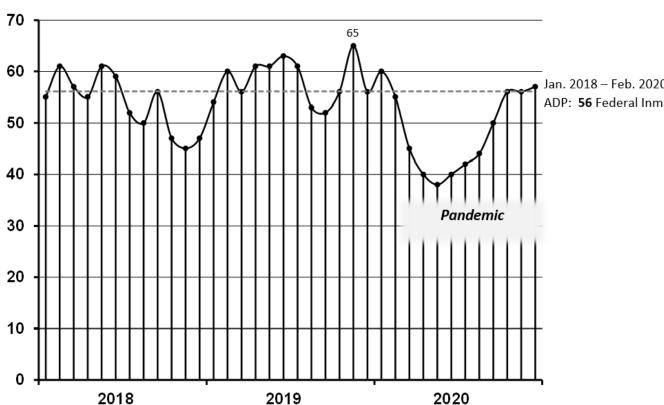
Includes all detainees at all facilities, including State detainees and Federal inmates.



Federal Inmates (2018 – 2020)

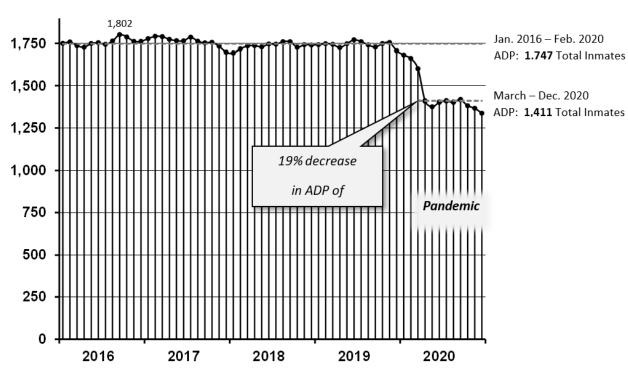
Includes all federal inmates at all facilities.

	Month	2018	2019	2020
	January	55	54	60
020	February	61	60	55
nmates	March	57	56	45
	April	55	61	40
	May	61	61	38
	June	59	63	40
	July	52	61	42
	August	50	53	44
	September	56	52	50
	October	47	56	56
	November	45	65	56
	December	47	56	57
	Annual ADP	54	58	48



All Inmates (2016 – 2020)

Includes all inmates at all facilities, in-state and out-of-state.



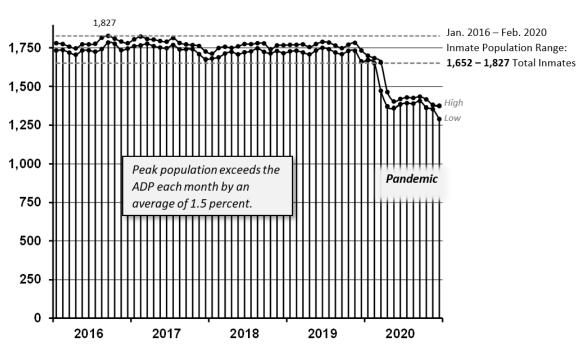
Month	2016	2017	2018	2019	2020
January	1,750	1,778	1,694	1,742	1,682
February	1,758	1,792	1,718	1,748	1,662
March	1,736	1,790	1,735	1,744	1,601
April	1,727	1,774	1,737	1,725	1,410
May	1,749	1,766	1,729	1,748	1,377
June	1,754	1,765	1,746	1,771	1,403
July	1,744	1,787	1,745	1,760	1,411
August	1,764	1,763	1,760	1,741	1,403
September	1,802	1,753	1,760	1,728	1,418
October	1,788	1,756	1,727	1,749	1,383
November	1,762	1,733	1,742	1,755	1,368
December	1,762	1,698	1,740	1,707	1,338
Annual ADP	1,758	1,763	1,736	1,743	1,453

POPULATION



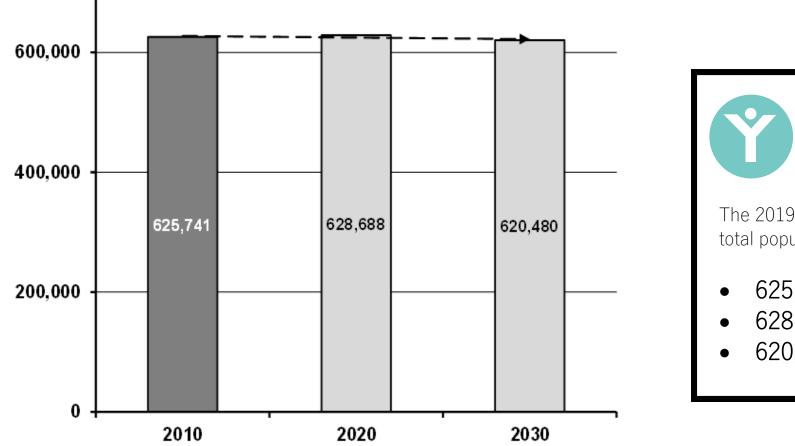
High / Low Inmate Population Range (2016 – 2020)

Includes all inmates at all facilities, in-state and out-of-state.



Month	2016	2017	2018	2019	2020
January	1,732 – 1,780	1,760 – 1,805	1,680 – 1,711	1,726 – 1,769	1,671 – 1,698
February	1,735 – 1,774	1,765 – 1,823	1,687 – 1,748	1,730 – 1,769	1,652 – 1,682
March	1,718 – 1,757	1,776 – 1,807	1,712 – 1,756	1,719 – 1,772	1,471 – 1,656
April	1,704 – 1,746	1,760 – 1,803	1,723 – 1,749	1,707 – 1,754	1,370 – 1,463
May	1,732 – 1,772	1,751 – 1,794	1,707 – 1,759	1,732 – 1,774	1,360 - 1,402
June	1,733 – 1,772	1,747 – 1,789	1,720 - 1,774	1,749 – 1,788	1,384 - 1,418
July	1,724 – 1,776	1,768 – 1,813	1,726 – 1,773	1,740 - 1,784	1,391 – 1,428
August	1,741 – 1,815	1,739 – 1,781	1,746 – 1,779	1,719 – 1,764	1,388 – 1,425
September	1,784 - 1,827	1,740 – 1,772	1,723 – 1,778	1,708 - 1,747	1,405 – 1,433
October	1,776 – 1,809	1,740 – 1,767	1,713 - 1,740	1,729 – 1,770	1,363 - 1,415
November	1,734 – 1,790	1,708 – 1,761	1,728 – 1,765	1,730 - 1,782	1,354 – 1,380
December	1,745 – 1,780	1,675 – 1,725	1,714 – 1,766	1,661 – 1,732	1,290 – 1,374
Annual ADP	1,704 – 1,827	1,675 – 1,823	1,680 – 1,779	1,661 – 1,788	1,290 – 1,698

Vermont's Total State Population (2010 – 2030)



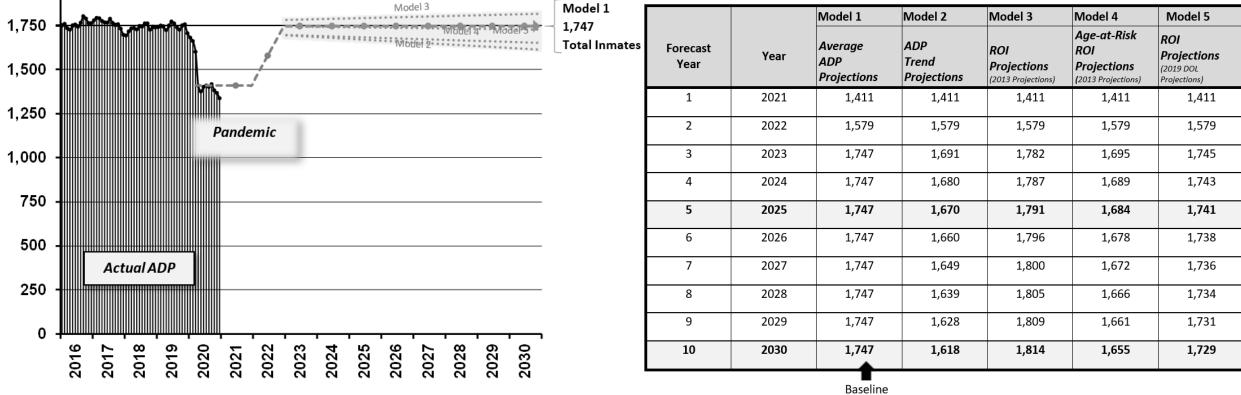
The 2019 projections estimated that Vermont's total population will remain stable, with:

- 625,741 people in the 2010 Census
- 628,688 people in 2020
- 620,480 people in 2030

[1] Vermont Economic and Demographic Profile Series 2019, by the Vermont Department of Labor, Economic and Labor Market Information Division, page 2.







ADP



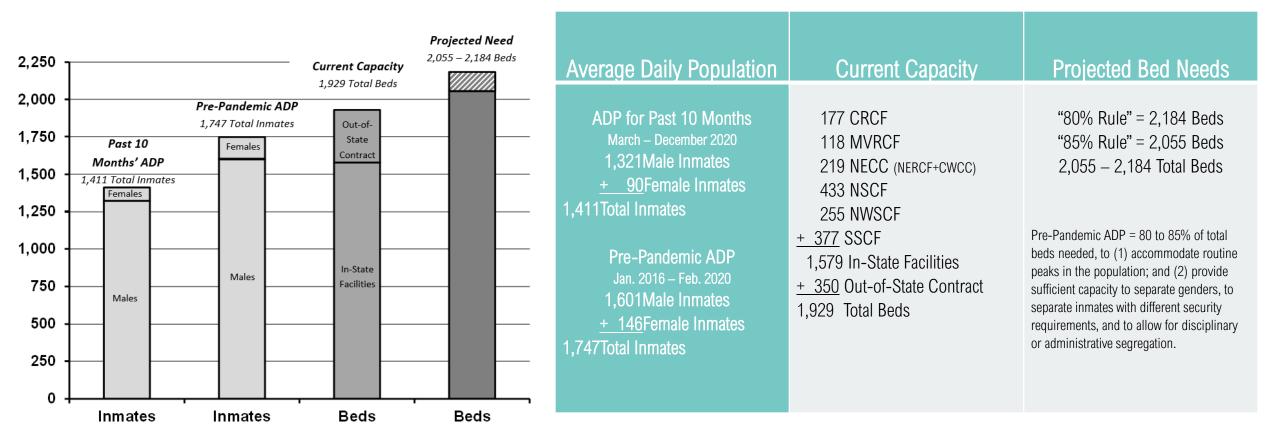
Existing Facilities (current)

Facility	Abbrev.	Location	Capacity
In-State Correctional Facilities			
Chittenden Regional Correctional Facility	CRCF	South Burlington	177
Marble Valley Regional Correctional Facility	MVRCF	Rutland	118
Northeast Regional Correctional Complex (NERCF + CWCC)	NERCC	St. Johnsbury	219
Northern State Correctional Facility	NSCF	Newport	433
Northwest State Correctional Facility	NWSCF	Swanton	255
Southern State Correctional Facility	SSCF	Springfield	377
Total In-State			1,579
Out-of-State Contract Capacity			
Tallahatchie County Correctional Facility	TCCF	Tallahatchie, MS	350
Total Capacity (In-State + Out-of-State)	•	•	1,929

The graph and chart provide a side-by-side comparison of:

- The system-wide ADP before and since the pandemic.
- The current correctional system's capacity
- The bed needs projections

Inmate Population, Existing Capacity, and **Projected Bed Needs**



Vermont Department of Corrections Adult Facilities by Location and Capacity

Name	Location	Capacity	Gender
Northern State Correctional Facility (NSCF)	Newport	433	Male
Chittenden Regional Correctional Facility (CRCF)	South Burlington	177	Female
Marble Valley Regional Correctional Facility (MVRCF)	Rutland	118	Male
Northeast Correctional Complex (NECC)	St. Johnsbury	219	Male
Northwest State Correctional Facility (NWSCF)	Swanton	255	Male
Southern State Correctional Facility (SSCF)	Springfield	377	Male

OPERATIONAL ASSESSMENT

The VDOC total offender in-state capacity is 1,579.

Core Civic is currently contracted by VDOC to house up to an additional 350 offenders out of state at the Tallahatchie County Correctional Facility (TCCF) in Tallahatchie, Mississippi. Therefore, the total VDOC adult system capacity is 1,929. Each facility has its own independent operating budget as part of a larger overall facility and agency budget.

Adult Facility Operating Budgets

Facility	CRCF	MVRCF	NECC	NWSCF	NSCF	SSCF	Total
FY21 Budget	\$11,135,791	\$8,324,127	\$11,724,273	\$13,878,992	\$14,490,097	\$16,989,471	\$76,542,751
Out-of-State Housing							\$5,640,604
Total							\$82,183,355
Capacity	177	118	219	255	433	377	1,579
Per Diem	\$172	\$193	\$147	\$149	\$92	\$123	\$133
FY21 Per Capita (Est)	\$62,914	\$70,543	\$53,535	\$54,427	\$33,464	\$45,065	\$48,475

Operating Budget with Group Categories

Facility	CRCF	MVRCF	NECC	NSCF	NWSCF	SSCF	Total
Wages/Salaries/Benefits	\$9,762,983.00	\$7,245,437.00	\$9,721,655.00	\$11,755,847.00	\$11,983,156.00	\$14,122,653.00	\$64,591,731.00
Property and Maintenance	\$102,000.00	\$93,100.00	\$110,700.00	\$267,605.00	\$344,401.00	\$389,035.00	\$1,306,841.00
Travel	\$21,500.00	\$13,000.00	\$5,200.00	\$5,500.00	\$24,057.00	\$21,294.00	\$90,551.00
Food	\$280,000.00	\$235,000.00	\$390,000.00	\$535,000.00	\$326,657.00	\$500,000.00	\$2,266,657.00
Equipment	\$11,000.00	\$24,000.00	\$20,500.00	\$24,000.00	\$35,121.00	\$51,700.00	\$166,321.00
Supplies	\$439,967.00	\$305,250.00	\$466,750.00	\$823,500.00	\$477,379.00	\$787,355.00	\$3,300,201.00
IT/Telecom	\$26,000.00	\$15,500.00	\$26,900.00	\$27,100.00	\$18,485.00	\$70,270.00	\$184,255.00
Other Operating Expenses	\$112,300.00	\$36,500.00	\$44,800.00	\$194,101.00	\$125,410.00	\$195,324.00	\$708,435.00
Other Purchased Services	\$12,600.00	\$11,900.00	\$16,550.00	\$22,905.00	\$19,028.00	\$21,574.00	\$104,557.00
Rental Property Total	\$320,941.00	\$320,390.00	\$838,918.00	\$783,839.00	\$467,237.00	\$741,461.00	\$3,472,786.00
Rental Other Total	\$46,500.00	\$24,050.00	\$82,300.00	\$50,700.00	\$58,061.00	\$88,805.00	\$350,416.00
Facility Total	\$11,135,791.00	\$8,324,127.00	\$11,724,273.00	\$14,490,097.00	\$13,878,992.00	\$16,989,471.00	\$76,542,751.00
CoreCivic (out-of-state housing)							\$5,640,604.00
Total							\$82,183,355.00

In FY21 \$76,542,751 has been appropriated for the operation of the six adult facilities. The budget is predicated on an assumed capacity of 1,579 beds. In addition, there is \$5,640,604 that has been appropriated for housing up to 206 additional VDOC offenders in Tallahatchie, MS.

Facility Operating Cost

Facility	MVRCF	CRCF	NECC	NWSCF	NSCF	SSCF	Total
FY21 Budget	\$8,324,127	\$11,135,791	\$11,724,273	\$13,878,992	\$14,490,097	\$16,989,471	\$76,542,751
Operational Cost Rank	6	5	4	3	2	1	

Facility Per Diem and Per Capita Cost

Facility	NSCF	SSCF	NECC	NWSCF	CRCF	MVRCF
FY21 Budget	\$14,490,097	\$16,989,471	\$11,724,273	\$13,878,992	\$11,135,791	\$8,324,127
Per Diem/Per Capita Rank	6	5	4	3	2	1
Capacity	433	377	219	255	177	118
Per Diem	\$92	\$123	\$147	\$149	\$172	\$193
FY21 Per Capita (Est)	\$33,464	\$45,065	\$53,535	\$54,427	\$62,914	\$70,543

Facility Staff-to-Offender Ratio^[6]

Facility	NSCF	SSCF	MVRCF	NECC	NWSCF	CRCF
Staff Efficiency Rank	6	5	4	3	2	1
Total Security Staff	104	118	55	76	98	85
Total Staff	137	154	78	107	138	120
Security Staff/Offender Ratio	1/3.86	1/3.01	1/2.35	1/2.26	1/2.15	1/1.56
FY20 ADP	401	355	129	164	211	133

FY21 to FY20 Comparison^[8]

Facility	CRCF	MVRCF	NECC	NSCF	NWSCF	SSCF	Total
FY20 Operational Costs	\$9,436,019.00	\$7,780,642.00	\$11,453,700.00	\$14,045,051.00	\$13,211,003.00	\$16,503,585.00	\$72,430,000.00
FY20 Healthcare Costs	\$2,376,939.00	\$2,305,452.00	\$2,930,962.00	\$7,148,688.00	\$3,770,933.00	\$6,344,461.00	\$24,877,435.00
FY20 Other Costs	\$1,413,759.00	\$1,371,240.00	\$1,743,282.00	\$4,262,538.00	\$2,242,882.00	\$3,773,569.00	\$14,807,270.00
FY20 Total	\$13,226,717.00	\$11,457,334.00	\$16,127,944.00	\$25,456,277.00	\$19,224,818.00	\$26,621,615.00	\$112,114,705.00
FY20 Per Capita	\$99,449.00	\$88,816.54	\$98,341.12	\$63,481.99	\$91,112.88	\$74,990.46	\$80,484.35
FY20 Per Diem	\$272.46	\$243.33	\$269.43	\$173.92	\$249.62	\$205.45	\$220.51
FY20 Bed Capacity	177	118	219	433	255	377	1,579
FY20 ADP	133	129	164	401	211	355	1393
FY20 Bed Utililization	-44	11	-55	-32	-44	-22	-186
FY20 % Beds Utilized (+/-)	-24.86%	9.32%	-25.11%	-7.39%	-17.25%	-5.84%	-11.78%
FY20 Rank	1	4	2	6	3	5	
FY21 Rank Est.	2	1	4	6	3	5	

Program	EBP	Gen. Based	Cognitive	Housing	Educational	Employ.	Family	MH/Med/SA
Thinking for a Change	х	x	x					
TCU Motivational Interviewing	x	x	x					
Criminal Conduct and Sub. Abuse		x	x					x
Charting a New Course		x	x					
Aggression Interruption		x	x					
Cognitive Behavioral Intervention-SA	x	x	x					x
Cognitive Behavioral Intervention-SO	х	x	x					
ACTV-Domestic Violence/Beyond DV	x	x	x				x	
Community High School of Vermont		x			x	х		
Vermont Correctional Industries		x				x		
Prevent Child Abuse		м					х	
Kids Apart		w					x	
DIVAS		w					х	x
Vermont Works for Women		w				x		
Phoenix House of New England	х	w	х					x
Mercy Connections		w					х	

Program Inventory

Legend

- EBP Evidence Based Practice
- MH Mental Health Support
- Med Medical Support
- SA Substance Abuse Treatment or Education

Part 2 Conceptual Plan for Expansion/ Modernization

Next Steps

Utah State Correctional Facility

AF

San Mateo, CA Reentry, Programs, Reunification

1sl-