

VERMONT AGENCY OF TRANSPORTATION

FY2020 Budget

House Appropriations Committee

Joe Flynn, Secretary of Transportation February 15, 2019





FY2020 Budget Overview

	FY 2019	FY 2020	Increase	Percent
Fund Source	AS PASSED	GOVREC	(Decrease)	Change
STATE (TFund)	251,072,742	258,079,167	7,006,425	2.8%
FEDERAL	318,917,135	321,646,228	2,729,093	0.9%
LOCAL/OTHER	4,604,357	4,371,911	(232,446)	(5.0%)
TIB FUND	13,202,337	13,297,387	95,050	0.7%
GO BONDS	2,400,000	0	(2,400,000)	(100.0%)
CENTRAL GARAGE FUND	20,684,524	20,151,942	(532,582)	(2.6%)
TOTAL	610,881,095	617,546,635	6,665,540	1.1%

V Irans

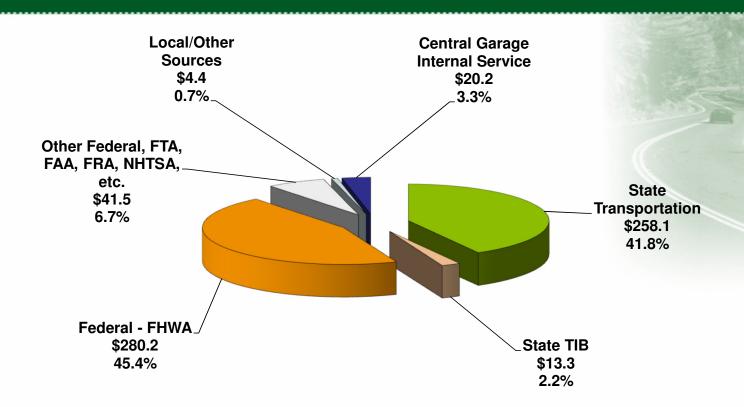


Five Year Budget History





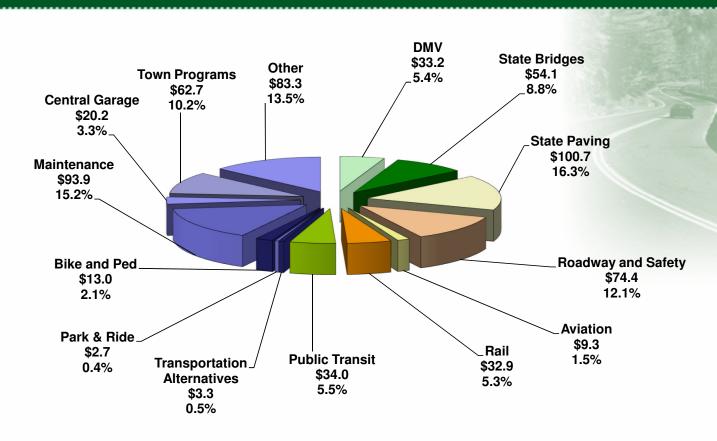
Transportation Funding Sources FY2020 \$617.6M Total (\$ millions)







FY2020 Draft Transportation Budget Expenditure Plan \$617.6M Total (\$ millions)







Grow Vermont's Economy

- Vermont's economy relies on a multi-modal transportation system in good repair
- \$617M budget supports thousands of jobs
- \$9.4M investment in western corridor rail
- \$17.2M for Airport improvements
 - Includes FAA direct funding to Burlington International Airport
- Includes funding for several projects to improve downtowns
- Funds several CIRC Alternatives projects
- \$8M investment in protecting Lake Champlain and other waterways
 - \$2.9M in Municipal Mitigation Assistance Program
 - \$5M estimated for stormwater improvements in VTrans' projects
- \$1.5M for Electric Vehicle (EV) Incentives
 - Eligibility based on income
 - Language authorizing program included in Appropriations and Transportation Bills





Protecting Vulnerable Populations Providing Transportation Choices

- \$34M in Public Transit
 - Excludes FTA direct to Green Mountain Transportation Authority
- \$9.3M for Aviation
 - Excludes FAA direct to Burlington International and their local match
- \$32.9M for Rail
- \$2.7M for Park & Rides
- \$13M for Bicycle and Pedestrian facilities





Making Vermont Affordable

- Includes no proposed bonding, fee or revenue increases
 - Budget balanced to January consensus forecast
- Performance Section
 - Focus on continuous improvement LEAN and Business Process Management
- Asset Management
 - Data-driven decisions consistent with defined performance objectives
 - Utilize available funding strategically and efficiently
 - Making the right investment at the right time
 - Preservation first not worst first





2020 Budget – State Funds (TF + TIB)

- Total of \$258.1M Transportation Fund (TF)
 - Increase of \$7M over FY2019 As Passed
- Total of \$13.3M Transportation Infrastructure Bond (TIB) Fund
 - -Increase of \$100K over FY19 As Passed
- Includes no proposed bonding, fee or revenue increases





Federal Funding

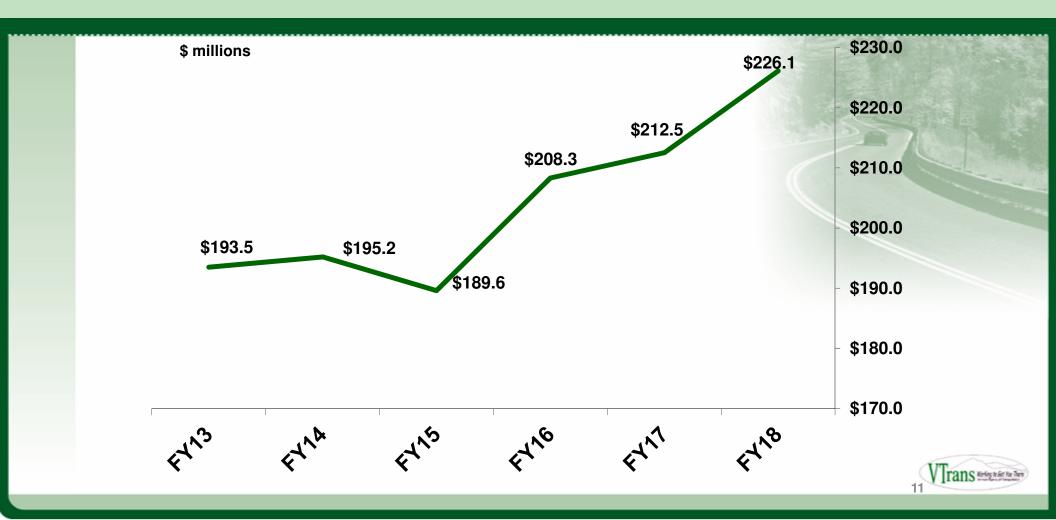
- ➤ Fixing America's Surface Transportation Act FAST Act has increased annual FHWA funding by approximately \$20M over previous levels through FFY2020 (FFY2018 FHWA funding was a record \$226M)
- > VTrans continues to benefit from Federal competitive grants
 - USDOT grants for rail projects ongoing
 - TIGER VII (Transportation Investment Generating Economic Recovery) \$10M Federal funds
 - BUILD (Better Utilizing Investments to Leverage Development) grant \$20M Federal funds
 - CRISI (Consolidated Rail Infrastructure and Safety Improvement) \$2.1M matched with \$2.5M NECR funding
 - FTA LowNo (Low or No Emissions Bus Grant) awarded for two electric buses \$410K
- Application planned for INFRA grant
 - I-89 corridor improvements
 - \$106M+ application: \$64M INFRA; \$21M FHWA formula; \$21M State (TIB bonds)

rans Herisg to dee Har There

- Authorized by Legislature in last year's Transportation Billo



FHWA Funds (Obligation Limit) History





Budget Pressures/New Programs

- \$6.9M increase in salaries and benefits
 - \$2.5M increase in retirement (+20%)
- \$1.4M salt cost increase based on 3-year average usage and 15% cost increase
- \$750K increase in Statewide cost allocations
 - Insurance, fee for space, workers comp, DHR, ADS, etc.
- \$2M allocation for DMV IT systems (FY2019 was \$1.65M)
- \$300K for 3 to 4 new EV fast charging stations
- \$200K for opioid treatment transportation
 - A recommendation of Opioid Coordination Council



A	В	С	D	E	F	G	н	
Fiscal Year 2020	Budget Devel	opment Form	- Agency of T	ransportation				
1	Dauget Devel		rigency or i					
2	Transp \$\$	TIB \$\$	Federal \$\$	Local \$\$	InterDept.\$\$	GO BONDS\$\$	All other \$\$	Total \$\$ Change
3 Agency of Transportation FY 2019 Appropriation	251,072,742	13,202,337	318,917,135	2,131,800	1,053,100	2,400,000	22,103,981	610,881,095
4 TOTAL INCREASES/DECREASES	7,006,425	95,050	2,729,093	(989,704)	736,715	(2,400,000)	(512,039)	6,665,540
5 Agency of Transportation FY 2020 Governor Recommend	258,079,167	13,297,387	321,646,228	1,142,096	1,789,815	0	21,591,942	617,546,635
6 Agency of Transportation Summary: FY 2019 Appropriation As Passed	251,072,742	13,202,337	318,917,135	2,131,800	1,053,100	2,400,000	22,103,981	610,881,095
7 Salaries and Wages	2,624,813	0	(20,000)	0	0	0	133,927	2,738,740
8 Fringe Benefits	(173,637)	(275,600)	4,485,356	15,230	10,200	0	113,294	4,174,843
9 Contractual & 3rd Party Services	1,792,213	201,837	(2,731,477)	(73,944)	256,585	0	0	(554,786)
10 Per Diem and Other Personal Services	17,000	0	0	0	0	0	0	17,000
11 Personal Services Subtotal	4,260,389	(73,763)	1,733,879	(58,714)	266,785	0	247,221	6,375,797
12 Equipment	(73,300)	0	213,271	0	3,025	0	(744,467)	(601,471)
13 IT/Telecom Services and Equipment	948,743	0	(390,187)	0	0	0	40,738	599,294
14 Other Operating Expenses	155,100	0	62	0	0	0	(5,870)	149,292
15 Other Purchased Services (Includes Amtrak service)	(593,537)	(7,551)	(658,879)	234	2,000	0	(118,140)	(1,375,873)
16 Property and Maintenance (reflects project activity)	6,365,167	632,579	11,137,287	(412,480)	474,405	0	(87,864)	18,109,094
17 Rental Other	(8,729,622)	(1,455,715)	346,782	1,047	0	0	2,300	(9,835,208)
18 Rental Property	180,607	0	(18,176)	0	0	0	0	162,431
19 Supplies	2,977,142	0	27,561	87	0	0	134,000	3,138,790
20 Travel	(105,914)	(500)	12,856	0	(9,500)	0	(500)	(103,558)
21 Repair & Maintenance Services	35,714	0	(76,414)	0	0	0	0	(40,700)
22 Rentals	55,000	0	0	0	0	0	0	55,000
23 Operating Subtotal	1,238,167	(831,187)	10,618,770	(411,112)	469,930	0	(779,803)	10,257,091
24 Grants Subtotal	1,530,936	1,000,000	(9,598,949)		0	(2,400,000)	20,543	(9,967,348)
25 Subtotal of increases/decreases	7,029,492	95,050	2,753,700	(989,704)	736,715	(2,400,000)	(512,039)	6,665,540
Agency of Transportation Summary: FY 2020 Governor Recommend	258,079,167	13,297,387	321,646,228	1,142,096	1,789,815	0	21,591,942	617,546,635
28 FY19 = 1273 positions, FY20 = 1273 positions								
20								
30 Comments:								
31 Salaries and Wages: Assumes approx. 3% vacancy savings	I							
32 Fringe Benefits: Significant increase in retirement rates: \$2.5M impact.								
33 Contractual & 3rd Party Services: Reflects project activity								
	ormula) and pla	anned increase	e in Maintenand	ce (+\$185K) to	reflect average	e investment o	ver several ve	ears.
Equipment: Decrease in Central Garage (reduced by \$1M below statutory formula) and planned increase in Maintenance (+\$185K) to reflect average investment over several years. IT/Telecom Services and Equipment: Reflects significant year over year increase in ADS allocated costs.								

- Other Operating Expenses: Increased credit card processing costs at DMV no longer passed on to customers.
- Other Purchased Services: Reflects reduced insurance, telecom, and advertising costs.
- Property and Maintenance: This line item is driven primarily by project activity, and the IDIQ shift mentioned above.
- Rental Other: Change to Indefinite Delivery/Indefinite IDIQ contracting shifted this expenditure from this line item to Property and Maintenance.
- Rental Property: Office rent estimates are based on previous costs for National Life space, which increase by 3% annually.
- 41 Supplies: Reflects increased useage and costs of road salt.
- 42 Travel: Reducing/managing travel remains a priority.



Finance & Administration - \$15.5M



- Increase of \$841,155 (5.7%)
- Transferred 3 positions within VTrans
 - (1) Improve Safety Programs and employee development
 - (2) Centralizes construction inspection contract oversight and payment processing in Contract Administration

	A	В	C	υ	E	F	G	Н	ı
1	Fiscal Year 2020	Budget Devel	opment Form	- Agency of T	ransportation	1			
2		Transp \$\$	TIB \$\$	Federal \$\$	Local \$\$	InterDept.\$\$	GO BONDS\$\$	All other \$\$	Total \$\$ Change
46	Finance & Administration (8100000100): FY 2019 Appropriation As Passed	13,637,714		1,018,200					14,655,914
47	Salaries and Wages	370,834		(20,000)					350,834
48	Fringe Benefits	353,536		(54,000)					299,536
49	Contractual & 3rd Party Services	93,250		(83,500)					9,750
50	Per Diem and Other Personal Services	15,000		0					15,000
51	Personal Services Subtotal	832,620		(157,500)					675,120
52	Equipment	(33,872)		2,000					(31,872)
53	IT/Telecom Services and Equipment	125,295		3,500					128,795
54	Other Operating Expenses	(12,433)		0					(12,433)
55	Other Purchased Services	(32,577)		(17,400)					(49,977)
56	Property and Maintenance	4,500		1,500					6,000
57	Rental Other	9,500		(1,000)					8,500
58	Rental Property	101,572		0					101,572
59	Supplies	22,300		3,500					25,800
60	Travel	(9,100)		9,200					100
61	Repair & Maintenance Services	(19,650)		9,200					(10,450)
62	Rentals	0		0					0
63	Operating Subtotal	155,535		10,500					166,035
64	Grants	0		0					0
65	Grants Subtotal	0		0					0
66	Subtotal of increases/decreases	988,155		(147,000)					841,155
67	Finance and Administration: FY 2020 Governor Recommend	14,625,869		871,200					15,497,069
68	The Figure and Administration Division assemble comment for and comment	:		- \/T/		The Division			
69	The Finance and Administration Division provides support for and commu								
70	resources, and to improve the Agency's business practices to meet the								
71	Administration, Budget and Financial Operations, Performance, Civil Rights a	and Labor Com	pliance, and t	he VTrans Trair	ning Center (V	TTC) which in	cludes VTrans	Safety Officer	
72									
73	FY19 = 119 positions, FY20 = 122 positions (positions transferred from within	AOT)							
74		•							
75	Comments:								
76	IT/Telecom Services and Equipment: Reflects increase in ADS staff billings	s. etc.			•	•	•	•	
77	Rental Property: Reflects increased office rental costs and change in allocat	tion methodolo	gy. Office rent	now allocated	by appropriati	on staff counts	S.		
78									
_						+	+		



Aviation - \$9.3M

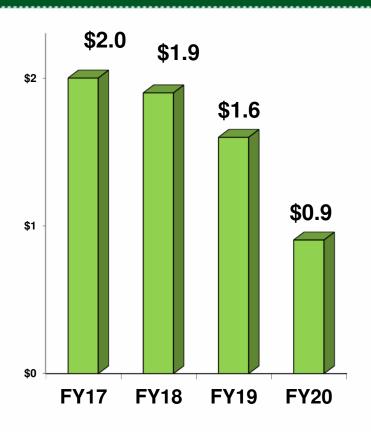


- \$4.5M decrease (-32.3%)
- Decrease is entirely FAA funds
 - Program was driven by FAA Airport
 Improvement Program (AIP) projects in recent years
- BTV support capped at \$500K
- Highgate runway (PE) and fencing
- Morrisville-Stowe taxiway and safety improvements
- Coventry and Springfield avigation easements

	A	В	С	D	E	F	G	Н	l l
1	Fiscal Year 2020 I	Budget Devel	opment Form	ı - Agency of T	ransportation	1			
2		Transp \$\$	TIB \$\$	Federal \$\$	Local \$\$	InterDept.\$\$	GO BONDS\$\$	All other \$\$	Total \$\$ Change
81	Aviation (8100000200): FY 2019 Appropriation As Passed	4,628,763		9,171,000					13,799,763
82	Salaries and Wages	57,321		0					57,321
	Fringe Benefits	122,901		(12,000)					110,901
84	Contractual & 3rd Party Services	616,134		(2,233,299)					(1,617,165)
	Per Diem and Other Personal Services	0		0					0
86	Personal Services Subtotal	796,356		(2,245,299)					(1,448,943)
87	Equipment	8,610		0					8.610
	IT/Telecom Services and Equipment	18,436		0					18,436
	Other Operating Expenses	2,871		0					2,871
90	Other Purchased Services	(21,054)		0					(21,054)
91	Property and Maintenance	(692,562)		(2,430,201)					(3,122,763)
	Rental Other	18,000		0					18,000
93	Rental Property	39,116		0					39,116
	Supplies	50,300		0					50,300
95	Travel	50		0					50
96	Repair & Maintenance Services	250		0					250
	Rentals	0		0					0
98	Operating Subtotal	(575,983)		(2,430,201)					(3,006,184)
99	Grants	0		0					0
100	Grants Subtotal	0		0					0
101	Subtotal of increases/decreases	220,373		(4,675,500)					(4,455,127)
102	Aviation: FY 2020 Governor Recommend	4,849,136		4,495,500					9,344,636
103									
104	The Aviation Program provides a safe environment for users of the system, pr	reserving the a	viation infrast	tructure, promot	ting aviation-re	elated activities	s and education	n programs, a	nd expanding
105	travel opportunities at the 16 public use airports located throughout Vermont.	_							
106									
107	FY19 = 15 positions, FY20 = 16 positions								
108	1110 - 10 positions, 1120 - 10 positions								
	Comments:								
109	comments.								
110									
	Contractual & 3rd Party Services: Reflects project activity								
112	Property and Maintenance - Decrease reflects project activity								
113									
	'	'		1	'	•	'	•	



Transportation Buildings - \$907,746

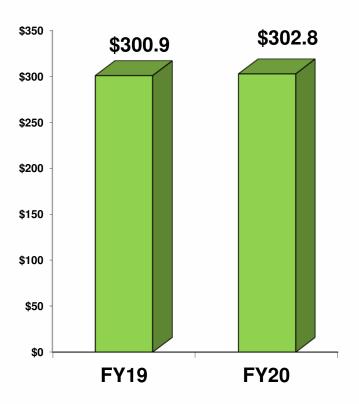


- \$670,000 decrease (-42.5%)
- Reflects completion of White River (District 4) project
- Construction at St. Albans 10-Bay Garage
- Plans for Island Pond salt shed

A	В	С	D	E	F	G	Н	1
Fiscal Year 2020	Budget Deve	opment Form	- Agency of T	ransportation				
		•						
2	Transp \$\$	TIB \$\$	Federal \$\$	Local \$\$	InterDept.\$\$	GO BONDS\$\$	All other \$\$	Total \$\$ Change
115 Transportation Buildings (8100000700): FY 2019 Appropriation As Passed	1,578,050							1,578,050
116 Salaries and Wages	0							0
117 Fringe Benefits	0							0
118 Contractual & 3rd Party Services	0							0
119 Per Diem and Other Personal Services	0							0
120 Personal Services Subtotal	0							0
121 Equipment	0							0
122 IT/Telecom Services and Equipment	0							0
123 Other Operating Expenses	0							0
124 Other Purchased Services	0							0
125 Property and Maintenance	(670,304)							(670,304)
126 Rental Other	0							0
127 Rental Property	0							0
128 Supplies	0							0
129 Travel	0							0
130 Repair & Maintenance Services	0							0
131 Rentals	0							0
Operating Subtotal	(670,304)							(670,304)
133 Grants	0							0
134 Grants Subtotal	0							0
135 Subtotal of increases/decreases	(670,304)							(670,304)
136 Transportation Buildings: FY 2020 Governor Recommend	907,746							907,746
137								
138 The Transportation Buildings Program covers all activities related to the reco	nstruction and	improvement	of new constru	ction of Transp	ortation faciliti	es statewide.		
139								
140 Comments: Reflects completion of White River facility								
141								



Program Development Total - \$302.8M



- Increase of \$1.9M (0.6%)
- Highway Programs are funded in Program Development
- Individual slides for each program follow



Program Development by Program

PROGRAM DEVELOPMENT

Paving
Interstate Bridge
State Highway Bridge
Roadway
Traffic & Safety
Park & Ride
Bike & Pedestrian Facilities
Transportation Alternatives
Multi-Modal Facilities
Program Development Administration
Total Program Development

TOTAL BUDGET COMPARISON FY20 GOVREC vs FY19 AS PASSED CHANGE CHANGE FY2019 FY2020 AS PASSED GOV REC INC/(DEC) (3,517,154) -3.4% 104,199,583 100,682,429 24,543,000 30,831,313 6,288,313 25.6% 57,636,326 54,100,006 (3,536,320)-6.1% 51,972,218 53,679,614 1,707,396 3.3% 21,515,547 20,745,379 (770, 168)-3.6% 3,807,556 2,651,588 (1,155,968)-30.4% 10,866,048 13,040,923 2,174,875 20.0% 3,600,875 3,268,618 (332, 257)-9.2% 23,817,481 22.748.320 1,069,161 4.7% 0.6% 300,889,473 302,817,351 1,927,878



A	В	C	D	E	F	G	н	1	
Fiscal Year 2020	Budget Devel	opment Form	- Agency of Tr	ansportation				·	
1 13041 1641 2020	Daaget Devel	opinicine i orini	/ igency or it	unsportation					
2	Transp \$\$	TIB \$\$	Federal \$\$	Local \$\$	InterDept.\$\$	GO BONDS\$\$	All other \$\$	Total \$\$ Change	
Program Development (8100001100): FY 2019 Appropriation As Passed	42,549,882	11.894.706	244,766,072	1,439,468	239.345		1 1 1	300.889.473	
143 Salaries and Wages	(336,893)	0	0	0	0			(336,893)	
Fringe Benefits	(2,714,662)	(320,000)	3,429,460	0	0			394,798	
Contractual & 3rd Party Services	1,904,300	489,000	266,450	0	191,790			2,851,540	
146 Per Diem and Other Personal Services	0	0	0	0	0			0	
147 Personal Services Subtotal	(1,147,255)	169,000	3,695,910	0	191,790			2,909,445	
148 Equipment	(77,050)	0	105,000	0	0			27,950	
149 IT/Telecom Services and Equipment	208,050	0	(402,000)	0	0			(193,950)	
150 Other Operating Expenses	(32,177)	0	0	0	0			(32,177)	
151 Other Purchased Services 152 Property and Maintenance	(134,489) 6.622,392	(7,500) 235.366	(645,500) 9,451,880	(790,161)	(239,345)			(787,489) 15,280,132	
153 Rental Other	(7.636.000)	(1.456.000)	9,451,880	(790,161)	(239,345 <u>)</u>			(8,120,000)	
153 Rental Other	132,254	(1,456,000)	972,000	0	0			132,254	
155 Supplies	(352,950)	0	29.500	0	0			(323,450)	
156 Travel	(91,000)		6.000	0	0			(85,000)	
157 Repair & Maintenance Services	72,000	0	(60,000)	0	0			12,000	
158 Rentals	18,000	0	0	0	0			18,000	
159 Operating Subtotal	(1,270,970)	(1,228,134)	9,456,880	(790,161)	(239,345)			5,928,270	
160 Grants	1,600,322	1,000,000	(9,063,281)	(446,878)	0			(6,909,837)	
161 Grants Subtotal	1,600,322	1,000,000	(9,063,281)	(446,878)	0			(6,909,837)	
162 Subtotal of increases/decreases	(817,903)	(59,134)	4,089,509	(1,237,039)	(47,555)	0	0	1,927,878	
Program Development: FY 2020 Governor Recommend	41,731,979	11,835,572	248,855,581	202,429	191,790	0	0	302,817,351	
164									
The Program Development Division is responsible for the design, permitting, right of way, and construction of all capital projects undertaken by VTrans. The core appropriations within Program									
Development are Interstate Bridge; State Bridge; Paving; Roadway; Traffic &									
Development are Interstate Bridge; State Bridge; Paving; Roadway; Traffic & Pedestrian Facilities.	Safety; and M	unicipal Assist	ance Assistance	e Bureau prog					
Development are Interstate Bridge; State Bridge; Paving; Roadway; Traffic &	Safety; and M	unicipal Assist	ance Assistance	e Bureau prog					
Development are Interstate Bridge; State Bridge; Paving; Roadway; Traffic & Pedestrian Facilities.	Safety; and M	unicipal Assist	ance Assistance	e Bureau prog					
Development are Interstate Bridge; State Bridge; Paving; Roadway; Traffic & Pedestrian Facilities.	Safety; and M	unicipal Assist	ance Assistance	e Bureau prog					
Development are Interstate Bridge; State Bridge; Paving; Roadway; Traffic & Pedestrian Facilities. FY19 = 302 positions, FY20 = 287 positions (Office of Highway Safety move	Safety; and M	unicipal Assist	ance Assistance	e Bureau prog					
Development are Interstate Bridge; State Bridge; Paving; Roadway; Traffic & Pedestrian Facilities. FY19 = 302 positions, FY20 = 287 positions (Office of Highway Safety move Comments: Comments: Contractual & 3rd Party Services: Reflects project activity	Safety; and M	unicipal Assist	ance Assistance	e Bureau prog					
Development are Interstate Bridge; State Bridge; Paving; Roadway; Traffic & Pedestrian Facilities. Pedestrian Facilities. FY19 = 302 positions, FY20 = 287 positions (Office of Highway Safety move Comments: Comments: Contractual & 3rd Party Services: Reflects project activity Equipment: Better aligns budget to actual expenditures in prior years.	Safety; and M	unicipal Assist	ance Assistance	e Bureau prog	rams such as				
Development are Interstate Bridge; State Bridge; Paving; Roadway; Traffic & Pedestrian Facilities. Pedestrian Facilities. FY19 = 302 positions, FY20 = 287 positions (Office of Highway Safety move Comments: Comments: Contractual & 3rd Party Services: Reflects project activity Equipment: Better aligns budget to actual expenditures in prior years. T74 IT/Telecom Services and Equipment: Reflects scale back/completion of Bu	Safety; and M	m Developmen	ance Assistance nt to Maintenance t System project	ce) t in Right of W	rams such as				
Development are Interstate Bridge; State Bridge; Paving; Roadway; Traffic & Pedestrian Facilities. Pedestrian Facilities. FY19 = 302 positions, FY20 = 287 positions (Office of Highway Safety move Comments: Comments: Contractual & 3rd Party Services: Reflects project activity Equipment: Better aligns budget to actual expenditures in prior years. IT/Telecom Services and Equipment: Reflects scale back/completion of Bu Other Purchased Services: Reduced advertising costs (shifted to direct project)	Safety; and M ed from Progra siness Proces ect costs) and	m Developmen	ance Assistance nt to Maintenance t System project	ce) t in Right of W	rams such as				
Development are Interstate Bridge; State Bridge; Paving; Roadway; Traffic & Pedestrian Facilities. Pedestrian Facilities. FY19 = 302 positions, FY20 = 287 positions (Office of Highway Safety move Comments: Comments: Contractual & 3rd Party Services: Reflects project activity Equipment: Better aligns budget to actual expenditures in prior years. IT/Telecom Services and Equipment: Reflects scale back/completion of Business Other Purchased Services: Reduced advertising costs (shifted to direct project project activity, and the IDIQ shift mentions)	Safety; and Med from Progrations Processect costs) and tioned above.	m Developmen s Management aligns budget	nt to Maintenand	ce) t in Right of W	rams such as				
Development are Interstate Bridge; State Bridge; Paving; Roadway; Traffic & Pedestrian Facilities. FY19 = 302 positions, FY20 = 287 positions (Office of Highway Safety move Comments: Comments: Contractual & 3rd Party Services: Reflects project activity Equipment: Better aligns budget to actual expenditures in prior years. IT/Telecom Services and Equipment: Reflects scale back/completion of Business Other Purchased Services: Reduced advertising costs (shifted to direct project project activity, and the IDIQ shift mental Rental Other: Change to IDIQ contracting shifted this expenditure from this Identity of Property and Maintenance: Reflects project activity, and the IDIQ shift mental Rental Other: Change to IDIQ contracting shifted this expenditure from this Identity of Property and Maintenance: Reflects project activity, and the IDIQ shift mental Rental Other: Change to IDIQ contracting shifted this expenditure from this Identity of Property and Maintenance: Reflects project activity, and the IDIQ shift mental Rental Other: Change to IDIQ contracting shifted this expenditure from this Identity of Property and Maintenance: Reflects project activity, and the IDIQ shift mental Rental Other: Change to IDIQ contracting shifted this expenditure from this Identity of Property and Maintenance: Reflects project activity.	Safety; and Med from Progrations Processect costs) and tioned above.	m Developmen s Management aligns budget	nt to Maintenand	ce) t in Right of W	rams such as				
Development are Interstate Bridge; State Bridge; Paving; Roadway; Traffic & Pedestrian Facilities. FY19 = 302 positions, FY20 = 287 positions (Office of Highway Safety move Comments: Comments: Contractual & 3rd Party Services: Reflects project activity Equipment: Better aligns budget to actual expenditures in prior years. IT/Telecom Services and Equipment: Reflects scale back/completion of Business Other Purchased Services: Reduced advertising costs (shifted to direct project activity, and the IDIQ shift mental other: Change to IDIQ contracting shifted this expenditure from this Improved the IDIQ shift mental other: Change to IDIQ contracting shifted this expenditure from this Improved the IDIQ shift mental other: Reduced Road Supplies resulting from lower district leveling	Safety; and Med from Progrationess Processect costs) and tioned above.	m Developments Management aligns budget	nt to Maintenand	ce) t in Right of W	rams such as				
Development are Interstate Bridge; State Bridge; Paving; Roadway; Traffic & Pedestrian Facilities. FY19 = 302 positions, FY20 = 287 positions (Office of Highway Safety move Comments: Comments: Contractual & 3rd Party Services: Reflects project activity Equipment: Better aligns budget to actual expenditures in prior years. IT/Telecom Services and Equipment: Reflects scale back/completion of Business Other Purchased Services: Reduced advertising costs (shifted to direct project project activity, and the IDIQ shift mental Rental Other: Change to IDIQ contracting shifted this expenditure from this Identity of Property and Maintenance: Reflects project activity, and the IDIQ shift mental Rental Other: Change to IDIQ contracting shifted this expenditure from this Identity of Property and Maintenance: Reflects project activity, and the IDIQ shift mental Rental Other: Change to IDIQ contracting shifted this expenditure from this Identity of Property and Maintenance: Reflects project activity, and the IDIQ shift mental Rental Other: Change to IDIQ contracting shifted this expenditure from this Identity of Property and Maintenance: Reflects project activity, and the IDIQ shift mental Rental Other: Change to IDIQ contracting shifted this expenditure from this Identity of Property and Maintenance: Reflects project activity.	Safety; and Med from Progrationess Processect costs) and tioned above.	m Developments Management aligns budget	nt to Maintenand	ce) t in Right of W	rams such as				



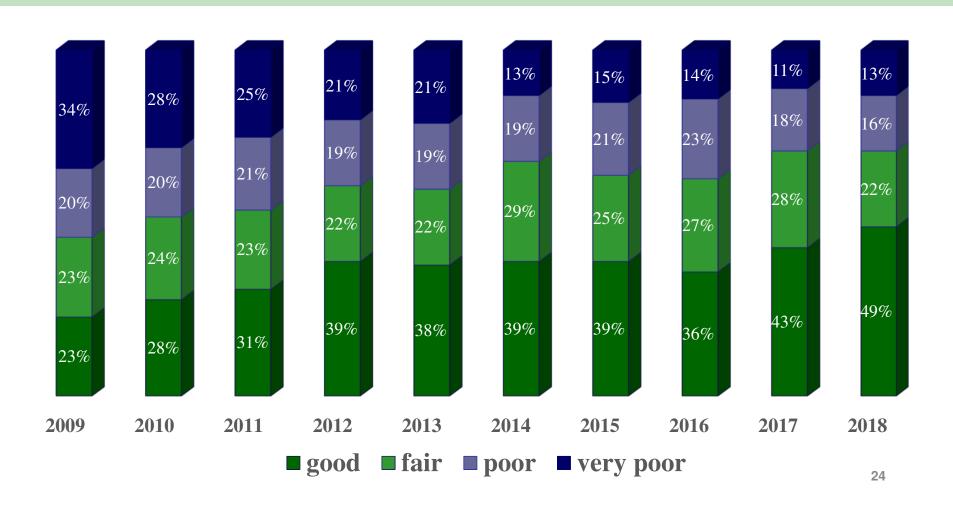
Paving - \$100.7M



- \$3.5M decrease (-3.4%)
- 7th consecutive year over \$100M
- Funds construction on 49 projects
 - 150 miles of paving
 - 70+ miles of district leveling
- Continued commitment to improved pavement conditions

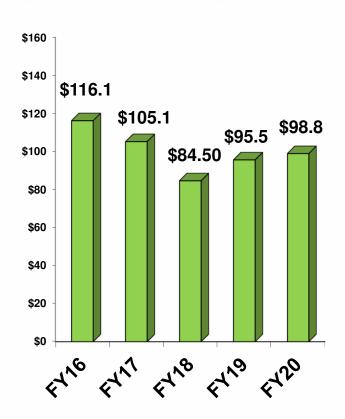


RBA - Pavement Condition





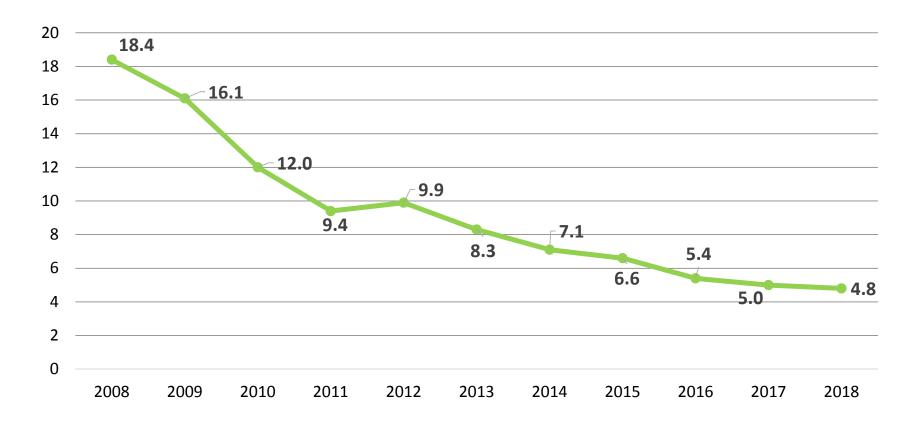
Combined Bridge Programs - \$98.8M



- \$3.3M increase (3.4%)
 - -Construction on 41 projects
 - Advances 52 projects (PE or ROW)
 - Projects in 70 different communities
 - Interstate Bridge
 - Increase of \$6.3M (26%)
 - Large Interstate projects in Colchester and Rockingham
 - State Bridge
 - Decrease of \$3.5M (-6%)
 - Middlebury (\$16M)
 - N Hero-Grand Isle (\$15M)
 - Town Highway Bridge
 - Increase of \$509K (3.8%)



RBA Performance: Percent of Structurally Deficient Bridges





Interstate Bridge - \$30.8M



- \$6.3M increase (25.6%)
- Construction on 8 bridges
- Large Interstate projects ongoing
 - Colchester: \$11.1M
 - Rockingham: \$12.5M



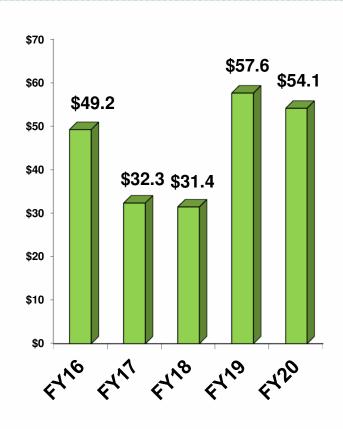


Interstate Bridge – RBA % Structurally Deficient





State Bridge - \$54.1M

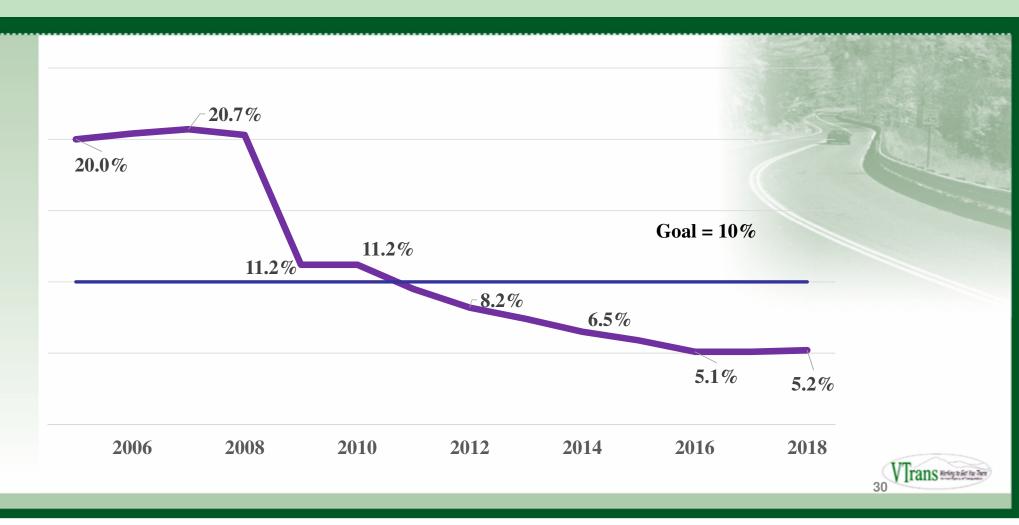


- \$3.5M decrease (-6.1%)
- Construction on 29 bridges
- Large projects ongoing
 - Middlebury: \$16M
 - N Hero-Grand Isle: \$15M



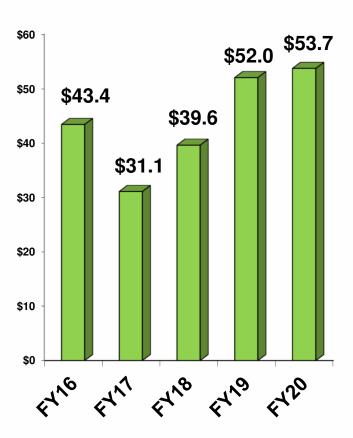


State Bridge – RBA Structurally Deficient





Roadway Program – \$53.7M



- \$1.7M increase (3.3%)
- Construction on 24 projects
- Advances 43 projects (PE or ROW)
- Major projects include:
 - Brandon Segment 6 (\$10.9M)
 - Burlington Champlain Parkway (\$11M)
 - Essex Crescent Connector (\$2.4M)
 - Newport City slope repair (\$3.1M)
 - Pittsford Segment 1 (\$3M)
 - South Burlington Market Street (\$2M)
 - Waterbury Main Street (\$10M)
 - Numerous culvert and slope projects to stabilize infrastructure and improve safety



Traffic & Safety - \$20.7M



- \$770,000 decrease (-3.6%)
- Reflects consistent funding level for this mission-critical program
- Includes GHSP (\$5.5M)
- Major projects include:
 - Burlington roundabout
 - Colchester Exit 16
 - Hartford Sykes Ave
 - Hinesburg VT116
 - Intersections, signs and markings, centerline rumble strips

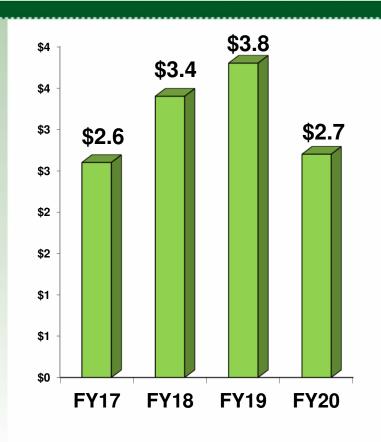


Highway Fatality Statistics by Year





Park & Ride Facilities - \$2.7M



- Decrease of \$1.2M (-30.4%)
- Decrease result of completion of Colchester project (\$1M in FY19)
- New Includes \$300K for EV charging stations
- Funds construction at 4 facilities
 - Cambridge, Royalton, St. Johnsbury,Williston
- Preliminary engineering for 6 projects
- Funds paving at several facilities





Bicycle & Pedestrian Facilities - \$13M



- \$2.2M increase (20.0%)
- Reflects increased project activity from recent years' awards
- Funds construction on 34 projects
- Several larger projects:
 - Bennington Bike/Ped path
 - Burlington Birchcliff Parkway Locust Street
 - Central VT Regional Path
 - Colchester Essex
 - East Montpelier sidewalks
 - Fairfield sidewalks
 - LVRT
 - Middlebury sidewalks
 - Richford Missisquoi Trail Extension
 - Stowe sidewalks





Transportation Alternatives - \$3.3M



- \$332,000 decrease (-9.2%)
- 36 total projects funded
- Construction on 22 projects
- \$2.2M awarded annually in new grants
 - Funds all projects that received grants to the extent they are ready to proceed
 - In FY2018 and FY2019 entire \$2.2M was allocated to stormwater projects (clean water); in FY2020 and FY2021 entire \$2.2M annual funding is allocated to any eligible activity (per Act 38 of 2017 TBill)



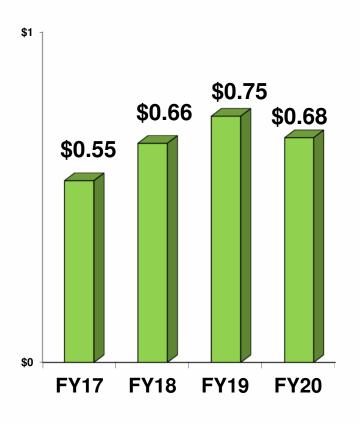
Program Development Admin. - \$23.8M



- Increase of \$1.1M (4.7%)
- Increase is driven by funding for replacing dated AASHTO application that is no longer supported
 - New Construction Management System (COTS solution)



Rest Areas - \$680,000



- \$65,000 decrease (-8.7%)
- No major construction projects funded
- Funds only major maintenance and repair projects
- Funds capital projects only, including paving
- Information center operating costs are budgeted by BGS

A	В	С	D	E	F	G	Н	1			
Fiscal Year 2020	Budget Devel	opment Form	- Agency of Tr	ransportatior	i						
2	Transp \$\$	TIB \$\$	Federal \$\$	Local \$\$	InterDept.\$\$	GO BONDS\$\$	All other \$\$	Total \$\$ Change			
181 Rest Areas (8100001700): FY 2019 Appropriation As Passed	76,242		668,560					744,802			
182 Salaries and Wages								0			
₁₈₃ Fringe Benefits	(23,000)		20,000					(3,000)			
184 Contractual & 3rd Party Services	0		0					0			
185 Per Diem and Other Personal Services	0		0					0			
186 Personal Services Subtotal	(23,000)		20,000					(3,000)			
187 Equipment	0		0					0			
188 IT/Telecom Services and Equipment	0		0					0			
189 Other Operating Expenses	0		0					0			
190 Other Purchased Services	0		0					0			
191 Property and Maintenance	46,038		(108,134)					(62,096)			
192 Rental Other	0		0					0			
193 Rental Property	0		0					0			
194 Supplies	0		0					0			
195 Travel	0		0					0			
196 Repair & Maintenance Services	0		0					0			
197 Rentals	0							0			
198 Operating Subtotal	46,038		(108,134)					(62,096)			
199 Grants	0		0					0			
200 Grants Subtotal	0		0					0			
201 Subtotal of increases/decreases	23,038		(88,134)					(65,096)			
202 Rest Areas: FY 2020 Governor Recommend	99,280		580,426					679,706			
203											
204 The Rest Areas Program includes funding for capital improvements of the sta			eneral Services	has responsi	bility for the ad	lministration of	this program.				
205 This appropriation does not fund Rest Area operating costs -staffing, etc. That funding is in BGS.											
206											
207 Comments:				·			·				
Property and Maintenance: Reflects minor decrease in project activity											
209 No new facilities are funded - includes capital investments to existing fa	No new facilities are funded - includes capital investments to existing facilities only.										
,	.,				l						



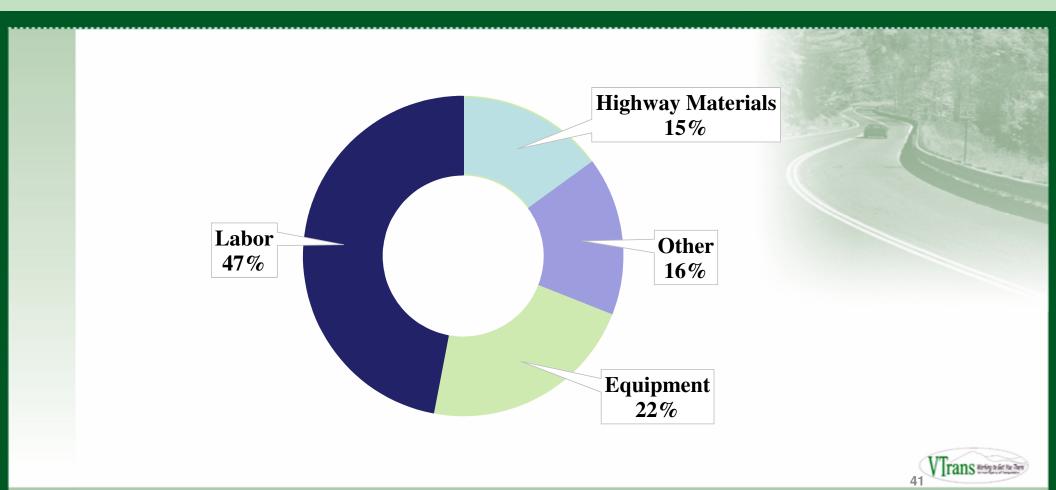
Maintenance - \$93.9M



- \$6M increase (6.8%)
 - Restores \$1.6M cut made to FY19 last session (TDI related)
 - \$1.4M for increased salt cost based on 3year average usage and 15% cost increase
 - Now includes Office of Highway Safety
 - Continues focus on general maintenance,
 safety, preservation, and resilience back
 to basics



Maintenance Spending Breakdown



-	Α	В	С	D	E	F	G	н	I 1		
1	Fiscal Year 2020	Budget Deve	lopment Forn	- Agency of T	ransportation	1					
2		Transp \$\$	TIB \$\$	Federal \$\$	Local \$\$	InterDept.\$\$	GO BONDS\$\$	All other \$\$	Total \$\$ Change		
210	Maintenance (8100002000): FY 2019 Appropriation As Passed	85,018,492		2.777.787		100,000			87.896.279		
211	Salaries and Wages	2,002,839		0		0			2,002,839		
212	Fringe Benefits	1,233,835		140,353		0			1,374,188		
213	Contractual & 3rd Party Services	(1,362,643)		195,961		0			(1,166,682)		
214	Per Diem and Other Personal Services	0		. 0		0			0		
215	Personal Services Subtotal	1,874,031		336,314		0			2,210,345		
216	Equipment	(142,580)		327,725		0			185,145		
217	IT/Telecom Services and Equipment	496,989		(20,000)		0			476,989		
218	Other Operating Expenses	(55,785)		0		0			(55,785)		
219	Other Purchased Services	(44,909)		(4,539)		0			(49,448)		
220	Property and Maintenance	1,994,500		35,500		0			2,030,000		
221	Rental Other	(1,351,536)		(673,062)		0			(2,024,598)		
222	Rental Property	(91,924)		0		0			(91,924)		
223	Supplies	3,311,980		28,986		0			3,340,966		
224	Travel	7,750		500		0			8,250		
225	Repair & Maintenance Services	(16,500)		(26,000)		0			(42,500)		
226	Rentals	37,000		(222, 222)		0			37,000		
227	Operating Subtotal	4,144,985		(330,890)		0			3,814,095		
228	Grants County Subtated	(1,356)		(5,424) (5,424)		0			(6,780) (6,780)		
229	Grants Subtotal Subtotal of increases/decreases	(1,356) 6,017,660		(5,424)		0			6,017,660		
230	Maintenance: FY 2020 Governor Recommend	91.036.152		2,777,787		100.000		0	93.913.939		
231	Maintenance: FY 2020 Governor Recommend	91,030,132		2,111,181		100,000		U	95,915,959		
233	The Maintenance and Operations Bureau is responsible for all maintenance a	ctivities on th	e state highwa	v svstem.							
234											
235	FY19 = 501 positions, FY20 = 511 positions (Office of Highway Safety moved	d from Progra	m Developme	nt to Maintenan	ce)						
236					l						
237	Comments:										
238	Equipment: Allocation for maintenance equipment varies from year to year.	This amount b	etter reflects a	verages of seve	eral years.						
230	IT/Telecom Services and Equipment: Reflects increase in ADS staff billings										
2/0	Other Purchased Services: Reflects decreased cost of insurance.										
240	Property and Maintenance: Costs for Contractor provided maintenance services has shifted from Rental Other to Property and Maintenance (see above)										
241	Rental Other: Costs for Contractor provided maintenance services has shiften						-,				
242	Supplies: Reflects increased cost and use of road supplies & materials (salt)			,	, , , , , ,	,					
243	Supplies. Nelicus increased cost and use of road supplies & materials (sait)										



Policy and Planning - \$11.2M



• Increase of \$106,000 (1.0%)



	A	В	С	D	E	F	G	Н	I			
	Fiscal Year 2020	Budget Devel	opment Form	- Agency of Ti	ransportation							
1												
2		Transp \$\$	TIB \$\$	Federal \$\$	Local \$\$	InterDept.\$\$	GO BONDS\$\$	All other \$\$	Total \$\$ Change			
247	Policy and Planning: (8100002200): FY 2019 Appropriation As Passed	2,822,771		8,171,508		92,205			11,086,484			
248	Salaries and Wages	37,663		0		0			37,663			
249	Fringe Benefits	71,976		94,228		0			166,204			
250	Contractual & 3rd Party Services	(26,477)		(101,635)		(60,205)			(188,317)			
251	Per Diem and Other Personal Services	0		0		0			0			
252	Personal Services Subtotal	83,162		(7,407)		(60,205)			15,550			
253	Equipment	2,100		(12,000)		0			(9,900)			
254	IT/Telecom Services and Equipment	23,115		(2,400)		0			20,715			
255	Other Operating Expenses	(3,040)		0		0			(3,040)			
256	Other Purchased Services	(3,189)		(179)		0			(3,368)			
257	Property and Maintenance	1,500		0		0			1,500			
258	Rental Other	987		1,950		0			2,937			
259	Rental Property	13,001		0		0			13,001			
260	Supplies	(10,020)		(14,080)		0			(24,100)			
261	Travel	(16,170)		(3,280)		0			(19,450)			
262	Repair & Maintenance Services	0		0		0			0			
263	Rentals	0		0		0			0			
264	Operating Subtotal	8,284		(29,989)		0			(21,705)			
265	Grants	7,263		104,629		0			111,892			
266	Grants Subtotal	7,263		104,629		0			111,892			
267	Subtotal of increases/decreases	98,709		67,233		(60,205)			105,737			
268	Policy and Planning: FY 2020 Governor Recommend	2,921,480		8,238,741		32,000			11,192,221			
269				L	550			L	L			
270	The Policy & Planning Division works with all of VTrans, other state and feder	ral agencies, tr	ansportation r	esearch centers	s, RPC's and t	he CCMPO to	provide compr	rehensive, coo	rdinated			
271	transportation plans for future improvements to the transportation system.											
272												
273	FY19 = 32 positions, FY20 = 32 positions											
274												
275	Comments:											
276	Contractual & 3rd Party Services: Reduction in anticipated contractual serv	vices for planni	ng and resear	ch								
277	Grants: Relatively small increase in planning grants, including regional plann											
211	eranter reductory amon mercuse in planning grants, including regional plann	Grants: Relatively small increase in planning grants, including regional planning commissions.										



Rail - \$32.9M

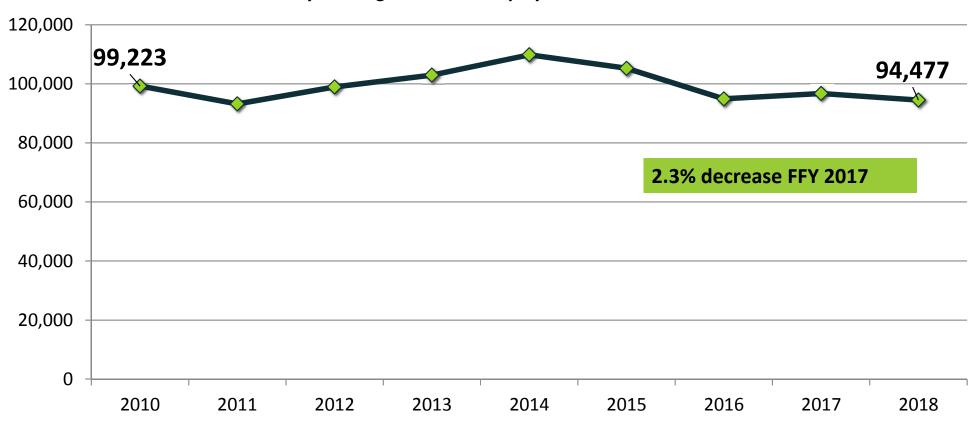


- \$3.3M increase (11.0%)
- Increase driven by rail highway crossing projects
- \$8.3M for continuation of Amtrak
- \$9.4M Western Corridor improvements
- Recently awarded competitive federal grants
 - \$20M BUILD (Better Utilizing Investments to Leverage Development)
 - Upgrades Rutland-Hoosick bridges: \$31M project; \$20M Federal BUILD; \$11M Match (from State and FHWA formula funds)
 - \$2.1M CRISI (Consolidated Rail Infrastructure and Safety Improvements)
 - Amtrak Vermonter safety project (slope stabilization)
 - Matched with \$2.5M from NECR

VTrans sering to for the floor

Passenger Rail

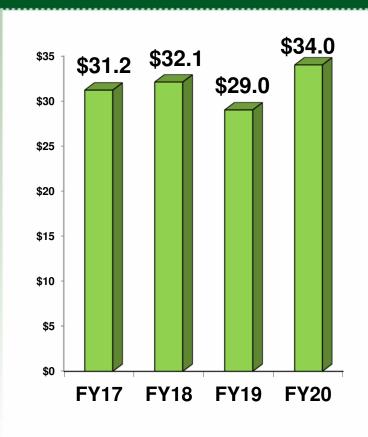
Intercity Passenger Rail Ridership by Federal Fiscal Year



	A	В	С	D	E	F	G	Н	I
1	Fiscal Year 2020	Budget Devel	opment Form	- Agency of T	ransportation	1			
2		Transp \$\$	TIB \$\$	Federal \$\$	Local \$\$	InterDept.\$\$	GO BONDS\$\$	All other \$\$	Total \$\$ Change
279	Rail (8100002300): FY 2019 Appropriation As Passed	18,675,520	760,000	10,163,531		0			29,599,051
280	Salaries and Wages	16,105	0	0		0			16,105
281	Fringe Benefits	(56,014)	50,000	135,640		0			129,626
282	Contractual & 3rd Party Services	295,000	(275,000)	(550,000)		125,000			(405,000)
283	Per Diem and Other Personal Services	0	0	0		0			0
284	Personal Services Subtotal	255,091	(225,000)	(414,360)		125,000			(259,269)
285	Equipment	(1,000)	0	0		0			(1,000)
286	IT/Telecom Services and Equipment	13,510	0	0		0			13,510
287	Other Operating Expenses	(4,455)	0	0		0			(4,455)
288	Other Purchased Services (includes Amtrak)	(161,136)	0	14,500		0			(146,636)
289	Property and Maintenance	(701,767)	225,500	3,173,379		793,750			3,490,862
290	Rental Other	209,500	0	0		0			209,500
291	Rental Property	20,919	0	0		0			20,919
292	Supplies	(57,000)	0	0		0			(57,000)
293	Travel	(12,150)	(500)	0		0			(12,650)
294	Repair & Maintenance Services Rentals	0	0	0		0			0
295	Operating Subtotal	(693,579)	225,000	0 3,187,879		793,750			3,513,050
296	Grants Operating Subtotal	(093,579)	225,000	3,187,879		793,750			3,513,050
297	Grants Subtotal	0	0	0		0			0
290	Subtotal of increases/decreases	(438,488)	0	2,773,519		918,750			3,253,781
300	Rail: FY 2020 Governor Recommend	18.237.032	760,000	12,937,050		918,750			32.852.832
301	Train 1 1 Edge Gotomor Recommend	10,231,032	100,000	12,551,050		510,150			32,032,032
302	The Rail Program assists in the development of rail transportation options for	shippers and	passengers, a	nd provides sur	port to improv	e the freight a	nd passenger	infrastructure.	
303									
304	FY19 = 19 positions, FY20 = 19 positions								
305									
306	Comments:								
307	Contractual & 3rd Party Services: Reflects reduced project activity.								
308	Other Purchased Services: Reflects decreased cost of insurance.								
309	Property and Maintenance: Reflects reduced project activity/reduced FRA d	discretionary TI	IGER awards.						
310	Rental Other: Reflects equipment and other rentals associated with FEMA pr	rojects.							
311	Supplies: Fuel and maintenance supplies, etc.								
312									
						•			



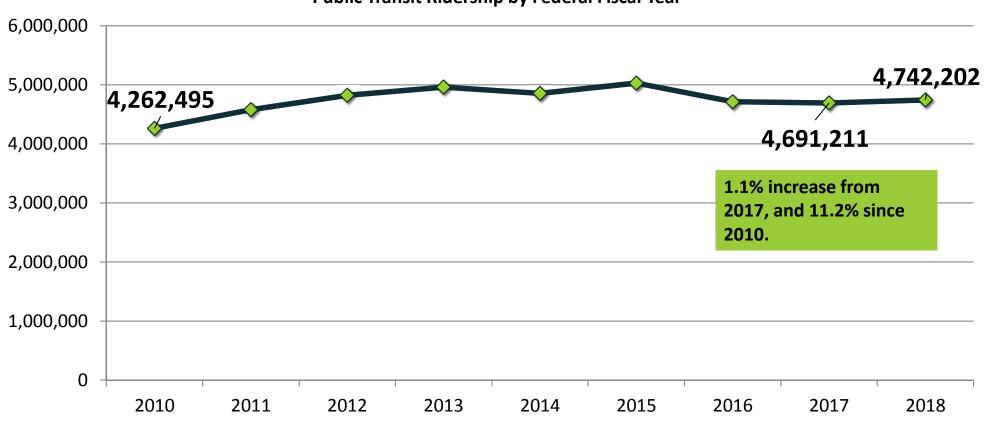
Public Transit - \$34M



- \$5M increase (17.2%)
- Capital bus and facilities increased significantly
 - -\$800K for new facility in Bradford
 - Portion of a \$2M+ project
 - Increased funding for bus replacements
 - Estimated 42 vehicles replaced
- \$200K for opioid treatment transportation
 - Recommended by Opioid Coordination Council
- \$410K FTA "LowNo" award for 2 electric buses

Public Transportation

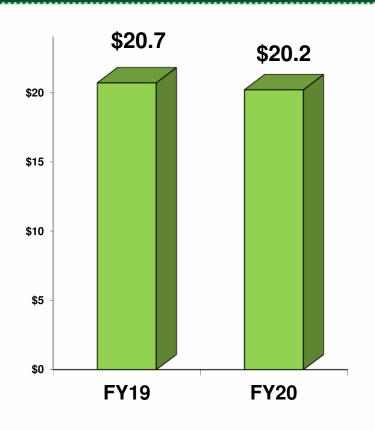
Public Transit Ridership by Federal Fiscal Year



A	В	C	D	E	F	G	Н	I
Fiscal Year 2020	Budget Devel	opment Form	n - Agency of T	ransportation	ı			
2	Transp \$\$	TIB \$\$	Federal \$\$	Local \$\$	InterDept.\$\$	GO BONDS\$\$	All other \$\$	Total \$\$ Change
Public Transit (8100005700): FY 2019 Appropriation As Passed	7,795,281		21,224,948					29,020,229
314 Salaries and Wages	11,169		0					11,169
315 Fringe Benefits	(92,891)		116,228					23,337
316 Contractual & 3rd Party Services	46,090		218,794					264,884
317 Per Diem and Other Personal Services	0		0					0
318 Personal Services Subtotal	(35,632)		335,022					299,390
319 Equipment	0		2,500					2,500
320 IT/Telecom Services and Equipment	(22,179)		25,382					3,203
321 Other Operating Expenses	(1,699)		1,224					(475)
322 Other Purchased Services	(66,329)		(20,675)					(87,004)
323 Property and Maintenance	0		0					0
324 Rental Other	(8,000)		4,500					(3,500)
325 Rental Property	24,467		(18,176)					6,291
326 Supplies	0		1,094					1,094
327 Travel	(4,800)		3,623					(1,177)
328 Repair & Maintenance Services	0		0					0
329 Rentals	0		0					0 (70,000)
330 Operating Subtotal	(78,540)		(528)					(79,068)
331 Grants	575,002		4,208,846					4,783,848
332 Grants Subtotal	575,002		4,208,846					4,783,848
333 Subtotal of increases/decreases 334 Public Transit: FY 2020 Governor Recommend	460,830 8,256,111		4,543,340 25,768,288					5,004,170 34,024,399
225								
The Public Transit Program manages state and federal programs, funding of	operating, cap	ital, and techr	nical assistance	to transit distr	icts, transit aut	horities, munic	cipal transit sy	stems and non-
profit public transit systems.		•				•		
338								
FY19 = 5 positions, FY20 = 5 positions								
340								
341 Comments:								
342 Contractual & 3rd Party Services: Reflects Public Transit planning contract	and increase	to GO-VT Pro	gram contract					
343 Other Purchased Services: Reflects reduction to GO-VT in-house costs								
Grants: Reflects significant increase in capital grants - buses and facilities, in	ncluding comp	etitive award f	or Bradford facil	lity				
345	relating comp	caare arraid i	or Bradioid laci	ity.				



Central Garage - \$20.2M



- \$533,000 decrease (-2.6%)
- Maintains, procures and administers VTrans' fleet
- Includes \$7.4M investment in equipment replacement

	A	В	С	D	E	F	G	Н			
1	Fiscal Year 2020	Budget Deve	opment Form	n - Agency of T	ransportation	1					
2		Transp \$\$	TIB \$\$	Federal \$\$	Local \$\$	InterDept.\$\$	GO BONDS\$\$	All other \$\$	Total \$\$ Change		
347	Central Garage (8110000200): FY 2019 Appropriation As Passed							20,684,524	20,684,524		
348	Salaries and Wages	•						133,927	133,927		
349	Fringe Benefits							113,294	113,294		
350	Contractual & 3rd Party Services							0	0		
351	Per Diem and Other Personal Services							0	0		
352	Personal Services Subtotal							247,221	247,221		
353	Equipment							(744,467)	(744,467)		
354	IT/Telecom Services and Equipment							40,738	40,738		
355	Other Operating Expenses							(5,870)	(5,870)		
356	Other Purchased Services							(118,140)	(118,140)		
357	Property and Maintenance							(87,864)	(87,864)		
358	Rental Other Rental Property							2,300	2,300		
359	Supplies							134.000	134,000		
360	Travel							(500)	(500)		
361	Repair & Maintenance Services							(300)	(500)		
363	Rentals							0	0		
364	Operating Subtotal							(779,803)	(779,803)		
365	Grants							0	0		
366	Grants Subtotal							0	0		
367	Subtotal of increases/decreases							(532,582)	(532,582)		
368	Central Garage: FY 2020 Governor Recommend							20,151,942	20,151,942		
369											
370	The Central Garage manages the Agency's fleet of vehicles and heavy equip	ment used in	support of VTr	ans functions.							
371											
372	FY19 = 51 positions, FY20 = 51 positions										
373											
374	Comments:										
375	375 Equipment: This is driven by a statutory formula but FY20 proposal includes \$1M cut to formula.										
376	IT/Telecom Services and Equipment: Reflects increase in ADS staff billings										
377	Property and Maintenance: Better aligns budget with actual average costs in	n this account				·	·	·			
378	Supplies: Anticipated increases in gas and diesel prices.										
379											
_				•							



Dept. of Motor Vehicles - \$33.2M



- Increase of \$1.8M (5.7%)
- Continues current service levels
- DMV will collect an estimated \$344M in taxes and fees in FY2020
- Includes \$2M for various IT projects
 - -Increase of \$350K; \$1.65M in FY2019
 - Replace CVO/IFTA/IRP/ system
 - Commercial Vehicle Enforcement, includes collection of fuel taxes and assessments
 - International Fuel Tax Agreement
 - International Registration Program

					E		ш			
A FI 1 V 0000	Decidend Decid	C	D	E	r	G	Н			
Fiscal Year 2020	Budget Devel	opment Form	- Agency of I	ransportation	1					
	Tranan éé	TID éé	Fodoral ¢¢	l cool éé	InterDent ##	CO DONDESS	All other éé	Total \$\$ Change		
Dent of Mater Validay (0400002400), EV 2040 Appropriation As Decod	Transp \$\$	TIB \$\$	Federal \$\$	Local \$\$	InterDept.\$\$	GO BONDS\$\$	All other \$\$	Total \$\$ Change		
380 Dept of Motor Vehicles (8100002100): FY 2019 Appropriation As Passed 381 Salaries and Wages	29,760,414 462,622		1,458,768 0		141,550			31,360,732 462,622		
301					40.000			*		
382 Fringe Benefits	794,486		0		10,200			804,686		
383 Contractual & 3rd Party Services	299,700		100,000		0			399,700		
384 Per Diem and Other Personal Services	0		0		0			0		
385 Personal Services Subtotal			100,000		10,200			1,667,008		
386 Equipment	170,847		(211,805)		3,025			(37,933)		
387 IT/Telecom Services and Equipment	79,912		7,610		0			87,522		
388 Other Operating Expenses 389 Other Purchased Services	262,271 (144,331)		1,300		2.000			262,271 (141,031)		
389 Other Purchased Services 390 Property and Maintenance	2.376		1,300		2,000			2.376		
391 Rental Other	5.000		9.450		0			14,450		
392 Rental Property	(58,419)		0,430		0			(58,419)		
393 Supplies	3.000		(19,775)		0			(16,775)		
394 Travel	20,000		0		(9,500)			10,500		
395 Repair & Maintenance Services	(386)		386		0			0		
396 Rentals	0		0		0			0		
397 Operating Subtotal	340,270		(212,834)		(4,475)			122,961		
398 Grants	0		0		0			0		
399 Grants Subtotal			0		0			0		
400 Subtotal of increases/decreases	1,897,078		(112,834)		5,725			1,789,969		
and Department of Motor Vehicles: FY 2020 Governor Recommend	31,657,492		1,345,934		147,275			33,150,701		
The Department of Motor Vehicles administers motor vehicle and related law	e promotee hi	ahway cafety s	and collects tran	enortation rev	enues while r	rovidina a hial	a level of custo	omer centice		
	s, promotes m	griway saicty a	and conects train	isportation rev	enues, wille p	noviding a nigi	i level of cust	United Service		
404 and satisfaction in a timely and cost-effective manner.										
405										
406 FY19 = 227 positions, FY20 = 228 positions (transfer of one position within A	AOT)									
407				<u> </u>						
408 Comments:										
409 Contractual & 3rd Party Services: Includes \$2M for IT projects; \$400K incre	ease over FY1	9.								
410 Fringe Benefits: Includes \$200K for estimated impact of Customer Service p										
411 Equipment: Reflects reduction in Motor Carrier Safety Assistance Program (MCSAP) grants for equipment.										
412 IT/Telecom Services and Equipment: Reflects increase in ADS staff billings, etc.										
413 Other Operating Expenses: Increase in bank service charges - credit card s		longer pacco	d on to customo	ire						
		longer passed	a on to custome	15.						
Other Purchased Services: Minor increase for printing forms, postage, insu	rance, etc.		Т			<u> </u>				
415								1		
								ļ.		



Combined Town Highway Programs - \$62.7M



- \$6.6M decrease (-9.5%)
 - -Increase of \$509K in TH Bridge Program
 - -Town Highway grant programs level funded
 - Decrease of \$600K in Public Assistance Program (FEMA)
 - Irene projects winding down
 - Decrease of \$6.2M in Municipal Mitigation Grant Program
 - Clean Water Funding was supplemented in FY18 and FY19 and now sunsetting
 - Additional detail in later slide



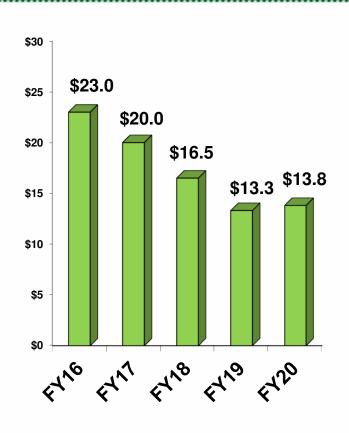
Town Highway Grant Programs

- Level funded at recent levels
 - -\$6.33M for TH Structures grants
 - -\$180,000 for TH federal disasters
 - FHWA Emergency Relief Program
 - -\$1.15M for TH non-federal disasters (not FEMA eligible)
 - -\$7.65M for TH Class 2 Roadway grants
 - -\$26M for Town Highway Aid (formula)
 - -\$128,750 for TH Class 1 Supplemental (formula)





Town Highway Bridge - \$13.8M

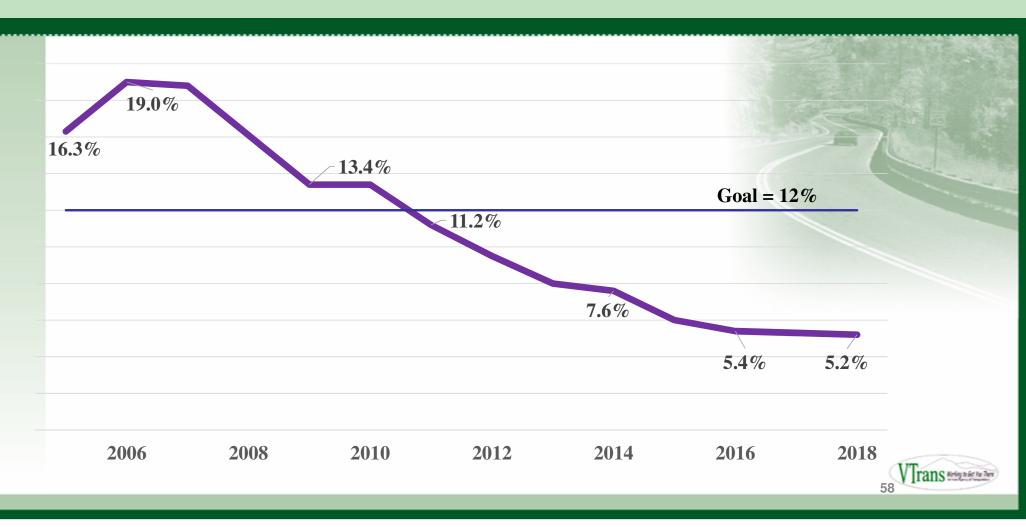


- \$509,000 increase (3.8%)
- Construction on 11 bridges
- Funds additional 17 projects under development (PE or ROW)





Town Highway Bridge – RBA % Structurally Deficient



	A	В	С	D	E	F	G	Н	I		
1	Fiscal Year 2020 I	Budget Devel	opment Form	- Agency of T	ransportation	1					
2		Transp \$\$	TIB \$\$	Federal \$\$	Local \$\$	InterDept.\$\$	GO BONDS\$\$	All other \$\$	Total \$\$ Change		
487	own Highway Bridge (8100002800): FY 2019 Appropriation As Passed	1,490,612	547,631	10,594,419	692,332				13,324,994		
488	alaries and Wages	0	0	0	0				0		
489	ringe Benefits	161,660	(5,600)	553,967	15,230				725,257		
490	Contractual & 3rd Party Services	(73,840)	(12,163)	(507,375)	(73,944)				(667,322)		
491	er Diem and Other Personal Services	0	0	0	0				0		
492	Personal Services Subtotal	87,820	(17,763)	46,592	(58,714)				57,935		
	quipment	0	0	0	0				0		
	T/Telecom Services and Equipment	0	0	0	0				0		
	Other Operating Expenses	(453)	0	(1,162)	0				(1,615)		
	Other Purchased Services	7,512	(51)	22,916	234				30,611		
	roperty and Maintenance	(185,506)	171,713	1,013,363	377,681				1,377,251		
	Rental Other	11,103	285	38,803	1,047				51,238		
_	Rental Property	0	0	0	0				0		
	Supplies	270	0	3,431	87				3,788		
	ravel	(415)	0	(1,264)	0				(1,679)		
	Repair & Maintenance Services	0	0	0	0				0		
503	Rentals	0	0	0	0				0		
504	Operating Subtotal	(167,489)	171,947	1,076,087	379,049				1,459,594		
505	Grants	(106,295)	0	(829,377)	(73,000)				(1,008,672)		
506	Grants Subtotal	(106,295)	0	(829,377)	(73,000)				(1,008,672)		
	ubtotal of increases/decreases	(185,964)	154,184	293,302	247,335				508,857		
508	own Highway Bridge: FY 2020 Governor Recommend	1,304,648	701,815	10,887,721	939,667				13,833,851		
-	The Town Highway Bridge Program assists towns with bridge engineering ser	vices and for	aid in maintair	ning and constru	ıctina bridaes	having a span	of six feet or n	nore on Class	1. 2 and 3 town		
0.10	ighways.			3 3 3 3	g 2g00	g a span	2. 2		.,		
512											
513	Comments:										
	Contractual & 3rd Party Services: Reflects project activity										
	Property and Maintenance: Reflects project activity										
	Appropriation is entirely project driven. Reflects relative condition of To	wn Highway	Bridges.								



VT Local Roads - \$406,307

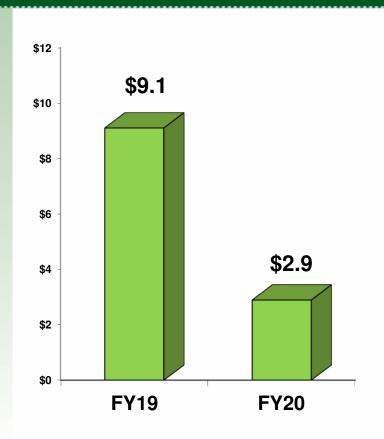


- Increase of \$2,593 (0.6%)
- Provides training for municipal/town transportation workers





Municipal Mitigation Assistance Program - \$2.9M

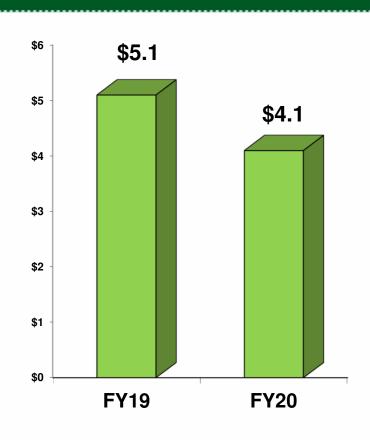


- \$6.2M decrease (-67.8%)
- Decrease is driven by:
 - -\$2.4M decrease in Capital Bill (bonds)
 - -\$4M decrease in FHWA funds
 - FY18 and FY19 redirected FHWA funds to Clean Water Initiative on a temporary basis
 - -\$540K decrease in Transportation Fund (TF)
 - FY17 FY19 redirected TF funds to Clean Water Initiative on a temporary basis pursuant to provision included in Act 38 of 2017 (Transportation Bill)
 - -\$800K increase in Clean Water Fund

	A	В	С	D	E	F	G	Н		
1	Fiscal Year 2020	Budget Devel	opment Form	n - Agency of Ti	ransportation	1				
		T 66	TID 66	Fadami 66	1 1 66	Inter-Dent 66	CO DONDOM	CIAIT AA	Total & Change	
2		Transp \$\$	TIB \$\$	Federal \$\$	Local \$\$	InterDept.\$\$	GO BONDS\$\$	CWF \$\$	Total \$\$ Change	
	Municipal Mitigation Assistance Prog (8100005800): FY 2019 Appropriation As Passed	1,240,000		5,442,342			2,400,000	0	9,082,342	
550	Property and Maintenance (Payments to Stormwater Utiliites)	4,000		0			0	0	4,000	
551	Operating Subtotal	4,000		0			0	0	4,000	
552	Grants	(544,000)		(4,014,342)			(2,400,000)	800,000	(6,158,342)	
553	Grants Subtotal	(544,000)		(4,014,342)			(2,400,000)	800,000	(6,158,342)	
	Subtotal of increases/decreases	(540,000)		(4,014,342)			(2,400,000)	800,000	(6,154,342)	
555	Municipal Mitigation Assistance Program: FY 2020 Governor Recommend	700,000		1,428,000			0	800,000	2,928,000	
556								<u> </u>		
557	Comments:									
558	Grants: \$2.4m Bond Funds were inadvertently appropriated in the Capital Bill, Federal and State funds were increased for FY2018 and FY2019 only. +\$800K in Clean Water Fund.									



Town Highway Public Assistance Program - \$4.1M

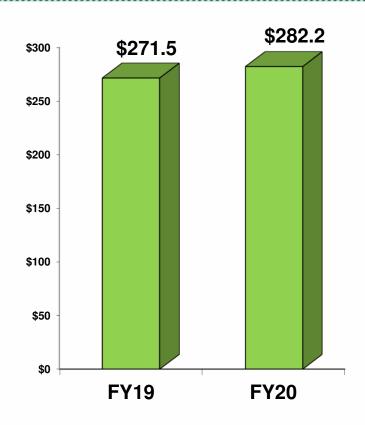


- \$919,000 decrease (-18.2%)
- FEMA Program
- Decrease is driven by Irene project completions
 - -Emergency Relief and Assistance Fund
- Program has transitioned to Public Safety

1	Fiscal Year 2020	Budget Devel	opment Form	- Agency of T	ransportation	1			
		Transn &¢	TID éé	Fodoral éé	Local éé	InterDent 66	CO DONDESS	All other ¢¢	Total \$\$ Change
2		Transp \$\$	TIB \$\$	Federal \$\$	Local \$\$	InterDept.\$\$	GO BONDS\$\$	All other \$\$	Total \$\$ Change
	TH Public Assistance Grants (8100005500): FY 2019 Appropriation As Passed	160,000		3,000,000		480,000		1,419,457	5,059,457
537	Property and Maintenance	(60,000)		0		(80,000)		0	(140,000)
538	Operating Subtotal	(60,000)		0		(80,000)		0	(140,000)
539	Grants	0		0		0		(779,457)	(779,457)
540	Grants Subtotal	0		0		0		(779,457)	
541	Subtotal of increases/decreases	(60,000)		0		(80,000)		(779,457)	(919,457)
542	TH Public Assistance Grants: FY 2020 Governor Recommend	100,000		3,000,000		400,000		640,000	4,140,000
543									
544	The Town Highway Public Assistance Grant Program provides supplemental	aid to state an	d town efforts	in recovery fror	m federally ded	clared FEMA d	isasters. Prog	ram has trans	itioned to the
545	Division of Emergency Management and Homeland Security (DEMHS).								
546									
	Comments:								
548	Other funds decrease is from reduced levels of Irene funding needs. "O	ther" funds is	Emergency	Relief and Ass	istance (ERA	F) which is pa	id out at time	of project co	mpletions.



Transportation Board - \$282,191



• Increase of \$10,648 (3.9%)



Α	В	С	D	E	F	G	н	1
Fiscal Year 2020	Budget Devel	opment Forn	n - Agency of T	ransportation	1			
		•		 				
2	Transp \$\$	TIB \$\$	Federal \$\$	Local \$\$	InterDept.\$\$	GO BONDS\$\$	All other \$\$	Total \$\$ Change
Transportation Board (8100000800): FY 2019 Appropriation As Passed	271,543							271,543
Salaries and Wages	3,153							3,153
Fringe Benefits	5,173							5,173
552 Contractual & 3rd Party Services	402							402
563 Per Diem and Other Personal Services	2,000							2,000
564 Personal Services Subtotal	10,728							10,728
565 Equipment	0							0
556 IT/Telecom Services and Equipment	701							701
567 Other Operating Expenses	0							0
558 Other Purchased Services	(98)	-						(98)
569 Property and Maintenance	0							0
570 Rental Other	0							0
571 Rental Property	(286)							(286)
572 Supplies	50							50
573 Travel	(447)							(447)
574 Repair & Maintenance Services	0							0
575 Rentals	0							0
576 Operating Subtotal	(80)							(80)
577 Grants	0							0
578 Grants Subtotal	0							0
579 Subtotal of increases/decreases	10.648							10.648
Transportation Board: FY 2020 Governor Recommend	282,191							282,191
581								
The Transportation Board conducts hearings to provide information to the pul	blic and receiv	e testimony oi	n transportation	matters. Also	holds hearing	s and appeals	on complaints	s regarding
motor vehicle repair. This budget reflects the transfer of the MV Arbitration d	uties and posit	tion from the D	Department of M	Notor Vehicles	to the Transpo	rtation Board.		I
584								
585 FY19 = 2 positions, FY20 = 2 positions				<u> </u>				





