

— STATE COLLEGES SYSTEM

CASTLETON UNIVERSITY
COMMUNITY COLLEGE OF VERMONT
NORTHERN VERMONT UNIVERSITY
VERMONT TECHNICAL COLLEGE

2020 Reference Packet FY 2021 Budget Request

Senate and House Appropriations Committees VSCS Chancellor Jeb Spaulding



For the Benefit of Vermont...

- 11,060 students enrolled
- 8,933 in workforce education
- 1,843 employees
- locations in 13 of Vermont's 14 counties, and online
- 2,020 degrees and certificates conferred in 2018-19 (75% to Vermonters)





Institutions, Budgets and Enrollment

Castleton University

- 2,399 Fall 2019 headcount enrollment
- \$57.0 million FY2020 operating budget

Community College of Vermont

- 5,104 Fall 2019 headcount enrollment
- \$27.8 million FY2020 operating budget

Northern Vermont University

- 2,608 Fall 2019 headcount enrollment
- \$58.5 million FY2020 operating budget

Vermont Technical College

- 1,704 Fall 2019 headcount enrollment
- \$38.8 million FY2020 operating budget

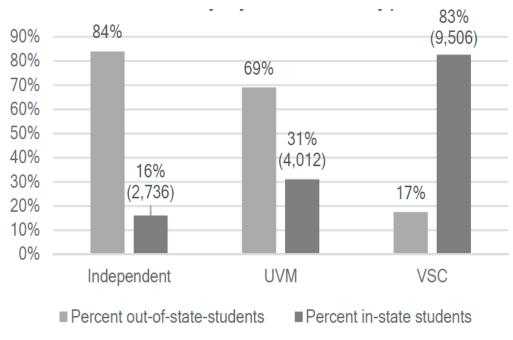


For the Benefit of Vermont...

Our students are:

- 83% Vermonters
- 48% First Generation
- 40% Pell-eligible

More Vermonters attend VSCS institutions than <u>all</u> other Vermont colleges and universities <u>combined</u>:



Source: VHEC Fall 2018 Enrollment Report



FY2021 Budget Request

Our continued request: bring the VSCS State funding to the New England average of 30% over the next five (5) years:

	Current Base Appropriation	FY2021 <u>Request</u>	FY2025 Objective
Base Appropriation	\$30,500,464	\$35,500,464	\$54,000,464

VSCS Allied Health – level funding				
Global Commitment	\$409,461			
General Fund	748,314			
Total Allied Health	\$1,157,775			



FY2021 Budget Request

Continue to increase funding for the VSCS to the 30% average funding level of other 71 New England 2-year and 4-year non-land grant public colleges

Fiscal Year	Base Appropriation Request	Increase vs. Prior Year	Cumulative Increase
FY2021	\$35,500,464	\$5,000,000	\$5,000,000
FY2022	\$40,500,464	\$5,000,000	\$10,000,000
FY2023	\$45,500,464	\$5,000,000	\$15,000,000
FY2024	\$50,500,464	\$5,000,000	\$20,000,000
FY2025	\$54,000,464	\$3,500,000	\$23,500,000

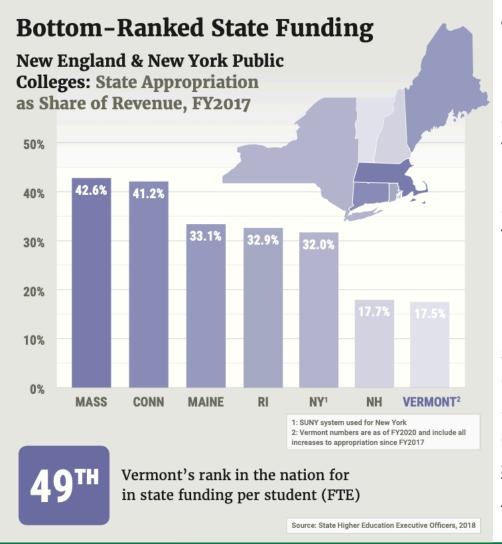


Why is more State funding so critical?

BECAUSE VERMONTERS' ACCESS TO QUALITY PUBLIC COLLEGE IS AT RISK!



Vermont is making a choice...



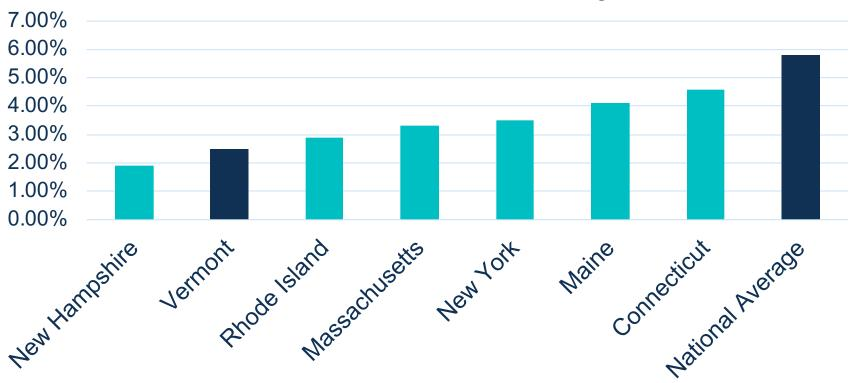
§ 2171. Corporation established; purposes; powers

(a) There is created as a part of the educational system of the State of Vermont a public corporation to be known as "Vermont State Colleges" or any other name that the Board of Trustees, established under section 2172 of this chapter, selects at a meeting duly warned for that purpose, provided that the word "Vermont" shall appear in the selected name. The Corporation shall plan, supervise, administer, and operate facilities for education at the postsecondary level supported in whole or in substantial part with State funds



Vermont is #49... for State Funding Effort

Percent of State Tax Revenues Allocated to Higher Education

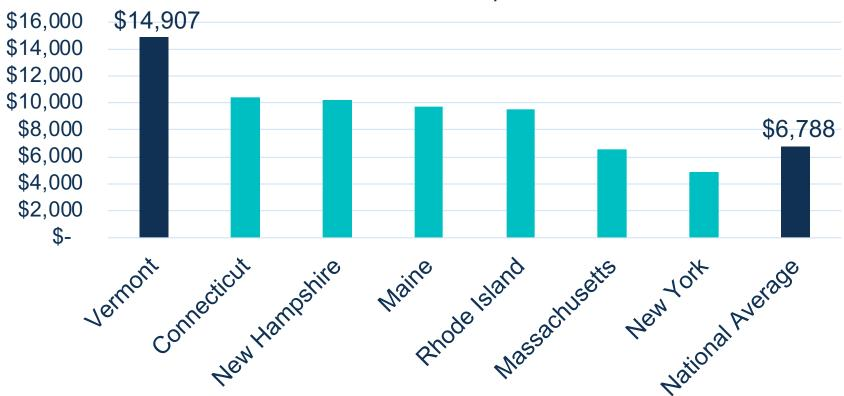


Source: State Higher Education Finance Report FY 2018



Vermont is #1... for Highest Public Tuition Paid by Students

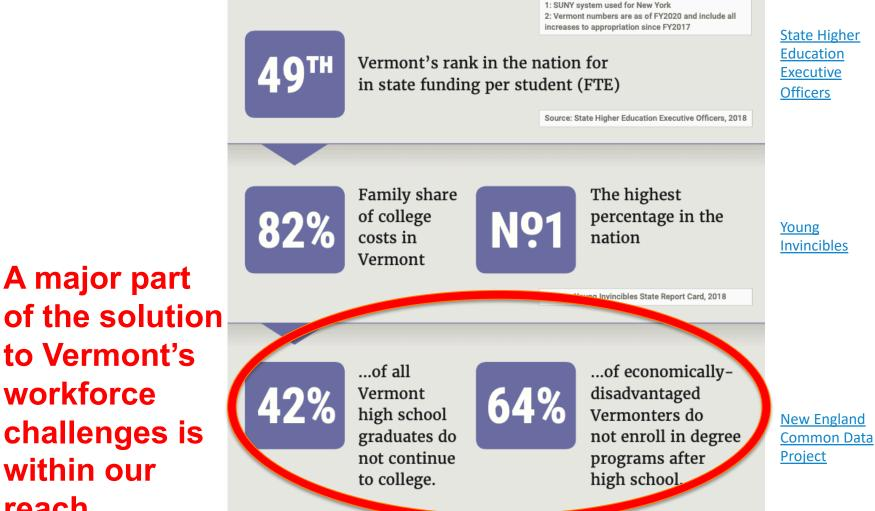




Source: State Higher Education Finance Report FY 2018



A Choice that Impacts Affordability



Source: New England Common Data Project, 2018

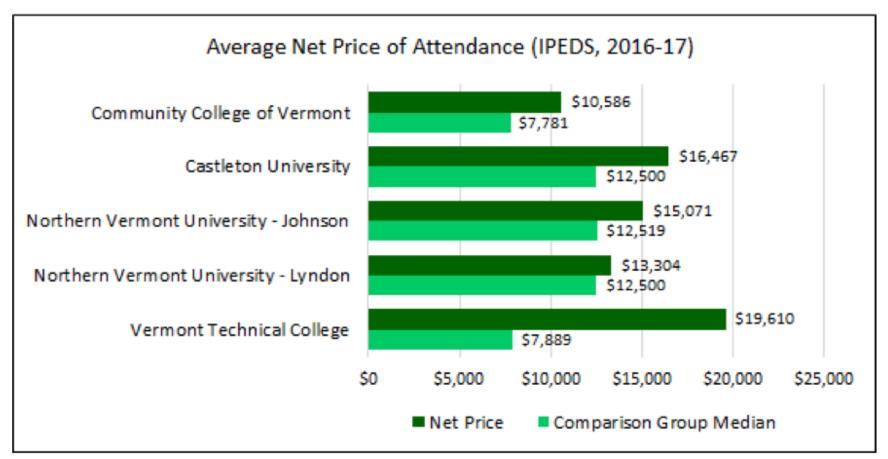


workforce

within our

reach.

Is Studying in Vermont Still Affordable?



Source: IPEDS, 2018

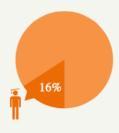


This Choice Matters

Why Postsecondary Attainment Matters

Education beyond high school is a key determinant of economic opportunity and social mobility, but access, affordability, and attainment aren't equitable. Addressing systemic institutional, societal, and policy structures that effect historically marginalized students is both a moral and practical necessity.

Link: https://advancevermont.org





16%

ONLY 16 PERCENT OF VERMONT'S
CLASS OF 2012 FIRST-GENERATION
BOYS OBTAINED A 2 OR 4 YEAR
DEGREE WITHIN 4 YEARS OF HIGH
SCHOOL GRADUATION

75%

THREE-QUARTERS OF VERMONTERS
AGE 16-34 WHO DON'T POSSESS A
CREDENTIAL OF VALUE ARE
INTERESTED IN STARTING OR
FINISHING A COLLEGE DEGREE.

100%

100 PERCENT OF VERMONT'S HIGH-GROWTH, HIGH-WAGE JOBS THROUGH 2028 ARE PROJECTED TO REQUIRE EDUCATION OR TRAINING AFTER HIGH SCHOOL.



Impacts on Working Vermonters

State Funding Per Capita for Postsecondary Institutions and Student Financial Aid Average Student Loan Debt on Completing a Degree Proportion with Debt upon Completing Degree Percentage of Family Income Needed to Pay for College

\$152.47

\$30,651

60%

45%

State funding per capita for postsecondary institutions and student financial aid including degree and nondegree programs Average student loan debt for students in Vermont's 4-year institutions of graduates from
Vermont's public and
private nonprofit 2 and 4year institutions have
accrued student loan debt

of family income is needed for a dependent in a lowincome family to attend a 4-year college

Link: https://advancevermont.org/data-dashboard/#/affordability



2nd Quarter FY2020 Results (\$000)

	FY2020	Outlook as of	Dec 31 vs.
	<u>Budget</u>	<u>31-Dec</u>	<u>Budget</u>
REVENUES			
Castleton University	56,958	55,736	(1,222)
Community College of Vermont	27,504	27,862	358
Northern Vermont University	56,730	52,970	(3,760)
Vermont Technical College	38,715	40,262	1,547
Chancellor's Office	500	500	
TOTAL REVENUES	180,407	177,330	(3,077)
EXPENSES			
Castleton University	56,952	56,487	(465)
Community College of Vermont	27,754	27,962	208
Northern Vermont University	58,496	56,296	(2,200)
Vermont Technical College	38,843	40,193	1,350
Chancellor's Office	500	596	96
TOTAL EXPENSES	182,545	181,534	(1,011)
NET REVENUES/(DEFICIT)			
Castleton University	6	(751)	(757)
Community College of Vermont	(250)	150	400
Northern Vermont University	(1,766)	(3,326)	(1,560)
Vermont Technical College	(128)	69	197
Chancellor's Office	-	(96)	(96)
NET REVENUES/(DEFICIT)	(2,138)	(3,954)	(1,816)
•	-1.2%	-2.2%	-1.0%

Note: Internal financial reports, unaudited



Results Since FY2016 (\$000)

	% FY20 <u>Total</u>	2nd Qtr <u>FY2020</u>	FY2019	FY2018	FY2017	FY2016
REVENUES						
Tuition and Fees	64%	113,879	113,093	110,701	112,047	110,055
State Appropriations	18%	31,938	28,940	28,939	25,938	25,453
Room & Board	14%	24,438	24,126	23,739	24,533	24,564
Sales and Services	2%	4,259	4,534	4,656	5,262	5,454
Other Revenue	2%	2,816	3,218	3,381	3,471	4,811
TOTAL REVENUES	100%	177,330	173,911	171,416	171,251	170,337
EXPENSES						
Employee Wages & Benefits	62%	111,961	109,613	111,893	113,193	114,197
Services, Supplies & Travel	20%	36,019	35,492	35,089	35,976	37,082
Scholarships	11%	19,276	17,332	12,648	10,881	8,662
Utilities	4%	6,816	6,773	5,800	5,475	6,176
Other Expenses	4%	7,212	5,408	4,207	9,023	6,155
TOTAL EXPENSES	100%	181,284	174,618	169,637	174,548	172,273
NET REVENUES		(3,954)	(707)	1,779	(3,297)	(1,936)
		-2.2%	-0.4%	1.0%	-1.9%	-1.1%

Note: internal financial reports, unaudited.



Wages and Benefit Reductions

Employee Costs	FY2014	FY2015	FY2016	FY2017	FY2018	FY2019
Salaries and Wages	82,488,029	79,922,958	78,963,999	79,467,558	79,583,780	78,107,048
Benefits	42,798,448	42,665,064	42,364,668	41,561,708	42,291,707	42,706,911
Total:	125,286,477	122,588,022	121,328,667	121,029,266	121,875,487	120,813,959
Percent change since	FY2014:	-2.2%	-3.2%	-3.4%	-2.7%	-3.6%

<u>Headcount</u>		FY2014	FY2015	FY2016	FY2017	FY2018	FY2019
Full Time		1,090	1,050	1,010	1,006	983	923
Part Time		1,215	1,160	1,123	1,145	1,147	1,107
	Total:	2,305	2,210	2,133	2,151	2,130	2,030
Change since	e FY2014:		(95)	(172)	(154)	(175)	(275)
Percent char	nge since F	Y2014:	-4.1%	-7.5%	-6.7%	-7.6%	-11.9%

Source: Management's discussion and analysis (unaudited) from annual financial statements.



Actions Taken in FY19 to Enhance Mission and Reduce Costs

- Shared Services: Grants compliance centralized; payroll and benefits administration consolidated with new software
- New online learning management and advising systems
- Full-time faculty contract completed, reducing retirement contribution by almost 20% across the System and introducing mandatory high-deductible health plan for new employees
- Northern Vermont University completed its first full year of operations as a unified entity on June 30, 2019. Castleton University launched resort management program at Killington (Green Mountain College) and nursing program in Bennington (Southern Vermont College); Vermont Tech launched radiological sciences program in Williston (College of St. Joseph); Northern Vermont University launched a M.S. in Clinical Mental Health Counseling (SNHU)



Ongoing Savings and Efficiencies

- \$9.3 million Decrease in Northern Vermont University's 2nd quarter FY2020 result compared to 2016 Unification Study's budget projection
- \$3.6 million Annual savings from multi-year restructuring of Castleton University's operations
- \$1.0 million Annual health care cost savings from addition of highdeductible health plan
- \$1.3 million Annual retirement cost savings from 25% reduction to employer 403(b) plan contribution
- \$12.0 million Total debt service relief and savings from 2017 debt restructuring and 2020 debt refinancing
- \$4.5 million Personnel savings from 275 or 11.9% fewer employees compared to FY2014, a 3.6% total reduction despite annual salary and health care benefit cost increases of nearly 4%



New Programs & Partnerships for High-Demand VT Workforce Needs

Certificates

Clinical Medical Assisting (CCV) Funeral Director (CCV) Graphic Design (CCV)

Registered Apprenticeships

Manufacturing Production Technician (CCV)
Medical Assisting (CCV)
Pharmacy Technician (CCV)
Advanced Manufacturing (VT Tech)
Industrial Maintenance (VT Tech)
Licensed Practical Nursing (VT Tech)

Associate and Bachelor's Degrees

Data Science (Northern VT U)
Digital Communications (Northern VT U)
Early Childhood and Special Education (Castleton)
Radiologic Science (VT Tech)
Wildlife and Forest Conservation (Castleton)

Graduate Programs

MBA (Castleton) Leadership Studies (Northern VT U)

"Learn & Earn" Employer Partnerships

Castleton Resort and Hospitality Management Program at Killington Resort

Global Foundries Technician Apprenticeship Program with credits at Vermont Tech

CCV and Vermont Tech LPN Training Program at Central Vermont Medical Center

Brattleboro Memorial Hospital Accelerated Medical Assistant Program at CCV



Serving Vermont Students by Securing the Future of the VSCS

Challenges Identified in Whitepaper	VSCS Institutions Planning to Meet New Metrics
Historically weak demographics	Consistent positive operating results
Bottom-ranked State support	Sustainable campus configurations
Accelerating pricing pressures	consistent with realistic enrollment and
Barriers to adaptability	revenue projections
Changing student preferences and attitudes	Increased opportunities for non-traditional
Disruptive technology and delivery	students
	Improved affordability for students
	Improved retention and graduation rates
	Increased system collaborations

Serving Vermont Students by Securing the Future of the VSCS

- 1. Review of Chancellor's Office Services, Staffing, Expenses, Location (March 2020)
- 2. VSCS Presidents Report to Trustees on Action Steps (June 2020)
- 3. VSCS Board Committee Review of Current Initiatives and Recommendation of Potential Actions (through 2020):
 - Improve transparency of transfer processes and pathways
 - Accelerate use of open educational resources to lower textbook expenses
 - Adopt flexible and faster degree completion strategies
 - Increase number of industry-recognized credentials offered
 - Improve retention and graduation rates
 - Review shared services and consolidated business functions
 - Develop additional alternative revenue streams



Minimum FY21 Request to Continue Progress

Inflationary Increase:

- Continue the \$500,000 of one-time funds in FY2020 as ongoing base funding in FY2021, along with a three percent inflationary increase on a base appropriation of \$31,000,000 or \$930,000.
- >= \$1.43 million increase for FY2021

For further information...

VSCS Impact Statement – 2018-2019

VSCS Financial Reports

VSCS Website

Secure the Future

Colleges:

Castleton University
Community College of Vermont
Northern Vermont University
Vermont Technical College

