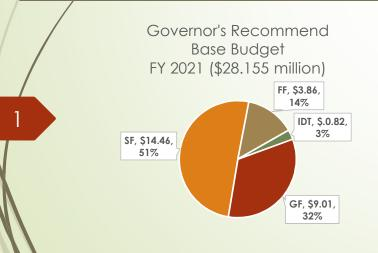
# Agency of Agriculture, Food and Markets FY 2021 Budget Presentation

House and Senate Appropriations Committees 2020 Legislative Session Agency of Agriculture, Food & Markets FY 2021 Governor's Recommend Base Budget

**MISSION:** Facilitate, support and encourage the growth and viability of agriculture while protecting the working landscape, human health, animal health, plant health, consumers and the environment.

VISION: Help develop a safe, secure, ecologically responsive, profitable and fair local foods system for Vermont and Vermont customers which will enable Vermont to be a leader and participant in the global food system. The Agency will do this by assuming a leadership position important to the evolving food system, through access to and the application of resources (human, financial, social and environmental) and by supporting the creation of new opportunities.



#### FY 2021 SUMMARY & HIGHLIGHTS

- \$181,310 GF increase over FY 2020 appropriated
- 6 Exempt, 132 Classified positions
- Online licensing & registration launched in October 2019. Received over \$943,184 in credit card/ACH payments between October and December 2019
- PHARM Division excited about explosion of hemp industry
- Water Quality Division continues to interact with farmers on multiple stakeholder groups
- Animal Identification requirements changing at the federal level and expectations of consumers for traceability

### <sup>2</sup> The Agency is comprised of six appropriations

- Administration
- Food Safety, Consumer Protection
- Agricultural Development
- Public Health & Agricultural Resource Management
- Vermont Agricultural and Environmental Laboratory
- Agricultural Water Quality
- The Agency budget maintains staffing and operations to ensure the main areas of focus for the Agency.
  - Water Quality
  - Regulation of feed, seed, fertilizer and pesticide and burgeoning hemp industry
  - Jobs Agricultural Development, New Businesses and Markets, Fair Marketplace
  - Food Safety and Consumer Protection Food Safety Modernization Act, Animal Health, Dairy, Meat and Weights and Measures

Internal service costs such as Fee for Space, insurances, VISION, etc., are allocated throughout the Agency, generally based on number of positions.

FY'21 Total Budget - \$28,155,015

3

- \$ 9,012,820 General Fund at 32%
- \$14,456,898 Special Funds at 51%
- \$ 3,862,456 Federal Funds at 14%
- \$ \u00e922,841 Interdepartmental Transfer at 3%

### Areas of Increase by Fund Category:

- \$1,752,115 Net Increase Over FY'20 (6.6% increase)
- \$ 181,310 General Fund (2.1%)
- \$ 1,235,890 Special Funds (9.3%)
- \$ 226,236 Federal Funds (6.2%)
  - \$ 108,679 Interdepartmental Transfer (15.2%)

#### Areas of Increase:

4

- \$ 600,497: Increase in Statewide Clean Water Fund Grants
- \$ 315,144: Annualized Pay Act; \$146,456 = General Fund Portion
- \$ 75,223: Internal Service Funds increase All Funds
- \$ 45,624: Worker's Comp Insurance Premium All Funds
- \$ 923,411: Ten positions
  - 3 Positions from S.58, Sec.4, Act 44 Gen Counsel, Ag Res Mgmt Spec II, Compliance Spec Special Funds
  - 2/Positions from H.205, Sec.8, Act 35 Ag Res Mgmt Spec, Pollinator Health Spec. Special Funds
  - Ag Dev Spec. (JFO #2945), Ag Water Qual Spec II (JFO #2951), Ag Engineer I (JFO #2952) Fed & ITD Funds
  - 2 Water Quality Specialist I Positions from Position Pool from Transfer from the Clean Water Fund to the Agricultural Water Quality Special Fund – Special Funds

#### Areas of Decrease:

- \$ (156,950): Removal of placeholder for new hemp fees- Spec Funds
- \$ (12,447): IT Lifecycle changed from 4-year replacement cycle to 5-year cycle All Funds
- \$ (50,157): ADS Service Level Agreement Gen & Spec Funds
- \$ (54,224): MOU for NEIWPCC Ended IDT Funds

Position I	Movement and Additions	Administration	Food Safety Consumer Protection	Agricultural Development	-	Environmental	Water Quality	Total
Y 2020 Total		12	40	16	19	14	27	128
* Limited Service Position	Agriculture Development Specialist I - JFO #2945			1				1
* Limited Service Position	Agricultural Water Quality Specialist II - JFO #2951						1	1
* Limited Service Position	Agricultural Engineer I - JFO #2952						1	1
Classified Full Time Position	Water Quality Specialist I (Clean Water Funding from CWB)						1	1
Classified Full Time Position	Water Quality Specialist I (Clean Water Funding from CWB)						1	1
Exempt Full Time Position	General Counsel I S.58 Sec.4 (Act 44)	1						1
Classified Full Time Position	Agri Resource Mgt Spec II - S.58 Sec. 4 (Act 44)				1			1
Classified Full Time Position	Agri Resource Mgt Spec II - H.205 Sec. 8 (Act 35)				1			1
Classified Full Time Position	Pollinator Health Specialist - H.205 Sec. 8 (Act 35)				1			1
Classified Full Time Position	Compliance Specialist - S.58 Sec. 4 (Act 44)				1			1
Internal Position	Agriculture Develop Spec III - position 280063		(1)	1				0
Movement	Agriculture Develop Spec I - position 280161		(1)	1				0
Y 2021 Total		13	38	19	23	14	31	138

**High Profile Budget Items** 

Program	GF Funding Level
Fair Stipend	\$110,000
2+2 Farm Scholarship	\$170,222
Farm to Plate	\$135,000
Natural Resource Conservation Council	\$112,000
Farm to School	\$171,875
Local Foods Grants	\$30,000
Working Lands	\$594,000
*** Governor's One Time Increase	\$750,000

6

#### **Crosswalk Overview – Administration**

7

	General \$\$	Special \$\$	Federal \$\$	Total \$\$
Administration: FY 2020 Approp	979,008	714,922	431,222	2,125,152
Personal Services:				
Annualization of Pay Act	49,500	14,141	10,885	74,526
New Classified Position - General Counsel I - position 287010 -		153,538		153,538
S.58 Sec.4 (Act 44)				
Vacancy Savings	(1,980)			(1,980)
Worker's Compensation Insurance Premium			4,480	4,480
Contractual Services (IT maintenance contracts)			2,083	2,083
Operating:				
IT Lifecycle- 5 Yr Replacement Cycle and Phone Savings			(2,847)	(2,847)
Internal Service Fees - ADS 516685, DHR, FFS, VISION, WC,			11,317	11,317
Gen Liability, Property & Commercial Insurance Account				
Single Audit Allocation			1,446	1,446
ADS Service Level Agreement 516660		3,765		3,765
Subtotal of increases/decreases	47,520	171,444	27,364	246,328
FY 2021 Governor Recommend	1,026,528	886,366	458,586	2,371,480

S.58 Exempt Hemp Position – General Counsel

IT Lifecycle – Year Replacement Cycle and Phone Savings – 5-year replacement cycle to 4-year replacement cycle – Agency wide effort to save money

#### Crosswalk Overview – Food Safety Consumer Protection

	General \$\$	Special \$\$	Federal \$\$	Transfer \$\$	Total \$\$
Food Safety Consumer Protection: FY 2020 Approp	2,895,182	3,644,093	1,253,186	7,000	7,799,461
Personal Services:					
Annualization of Pay Act	101,929	(8,713)	(22,468)		70,748
Position Movement - *OUT to Agricultural Development* - position 280063	(72,174)		(24,058)		(96,232)
Position Movement - *OUT to Agricultural Development* - position 280161			(85,058)		(85,058)
Temporary Position - Apiary moved to Public Health & Ag Resource Mgmt	<b></b>	(12,000)			(12,000)
Vacancy Savings	(1,190)				(1,190)
Worker's Compensation Insurance Premium	8,525	404			8,929
Contractual Services (IT maintenance contracts)	1,459	500	114		2,073
Operating: /					
Miscellaneous Operating Changes	(1,544)	500			(1,044)
Internal Service Fees - ADS 516685, DHR, FFS, VISION, WC, Gen Liability, Property & Commercial Insurance Account	12,033	(1,810)	369		10,592
Internal Service Fee - ADS Service Level Agreement	(12,615)	(12,616)			(25,231)
IT Lifecycle- 5 Yr Replacement Cycle and Phone Savings	(5,627)				(5,627)
Subtotal of increases/decreases	30,796	(33,735)	(131,101)	0	(134,040)
FY 2021 Governor Recommend	2,925,978	3,610,358	1,122,085	7,000	7,665,421
One Time Planned Expenditures:					_
Food Safety & Consumer Protection - Animal Health- Radio Frequency ID Tags - One Time Appropriation	➡ 25,000				25,000

Position Movement – 2 positions moved to Ag Dev; Temp Apiary position moved to PHARM

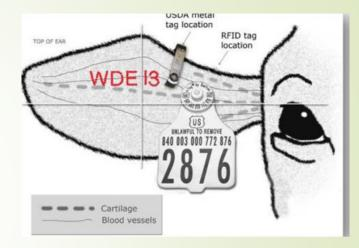
IT Lifecycle – Year Replacement Cycle and Phone Savings – 5-year replacement cycle to 4-year replacement cycle One Time Appropriation for Radio Frequency ID Tag Initiative – cost share program w/ farmers & livestock industry

#### 9

#### Food Safety Consumer Protection One-Time Initiatives

- PILOT RFID Tags Cost Share Program \$25,000 General Funds
- National Level change from free metal ear tags for identification to Radio Frequency ID tags
- USDA timeline interrupted implementation timeline unknown
  - Farmer cost currently free metal ear tags
  - RFID Tags between \$1.70 to \$3.00 per tag
- More advantages to RFID tags
  - Accountability to livestock product label claims
  - Export livestock internationally
  - Animal health & production data tracking capabilities

Pilot program to provide cost share to farmers and the livestock industry for early adopters





#### 10

#### Crosswalk Overview – Ag Development

	General \$\$	Special \$\$	Federal \$\$	Total \$\$
Agricultural Development: FY 2020 Approp	2,100,030	688,828	1,404,693	4,193,551
Personal Services:				
Annualization of Pay Act	14,112	21,764	40,441	76,317
Position Movement - *IN from Food Safety & Consumer Protection* Agriculture Develop Spec III - position 280063	72,174		24,058	96,232
Position Movement - *IN from Food Safety & Consumer Protection* Agriculture Develop Spec I - position 280161			85,058	85,058
New Limited Service Position - Agriculture Develop Spec I - position 280163 - JFO#2945			67,396	67,396
Worker's Compensation Insurance Premium	7,569	279		7,848
Vacancy Savings	(3,451)			(3,451)
Operating:				
IT Lifecycle- 5 Yr Replacement Cycle and Phone Savings	(3,546)		3,600	54
Internal Service Fees - ADS 516685, DHR, FFS, VISION, WC, Gen Liability, Property & Commercial Insurance Account	(9,781)	3,179	20,000	13,398
Internal Service Fee - ADS Service Level Agreement	(5,566)			(5,566)
Miscellaneous Operating Changes	(7,310)	(7,950)	12,370	(2,890)
Subtotal of increases/decreases	64,201	17,272	252,923	334,396
FY 2021 Governor Recommend	2,164,231	706,100	1,657,616	4,527,947
One Time Planned Expenditures:				
Ag Dev- Working Lands Governor's Initiative - One Time Appropriation	750,000			750,000

- 2 Positions moved in from Food Safety Consumer Protection
- 1 New Limited Service Position Ag Dev Specialist I; JFO 2945 Acer Maple Grant Grant
- > IT Lifecycle Year Replacement Cycle and Phone Savings 5-year replacement cycle to 4-year replacement cycle
- One Time Appropriation for Governor's Initiative Working Lands

#### **Agricultural Development One-Time Expenditure**

- Working Lands Enterprises Initiative General Fund -\$750,000
- Base Budget \$594,000 for grants

11

- Due to strong collaboration over the past eight years, across three agencies and due to staff with experience in the private sector, the Initiative is now poised to increase scale of projects, drive innovation, and add both jobs and revenue growth to agriculture and forestry businesses.
  - Working Lands Enterprise Board received 104 Business grant applications, totaling requests of \$4.6 million. 27 opplications were dairy projects for a total ask of \$1.43 million.
  - Since 2012, over \$6.1 million dollars invested from Working Lands Enterprise Fund, and over 10 million dollars leveraged – reaching all 14 counties, resulting in over \$27 million in sales revenues and over 500 jobs created.

\$750,000 added one-time from General Funds to continue the excellent Economic Development work in Rural Communities

- $\succ$  \$6.1 million invested since 2012
- Leveraging an additional \$10 million
- 500 jobs created and \$27 million in added sales revenue





12

#### Crosswalk Overview – Public Health & Ag Resource Management (PHARM)

	Conoral f	Createl ff	Endoral <sup>¢¢</sup>	Interdept'l	Total ff
Public Health & Ag Resource Management: FY 2020 Approp	730.945	Special \$\$ 1,816,068	454,022		Total \$\$ 3,256,553
Personal Services:	100,040	1,010,000	404,022	200,010	0,200,000
Annualization of Pay Act	(2,296	) 24,507	34,220	4,088	60,519
New Classified Position - Agri Resource Mgt Spec II - position 280167 - H.205, Sec. 8 (Act 35)	(2,200	99,772	01,220	1,000	99,772
New Classified Position - Agri Resource Mgt Spec II - position 280168 - S.58, Sec. 4 (Act 44)		70,007			70,007
New Classified Position - Pollinator Health Specialist - position 280169 - H.205, Sec. 8 (Act 35)	4	87,673			87,673
New Classified Position - Compliance Specialist - position 280166 - S.58, Sec. 4 (Act 44)		123,176			123,176
Temporary Position - Apiary moved to Public Health & Ag Resource Mgmt from Food Safety Consumer Protection	1	12,000			12,000
Vacancy Savings	92	· · · ·			92
Removal of One Time Placeholder for New Hemp Fees		(156,950)			(156,950)
Shifted Pesticide Disposal Contracts to Grants to Waste Districts		(72,000)			(72,000)
Worker's Compensation Insurance Premium	2,150				10,658
Contractual Services (IT maintenance contracts)		4,168			4,168
Operating:					
IT Lifecycle- 5 Yr Replacement Cycle and Phone Savings	(6,833	) 7,932			1,099
Miscellaneous Operating Changes	(1,050		4,000	20,000	1,449
Internal Service Fees - ADS 516685, DHR, FFS, VISION, WC, Gen Liability, Property & Commercial Insurance Ad	ccount 66,601	(42,387)			24,214
Internal Service Fee - ADS Service Level Agreement		(3,026)			(3,026)
Grants:					
Pesticide Disposal Fund Grant (formerly 3rd party contracts)		72,000			72,000
Subtotal of increases/decreases	58,664	213,879	38,220	24,088	334,851
FY 2021 Governor Recommend	789,609	2,029,947	492,242	279,606	3,591,404

4 New Classified Positions: H.205 – Ag Resource Mgmt Spec III & Pollinator Specialist; S.58 – Ag Resource Mgmt Spec II & Compliance Spec.

Apiary Temporary Position moved internally from FSCP to PHARM

Removal of Placeholder from New Hemp Fees

> Pesticide Disposal Contracts to the Waste Districts have been changed to a grant designation as a result of guidance from Bulletin 3.5

IT Lifecycle – Year Replacement Cycle and Phone Savings – 5-year replacement cycle to 4-year replacement cycle

#### 13

#### Crosswalk Overview – VT Agriculture & Environmental Lab (VAEL)

			Interdept'l	_
	General \$\$	-	Transfer \$\$	Total \$\$
VT Agriculture & Environmental Lab: FY 2020 Approp	921,265	1,536,479	64,213	2,521,957
Personal Services:				
Annualization of Pay Act	(25,051)	10,489	816	(13,746)
Vacancy Savings	1,002			1,002
Worker's Compensation Insurance Premium	1,872	2,040		3,912
Contractual Services (IT maintenance contracts)		4,167		4,167
Operating:				0
Maintenance Contracts for New Lab Equipment		30,000		30,000
Rental of 3 Tanks for Various Laboratory Gases		➡ 35,000		35,000
IT Lifecycle- 5 Yr Replacement Cycle and Phone Savings	(1,921)			(1,921)
Internal Service Fees - ADS 516685, DHR, FFS, VISION, WC, Gen	(2,806)	(613)		(3,419)
Liability, Property & Commercial Insurance Account				
Internal Service Fee - ADS Service Level Agreement		(7,564)		(7,564)
Miscellaneous Operating Changes		(2,500)		(2,500)
Chemical Waste Shipments (no longer shared cost w/ UVM)		7,000		7,000
Subtotal of increases/decreases	(26,904)	78,019	816	51,931
FY 2021 Governor Recommend	894,361	1,614,498	65,029	2,573,888

3 Tanks for Various Lab Gases (Rental and Fuel)

> New maintenance contracts needed for lab equipment

IT Lifecycle – Year Replacement Cycle and Phone Savings – 5-year replacement cycle to 4-year replacement cycle

Chemical Waste Shipments (no longer a shared cost with UVM) since relocation

#### 14

Crosswalk Overview – Ag Clean Water Initiative

	Concerct ff	Created ##		Interdept'l	Tatal ##
Ag Clean Water Initiative:	1,205,080	Special \$\$ 4,820,618	93,097	387,431	Total \$\$ 6,506,226
Personal Services:	,,	.,,			
Annualization of Pay Act	8,262	21,414	(1,859)	18,963	46,780
New Limited Service Position - Agri Water Qual Specialist II - position 280165 JFO #2951			40,689	40,689	81,378
New Limited Service Position - Agricultural Engineer I - position 280164 JFO #2952				78,347	78,347
New Permanent Classified Position - Water Quality Specialist I -PG 22 - Ag Water Quality		81,052			81,052
Funding - from Position Pool					
New Permanent Classified Position - Water Quality Specialist I - PG 22 - Ag Water Quality		81,052			81,052
Funding - From Position Pool					
Vacancy Savings	(1,229)				(1,229)
Worker's Compensation Insurance Premium		9,797			9,797
IT Contracts - Parcel Mapping project with AOT completed		(18,500)			(18,500)
Contractual & 3rd party services - MOU for NEIWPCC ended				(54,224)	(54,224)
Operating: /					0
Miscellaneous Operating Changes		(100)			(100)
IT Lifecycle- 5 Yr Replacement Cycle and Phone Savings		(3,205)			(3,205)
Internal Service Fees - ADS 516685, DHR, FFS, VISION, WC, Gen Liability, Property &		19,121			19,121
Commercial Insurance Account					
Single Audit Allocation					
Internal Service Fee - ADS Service Level Agreement		(12,535)			(12,535)
2 New Permanent Classified Positions - Water Quality Specialist I -PG 22 - Ag Water Quality		10,398			10,398
Funding - Workstation Setup					
Grants:					0
Increased State Clean Water Fund Grants		600,497			600,497
Subtotal of increases/decreases	7,033	788,991	38,830	83,775	918,629
FY 2021 Governor Recommend	1,212,113	5,609,609	131,927	471,206	7,424,855

2 New Limited Service Positions-JFO#2951 & 2952; 2 New Permanent Classified Positions – Water Quality Specialist I's from the Position Pool – Clean Water Funding from CWB

- IT Projects Parcel Mapping Project Ended with AOT
- Contracted & 3rd Party Services reduced IDT due to MOU for NEIWPCC ending
- ▶ IT Lifecycle Year Replacement Cycle and Phone Savings 5-year replacement cycle to 4-year replacement cycle
- Increased State Clean Water Fund Grants from the Clean Water Board

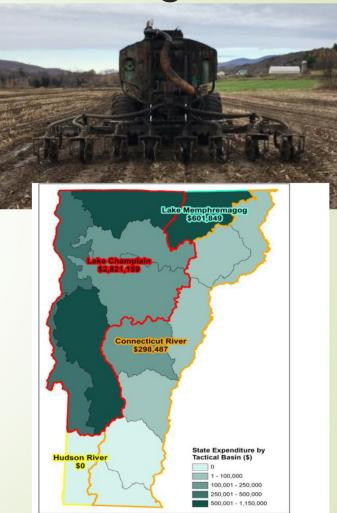
15

Water Quality Initiative – Two Positions from the Pool

### Clean Water Fund total position costs -\$172,502

- 2- Water Quality Specialist I on farm inspectors
- Listening to Vermonters
- More enforcement of Water Quality Regulations

YEAR	INVESTIGATIONS & INSPECTIONS	FARMS RECEIVING ENFORCEMENT ACTIONS	REFERRALS TO ATTORNEY GENERAL'S OFFICE	REFERRALS TO AGENCY OF NATURAL RESOURCES
2016*	379	38	1	1
2017*	505	82	2	18
2018	652	101	7	32
2019	571	98	6	38
	ported for 2016 and 201 State Fiscal Year data.	7 reflect calendar year	reporting, whereas 2	018-2019 data



#### ► PROGRAMMATIC PERFORMANCE MEASURE BUDGET – FOOD SAFETY CONSUMER PROTECTION

OBJECTIVE: To advance a safe and secure food supply within a marketplace that provides fair & equal access to consumers & processors in order to enhance Vermont's working landscape, rural character & local economies.

State Effort to move to Performance Based Budgeting.

Food Safety and Consumer Protection includes 4 programs with specific budgets.

- Meat Inspection
- Animal Health
- Dairy Inspection
- Weights and Measures

Programs	Measure Name	Measure Type	Previous Period Value	Current Period Value	Reporting Period
Food Safety Consumer Protection - <b>Meat</b>	Number of License and/or Registrations	How Much?	1856	1819	SFY
Inspection Program	Number of Inspections Completed	How Much?	3683	3400	SFY
	Number of Compliance Activities	Better Off?	12	28	SFY

		4	F	inancial Info	i		
Programs	Financial Category	GF \$\$	Spec F \$\$	Fed F \$\$	Total funds \$\$	Authorized Positions	\$ Amounts granted out
Food Safety Consumer	FY 2019 Actual expenditures	\$579,429	\$ 40,051	\$983,318	\$1,602,798	13.75	
Protection - Meat Inspection	FY 2020 estimated expenditures	\$633,747	\$ 85,776	\$953,081	\$1,672,604	13.75	
Program	FY 2021 Budget Request for Governor's Recommendation	\$634,886	\$ 80,946	\$945,080	\$1,660,912	13.75	

Agency of Agriculture FY'2	21	Progra	ms	Measure Name	Measure Type	Previous Period Value	Current Period Value	Reporting Period	
Budget		Food S Consun Protecti	ner ion –	Number of License and/or Registrations	How Much?	134	138	SFY	
PROGRAMMATIC PERFORMANCE MEASUR BUDGET – FOOD SAFETY CONSUMER PROTECTION		Animal	Health	Number of Inspections Completed	How Much?	59	70	SFY	
<ul> <li>Food Safety and Consumer Protection</li> </ul>				Number of Compliance Activities	Better Off?	35	68	SFY	
includes 4 programs wit	h				Financial In	nfo			
specific budgets.		Financial	GF \$			All other	Total funds	Authorized	\$ Amounts
Meat Inspection	Programs	Category	СГ ֆ	\$ Spec F \$\$	Fed F \$\$	funds \$\$	\$\$	Positions	granted out
	Food Safety	Category FY 2019 Actual	<b>GF \$</b> \$ 620,5		<b>Fed F \$\$</b> \$ 96,623	funds \$\$			
Meat Inspection	Food Safety Consumer Protection -	Category	\$ 620,5	520 \$ 43,174		funds \$\$ \$ 7,767	\$\$	Positions	
<ul> <li>Meat Inspection</li> <li>Animal Health</li> </ul>	Food Safety Consumer	Category FY 2019 Actual expenditures	\$ 620,5	520 \$ 43,174	\$ 96,623	funds \$\$ \$ 7,767	<b>\$\$</b> \$ 768,084	Positions 5.5	

#### PROGRAMMATIC PERFORMANCE MEASURE **BUDGET – FOOD SAFETY CONSUMER PROTECTION**

Food Safety and **Consumer** Protection includes 4 programs with specific budgets.

#### Dairy Inspection

- Animal Health
- Weights & Measures

1	Consumer of Protection – F Dairy Inspection					Measure Type	Previo Perio Valu	d	Cu Pei Va	Reporting Period				
						How Much?		1905		1887		SFY		Y
					How Much?		3808	3	3415		SFY		Y	
			Numbe Comp Activit	liance		Better Off	Ş	16		2	26		SF	Y
						Fina	nc	ial Info						
Progra	ms	Financial Category FY 2019 Actual expenditures		GF \$\$		Spec F \$\$		Fed F \$\$		funds \$\$	Autho Positi			Amount anted ou
Food S Consur				\$1,093,078	\$	2,876,824	\$	7,075	\$ 3,9	76,977	11.2	25	\$	2,692,3
Protect Dairy Inspec		FY 2020 estimated expenditu		\$1,120,797	\$	2,976,424	\$	36,122	\$ 4,1	33,343	11.2	25	\$	2,750,0
		FY 2021 Request Governor Recomm	for 's	\$1,168,514	\$	3,008,590	\$	-	\$ 4,1	77,104	11.2	25	\$	2,750,0

# PROGRAMMATIC PERFORMANCE MEASURE BUDGET – FOOD SAFETY CONSUMER PROTECTION

Food Safety and Consumer Protection includes 4 programs with specific budgets.

- Meat Inspection
- Dairy Inspection
- Animal Health
- Weights & Measures

Programs	Measure Name	Measure Type	Previous Period Value	Current Period Value	Reporting Period	
Protection –	License and/or Registrations	How Much?	16826	15413	SFY	
Weights and Measures		How Much?	9982	9887	SFY	
	Number of Compliance Activities	Better Off?	76	95	SFY	

			Fi	ina	ncial Info				
Programs	Financial Category	GF \$\$	Spec F \$\$		Fed F \$\$	То	tal funds \$\$	Authorized Positions	\$ Amounts granted out
Food Safety Consumer Protection -	FY 2019 Actual expenditures	\$ 611,401	\$ 536,552	\$	1,834	\$	1,149,787	9.5	
Weights and Measures	FY 2020 estimated expenditures	\$ 509,334	\$ 542,070	\$	173,685	\$	1,225,089	7.5	
	FY 2021 Budget Request for Governor's Recommendation	\$ 484,029	\$ 480,148	\$	85,439	\$	1,049,616	7.5	

PROGRAMMATIC PERFORMANCE MEASURE BUDGET – MOSQUITO (TICK) CONTROL

20

OBJECTIVE: Per 6 VSA Sections 1082-1085 the Mosquitø Control Program exists to conduct statewide surveillance of biting arthropod habitat & provide financial & technical assistance to the Mosquito Control Districts (MCDs) with their nuisance mosquito control efforts.

Programs	Measure Name		Measure Type	Previo Period V		Pari		Reporting Period			
PHARM – Mosquito Tick Contr			How Much?	2997	,	328	80		CY		
Program	Percent Mosc pools with EEE		Better Off?	2.07		0.1		CY			
	Number of Mo collected & ic		How Much?	75637	7	775	501		CY		
			Fina	ancial Info							
Programs	Financial Category	GF \$\$	Spec F \$\$	All other funds \$\$		al funds \$\$	Autho Posit		\$ Amou granted		
PHARM - Mosquito & Fick Control	FY 2019 Actual expenditures	\$ 210,494			\$ 2	210,494	1				
Program	FY 2020 estimated expenditures	\$ 397,526		\$ 85,000	\$ 4	82,526	1		\$ 140,	000	
	FY 2021 Budget Request for Governor's Recommendation	\$ 401,819	\$ 61,658	\$ 170,000	\$ 6	33,477	1		\$ 140,	000	

21

PROGRAMMATIC PERFORMANCE MEASURE BUDGET – Working Lands Enterprise Initiative

OBJECTIVE: To advance entrepreneurism, develop business & increase the value of Vermont raw & valueadded products in order to develop Vermont Agricultural & Forest product economies

Programs		Measure Nam		Measure Type				evious d Value	Current Period Value			Reporting Period	
Ag Development		mber of jobs eated		Bette	Better Off?				501	30			SFY
– Working Lands		al increase in gro ome	Bette	Better Off?			31,(	000,000	\$31,000,000			SFY	
Initiative	inc	erage percento rease in produc tput		How	How Much?				33	50		SFY	
						Fina	ncia	ı <b>l In</b>	fo				
Programs	Financial Category			GF \$\$	Sp	ec F	\$\$	Тс	otal funds \$\$	Authorize Position		т.	Amounts Inted out
Ag Developmen Working Land Enterprise	-	FY 2019 Actual expenditures	\$	710,749				\$	710,749	1	\$	;	535,358
Initiative		FY 2020 estimated expenditures	\$	594,000	\$	14,0	000	\$	608,000	1	\$	;	608,000
		FY 2021 Budget Request for Governor's Recommendation	\$	594,000	\$	14,0	000	\$	608,000	1	\$	5	608,000

#### PROGRAMMATIC PERFORMANCE MEASURE BUDGET – Ag Development - Vermont Produce Program New Measure

The VT Produce Program helps to grow VT's produce industry by aiding produce farms of all sizes & stages of development to meet Food Safety Modernization Act (FSMA) Produce Safety Rule requirements, access markets, & promote public health as sustainable agricultural businesses.

The Produce Program is committed to an educational approach to regulation; produce farms have the opportunity to engage in trainings, on-farm education, & technical assistance to achieve compliance with the Produce Safety Rule and/or improve produce safety on their farm in an effort to reduce foodborne illnesses.

#### Objectives

22

- Help Vermont fruit and vegetable growers implement on-farm produce safety practices through outreach, education, technical assistance, and financial assistance.
- Ensure compliance with the federal Food Safety Modernization Act (FSMA) Produce Safety Rule by conducting annual inspections for all farms covered by the rule.

#### Measures

Number of farms with produce sales enrolled and verified in the VT Produce Portal.

Percentage of Produce Safety Improvement Grantees (PSIG) who indicate new markets reached or current markets maintained.

Total number of support services provided to Vermont produce farms.

23	Progra	ms Me	easure Name		Meas Typ			revious od Value	Current Period Value	Reporting Period
PROGRAMMAT	Develop		with produce sales verified in the VT ortal	s H	low mu	ch?			553	SFY
MEASURE BUDG Vermont Produ	Draduca	e indicate new	Percentage of PSIG grantees who indicate new markets reached or current markets maintained							SFY
Program New Measur	2		Total number of support services provided to Vermont produce farms.			÷ţċ			307	SFY
				l Info						
			,				ancia			
	Pr	rograms	Financial Category	G	F \$\$	Fed F		Total funds \$\$	Authorized Positions	\$ Amounts granted out
	Ag Ve	g Development ermont Produce	Category FY 2019 Actual expenditures	\$ 24	1.75	Fed F \$ 1,062	<b>- \$\$</b> 2,516	Total funds \$\$ \$ 1,062,541	Positions 1 6	granted out \$ 309,191
	Ag Ve	g Development ermont Produce rogram	Category FY 2019 Actual	\$ 24	1.75	Fed F \$ 1,062 \$ 763	= \$\$	<b>Total funds</b> <b>\$\$</b> 1,062,541 \$763,624	Positions1646	granted out

#### Carry Forward Funds – As of July 2019

Administration - \$64,272.33

24

- \$55,639.00 2+2 Program: These funds are needed to supplement the base budget for this program and meet current commitments to enrolled students.
- **\$8,633.33**: Uses of these funds include FY19 expenses not invoiced until FY20; such as VOIP from ADS.

#### Food Safety & Consumer Protection - \$37,787.94

- **\$32,013.50:** Purchase orders and travel authorizations rolled from FY19 to FY20.
- **\$5,774.44:** Uses of these funds include FY19 expenses not invoiced until FY20; such as VOIP and BGS Property Management.

#### Agricultural Development - \$1,307,403.91

- **\$838,247.28 Working Lands:** Funds are obligated through existing grant and contractual agreements.
- \$256,305.00 Farm to School (includes Universal Meals): Funds are obligated through existing grant and contractual agreements.
- **\$27,000.00 Farm to Plate:** Funds are obligated through grant agreements with the VT Sustainable Jobs Fund.
- \$33,256.00 Local Foods: Funds are obligated through existing grant agreements.
- \$37,595.63 Governor's Priorities/Agency's Strategic Plan: These funds are necessary to help advance the Agency's priorities in Ag Education, Literacy and Marketing. Initiatives in these areas help grow the agricultural markets, the Vermont brand and therefore, the Vermont economy.
- \$75,000.00 Strategic Planning: Based off two requests from the Vermont Legislature in the 2019 session Act 83, Section 1 and 2. This was for statewide strategic plans specifically for Vermont dairy and all other Vermont agriculture. The agency was going out to bid for a contract and the contract was in process.
- \$40,000.00 Position: This position was repurposed from Food Safety Consumer Protection Division to Agricultural Development Division to continue to support the Governor's goal of economic development for the State.

25

Carry Forward Funds – As of July 2019 (con't)

- Labs, Agricultural Resource Management & Environmental Stewardship Division \$230,978.82
  - \$228,879.65 Mosquito Control: 2014 Act 179 Section E.225.1 provides for unexpended funds to be carried forward for mosquito control activities to include addressing public health hazards due to West Nile Virus, EEE or other mosquito-borne illness. The statewide mosquito surveillance program includes surveillance for Zika vectors, as well as enhanced tick surveillance.
  - \$2,099.17: Uses of these funds include FY19 expenses not invoiced until FY20; such as VOIP and BGS Property Management.
- Vermont Agricultural & Environmental Laboratory \$17,586.75
  - \$17,586.75: Uses of these funds include (1) FY19 expenses not invoiced until FY20; such as VOIP and BGS Property Management, (2) any cost over-runs related to the creation and implementation of the new Lab Information Management System, and (3) any cost over-runs or unanticipated costs associated with moving to the new laboratory in Randolph.
- Agricultural Clean Water Initiative \$395,236.90
  - \$395,236.90 Water Quality Funds are obligated through existing grant and contractual agreements.
- Agricultural Water Quality Fund (21933) \$1,346,008.33
  - \$1,346,008.33 Water Quality Funds are obligated through existing grant and contractual agreements.
  - One-Time Appropriations \$1,190,000.00
    - \$15,000.00-2200891807- Grant to VHCB: Funds are fully obligated through an existing grant agreement.
    - \$75,000.00-2200891902-Grant to VHCB: These dollars were just appropriated in the 2019 Legislative Session and will be granted to VHCB in FY20.
    - \$1,000,000.00-2200891903-VT Working Lands Grants: These dollars were just appropriated in the 2019 Legislative Session and will be included in the FY20 granting round for Working Lands.
    - \$50,000.00-2200891904-Mosquito Control: These dollars were just appropriated in the 2019 Legislative Session and were for FY20.
    - \$50,000.00-2200891905-Farm To School Nutrition: These dollars were just appropriated in the 2019 Legislative Session and will be included in the FY20 granting round for Farm To School.

**Carry Forward Funds** 

25

- FY20 Carry Forward Expectations
  - Work to expend all funds in a timely manner
  - Limited carry forward expected

