Agency of Education FY21 Budget Restatement Presentation

August 18, 2020



Agenda

- Executive Summary
- High Level Budget Book Overview
- Agency Ups & Downs. A Deeper Dive
- FY 2020 Revised Carryforward Request
- Questions



Executive Summary

- Governor Originally Recommended FY 2021 budget as submitted across all 12 Appropriations - \$1.977B.
 - This represented a \$90.8M or 4.8% increase over FY 2020
 - \$82.4M or 91% of total increase came from Ed Fund Appropriations
 - \$8.4M or 9% of total increase related to F&A and ES
 - Of this amount only \$147,867 or 2% was for operations
 - The remainder, \$8,167,534 or 98% were Grant dollars



Executive Summary

- Governor Restated FY 2021 budget as submitted represents a net reduction of \$502k or 3%.
 - Reduction by Appropriation:

 Finance & Administrations 	\$127k
 Education Services 	\$183k
 Adult Education & Literacy 	\$108k
 Flexible Pathways 	\$ 60k
State Board	\$ 24k

Restatement budget also includes a reclassification between F&A and ES in the amount of \$6,008,875.



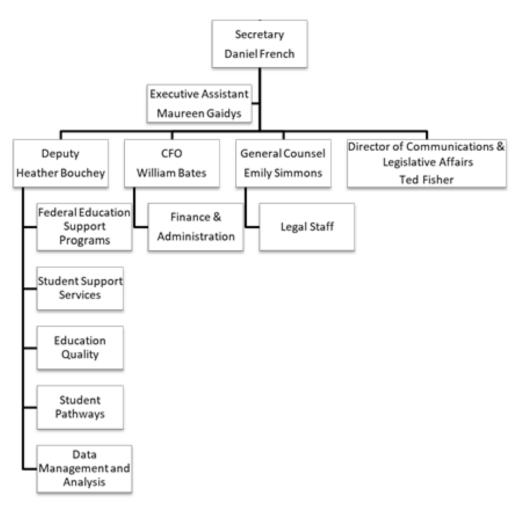
High Level Budget Book Overview

Agency Structure and Staffing

- Agency Operations
 - B.500 Finance & Administration
 - B.501 Education Services

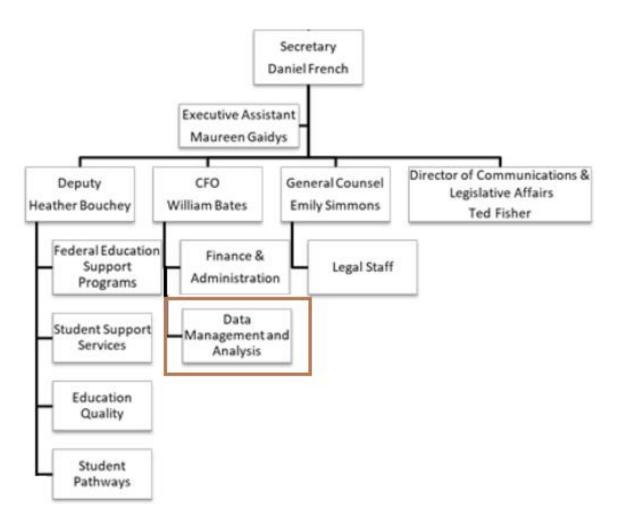


Original Agency Structure

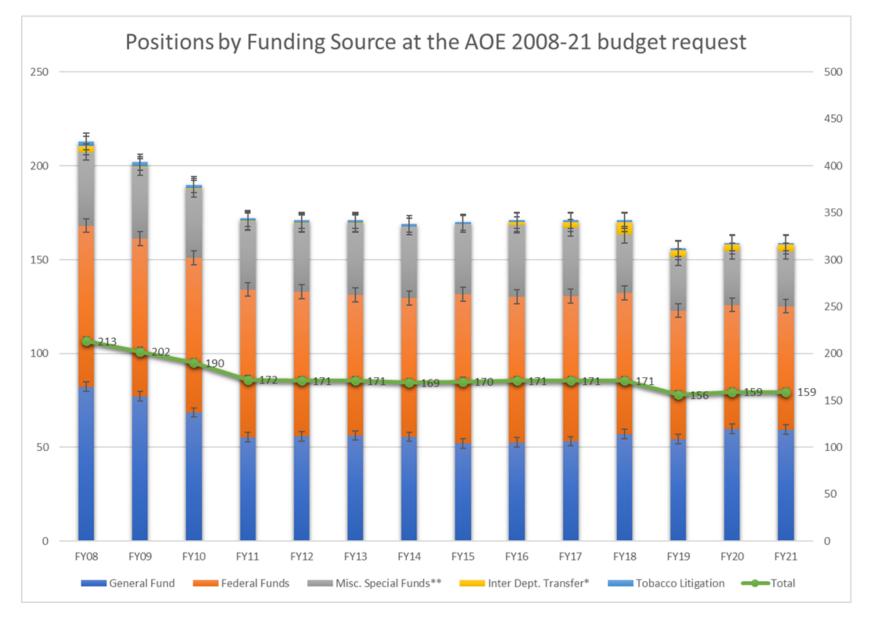




New Agency Structure









Agency Operations

- Two appropriations support the operations of the AOE
 - B.500 Finance and Administration
 - Secretary's Office including Communications; Legal; Finance & Admin; Data Management
 - B.501 Education Services
 - Federal Education and Support Programs; Student Support Services; Education Quality; Student Pathways



B. 500 - Finance and Administration

• Total FY 2021 Restated Budget Request - \$34.02M, an increase of \$5,881,408.

1.	Internal Service Funds	\$	(57,853)
2.	Supplies	\$	(852)
3.	Vacancy Savings	\$	(18,762)
4.	Contracts	\$	(50,000)
5.	Data/Assessment reclass	s <u>\$6</u>	5,008,875
	Total	\$ 5	5,881,408



B. 501 – Education Services

• Total FY 2021 Restated Budget Request - \$138.22M, a (decrease) of \$6,191,971.

1.	Grants	\$	(124,841)
2.	Travel	\$	(15,000)
3.	Vacancy Savings	\$	(43,255)
4.	Data/Assessment reclass	s <u>\$(</u>	<u>6,008,875)</u>
	Total	\$(6,191,971)



Agency Ups & Downs. A Deeper Dive

Line Item	Amount
Internal Service Funds per F&M	(57,853)
Supplies	(852)
Vacancy Savings	(62,017)
Contractual Changes	(50,000)
Grants	(124,841)
Travel	(15,000)
AEL Grants & Adult Diploma	(108,150)
Dual Enrollment	(59,550)
State Board Dues & Travel	(24,042)
Total	(502,305)



FY2020 Revised Carryforward Request

	Purchase					
Line Item	Order		Carry Forward		Reversion	
F & A - General Fund	\$	60,175	\$	77,000	\$	91,312
ES - General Fund		4,930		81,607		123,119
AEL - General Fund		-		662,273		14,497
Flexible Pathways - General Fund		-		575		31,539
State Board		1,000		-		47,417
Act 173 - Advisory Group		-		-		4,534
Act 11 - Restorative Justice		-		150,302		-
Act 173 - Section 13		5,628		209,101		-
Ethnic & Social Advisory Group		-		-		15,091
F & A - Education Funf		329,042		-		115,260
Special Ed Formula		76,822		18,866,583		5,770,436
Sub Total	\$	477,597	\$	20,047,441	\$	6,213,205



FY2020 Revised Carryforward Request

	Purchase				
Line Item	Order	Ca	Carry Forward		Reversion
State-Placed Students	\$ -	\$	1,000,000	\$	3,303,708
Education Spending Grant	-		-		1,907,842
Small School Grant	-		-		596,191
Essential Early Ed	-		-		360,491
Technical Education	-		684,240		1,713,671
Flexible Pathways - Education Fund	-		370,679		-
Act 173 - Education Fund	-		-		2,401
Licensing Fund	-		531,559		-
Post Secondary	-		24,500		-
Private Grants	-		38,580		-
Conference Fees	-		8,234		-
Sub Total	\$ -	\$	2,657,793	\$	7,884,305
Total	\$ 477,597	\$	22,705,234	\$	14,097,510



Questions

