# 925 bed campus in Northwest Vermont Chittenden and Northwest \*\* \*\* Includes closure of

### AHS Future Vision:

925 bed campus by 2028

457 beds for male offenders (including out-of-state offenders)

175 beds for female offenders

120 beds for Federal offenders (revenue producing)

30 booking and receiving beds

50 ADA compliant beds for aging/infirm inmates

30 DOC forensic beds

18 infirmary beds, including 2 hospice and 3 quarantine beds

Woodside Plan B:

25 beds for youthful offenders (one option for Woodside population)

Separate part of campus:

20 high-acuity Forensic beds (DMH)



## Vermont Psychiatric Care Hospital

	Agency of Human Services - Mental Health Facility Inventory														
Facility Name	Facility Type or Capability (Secure Residential, Residential, Hospital, Nursing Home)	Area of Specialty or Services Provided	Population/ Eligibility Group	Facility Ownership Model (Owned, Leased, For Placement)	Facility Location (Physical Address)	Funding Sources (State General Funds, State Special Funds, Federal, Federal Medicaid, Grant)	Annual	Facility Condition Assessment (excellent, moderate or poor)	Cost per bed	Facility Recommendatio n	Current census	Capacity	Facility Value (Estimated cost of replacement)		Staffing for Operations
Vermont Psychiatric Care Hospital (VPCH)	Hospital	Mental Health	Adult Involuntary	IVermont	350 Fisher Rd Berlin, VT	Federal Medicaid - Investment	\$21,781,327	Excellent	\$ 871,253		25	25 beds	24,000,000		177

 Vermont will need to find an alternative way to fund VPCH when IMD expenditure authority ends in 2026

#### Options:

- Consider UVMMC assuming ownership of VPCH if the facility becomes part of a hospital system, the facility could become Medicaid eligible
- Reduce beds to 16 to continue to qualify for Medicaid funding this would put more pressure on an already stressed system and should be considered carefully



## Middlesex Facility - Recommendation

	Agency of Human Services - Mental Health Facility Inventory													
Facility Name	Facility Type or Capability (Secure Residential, Residential, Hospital, Nursing Home)	Area of Specialty or Services Provided	Population/ Eligibility Group	Facility Ownership Model (Owned, Leased, For Placement)	Facility Location (Physical Address)	Funding Sources (State General Funds, State Special Funds, Federal, Federal Medicaid, Grant)	Annual Operating Budget (FY17 actuals)	Facility Condition Assessment (excellent, moderate or poor)		Facility Recommendatio n	Current census	Capacity	Facility Value (Estimated cost of replacement)	Staffing for Operations
Middlesex Therapeutic Community Residence (MTCR)	Intensive Residential/Secur e	Mental Health	SPM/CRT eligible/cour	State of Vermont Owned- Temporary	IMiddlesex VT	Federal Medicaid - Program	\$2,351,781	Moderate/poor - facility is failing and was only designed to be temporary	\$ 335,969	Relocate	7	7 beds		31

- Created under Act 79 in 2012 to meet the needs of patients who no longer require inpatient care, but continue to need intensive services
  - In the custody of DMH Commissioner on an Order of Non-Hospitalization (ONH)
- Temporary facility is failing and must be replaced



#### Woodside - Recommendation

Agency of Human Services - Mental Health Facility Inventory															
Facility Name	Facility Type or Capability (Secure Residential, Residential, Hospital, Nursing Home)	Area of Specialty or Services Provided	Population/ Eligibility Group	Facility Ownership Model (Owned, Leased, For Placement)	Facility Location (Physical Address)	Funding Sources (State General Funds, State Special Funds, Federal, Federal Medicaid, Grant)	Annual	Facility Condition Assessment (excellent, moderate or poor)		Facility Recommendatio n	Current census	Capacity	Facility Value (Estimated cost of replacement)		Staffing for Operations
Woodside Juvenile Rehabilitation Center	Residential	Mental Health	Ages 10-17	Vermont	26 Woodside Drive East Colchester, VT	Federal		Moderate	\$ 193,146	Replace as recommended by the feasibility study	15	30 beds	\$20,000,000	\$3,000,000	50

- 30-bed residential treatment facility serving youth ages 10-18 in the custody of DCF with a delinquency charge or adjudication
- Recommendation: Replace Woodside on the current site to serve youth in a more appropriate therapeutic setting
  - Plan B (if Medicaid funding is not secured) would be to build capacity for youthful offenders as part of the larger campusstyle facility proposed for 2028



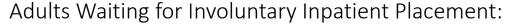
## Designated Hospitals

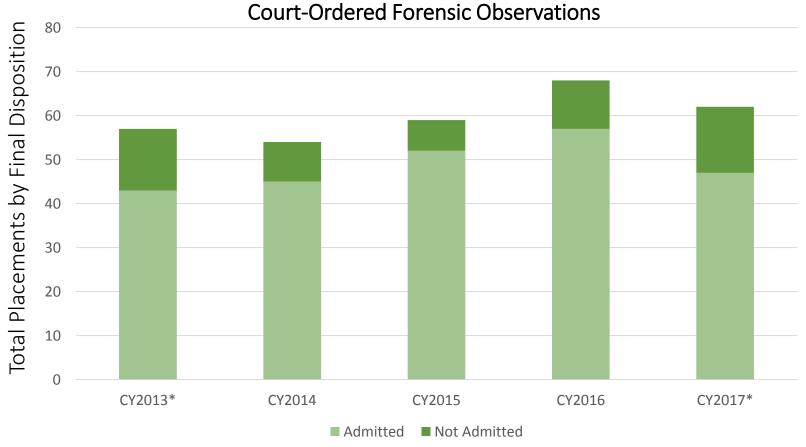
Agency of Human Services - Mental Health Facility Inventory														
Facility Name	Facility Type or Capability (Secure Residential, Residential, Hospital, Nursing Home)	Area of Specialty or Services Provided	Population/ Eligibility Group	Facility Ownership Model (Owned, Leased, For Placement)	Facility Location (Physical Address)	Funding Sources {State General Funds, State Special Funds, Federal, Federal Medicaid, Grant)	Annual Operating Budget (FY17 actuals)	Facility Condition Assessment (excellent, moderate or poor)		Facility Recommendatio n	Current census	Capacity	Facility Value (Estimated cost of replacement)	Staffing for Operations
Brattleboro Retreat - Level 1 Beds	Hospital	Mental Health	IAdults	Brattleboro Retreat	Brattleboro, VT	Federal Medicaid	\$6,285,072		\$ 448,934		14	14 Beds		
Rutland Regional Medical Center	Hospital	Mental Health		Rutland Regional Medical Center	Rutland, VT	Federal Medicaid	\$4,250,298		\$ 708,383		6	6 Beds		

- The possibility of additional psychiatric beds at a current designated hospital should be explored
- Overall number of beds is dependent on the Brattleboro Retreat and the potential phase down of Medicaid coverage for care delivered there



### Court-Ordered Forensic Observations

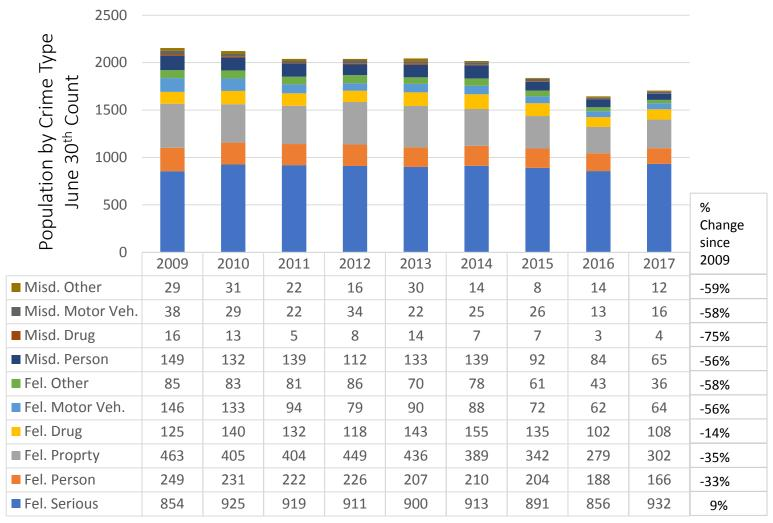




<sup>\*</sup> Partial Years. Reliable data collection for emergency department waits started in March 2013. 2017 data will be finalized by the end of January 2018.



## DOC Population Count by Crime Type



From 2009 to 2017, the Crime Type "Fel. Serious" increased from 40% to 55% of the total DOC beds, and all Felony Crime Types increased from 89% to 94% of total beds, while the total population decreased by 21% (from 2154 to 1705).



## Current vs. Proposed DOC Beds

DOC In-State Facility Capacity											
	Current Capacity	New Campus Proposal									
CRCF	172	Closed									
MVRCF	130	130									
NECC	215	215									
NSCF	420	420									
NWSCF	247	Closed									
SESCF	100	Closed									
SSCF	374	374									
New Campus	N/A	850									
Total In State Capacity	1,658	2,019									
Out of State Caseload	261	0									
Total Capacity	1,919	2,019									
Additional USMS Federal Detainee Beds	N/A	60									
DOC Forensic Unit	N/A	30									
Total New/Increased Bed	N/A	10									

Current facility configuration:

- 72% General Population
- 28% for special uses