



What is Public Health?

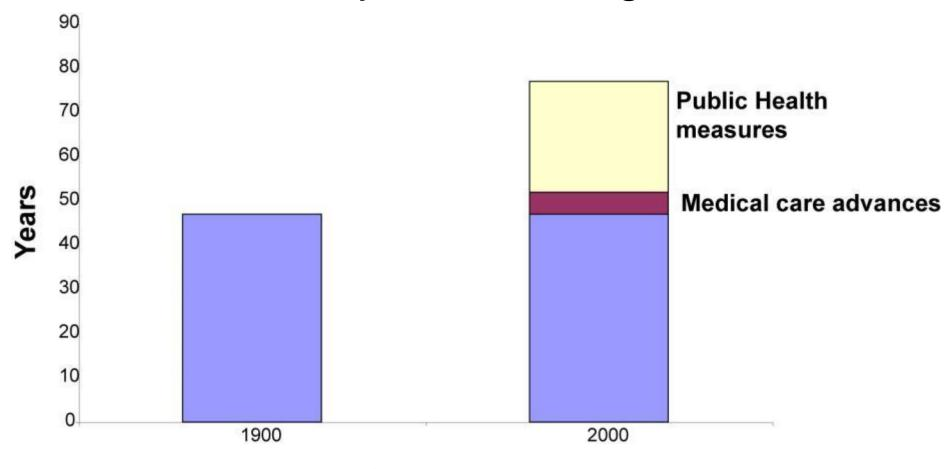
What we, as a society do to collectively assure the conditions in which people can be healthy

- Institute of Medicine, 1988

Public Health = Healthy Populations

Improvements in Longevity

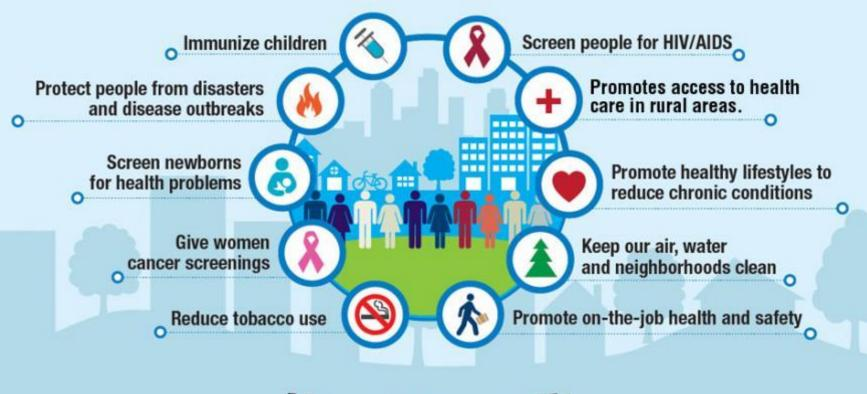
100 years of Progress



Century

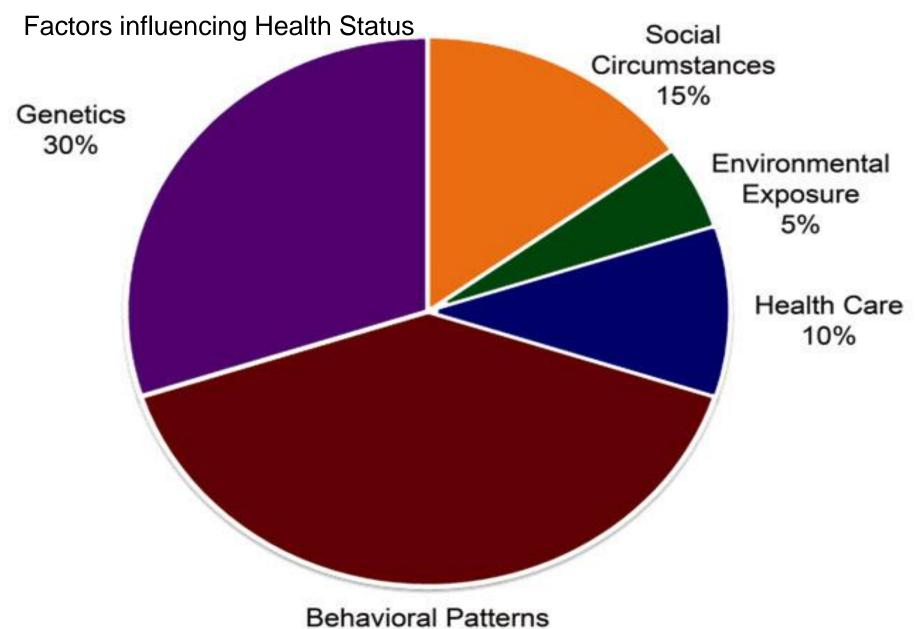
Public health keeps kids healthy and communities strong

Public health and prevention programs in your community:



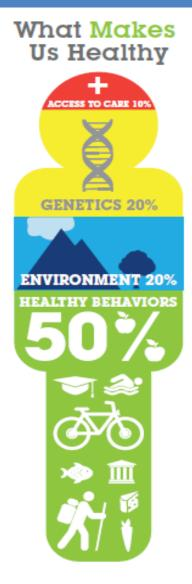
We all benefit

Determinants of Health



40%

Mismatch in Spending

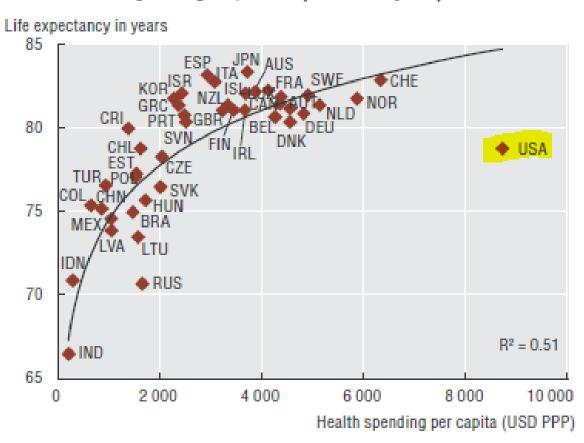


What We Spend On Being Healthy



U.S. High Health Spending ≠ Excellent Health Outcomes

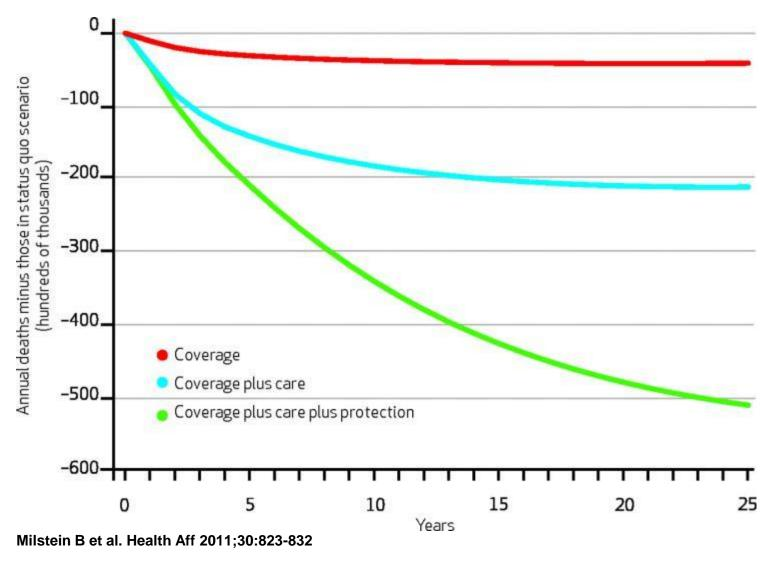
Life expectancy at birth and health spending per capita, 2013 (or latest year)



Source: OECD Health Statistics 2015, http://dx.doi.org/10.1787/health-data-en.

StatLink http://dx.doi.org/10.1787/888933280727

Annual Deaths,
Three Layered Intervention Scenarios, Year 0 To Year 25.



Health Affairs

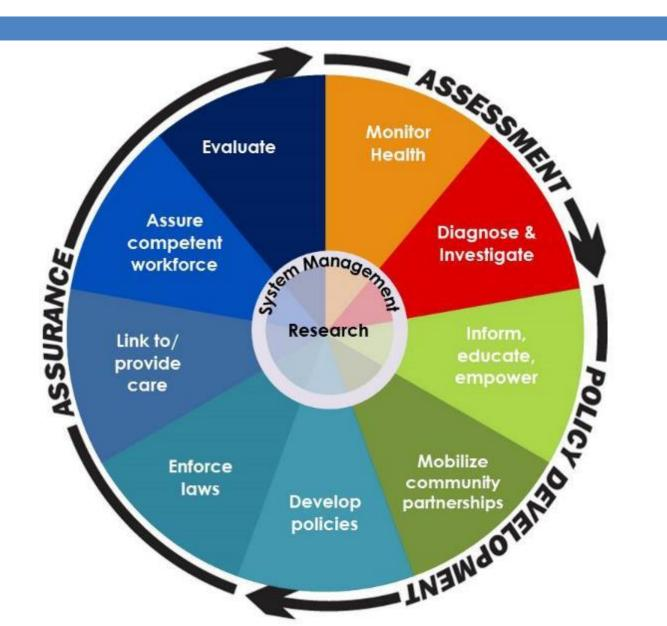
Public Health Practice

Data Driven – What we know about the distribution of disease and disability

 Evidence Based – What we know works to improve health and well-being

 Strategic Prevention – Where we focus our action to address preventable disease and disability

10 Essential Public Health Services



Data to Drive Decisions

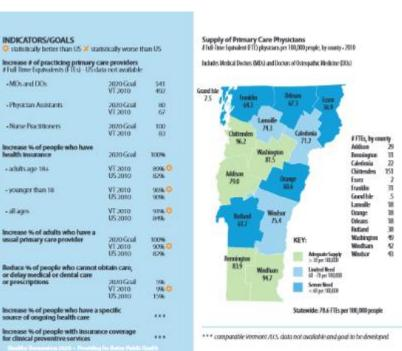
Data to Drive Decisions

Measure characteristics of:

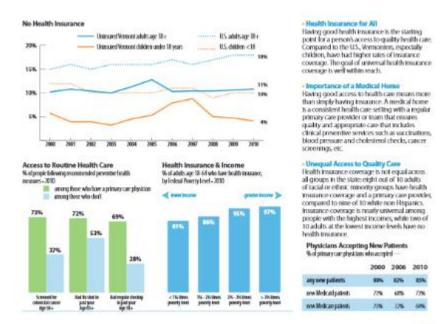
- People
- Places

CO

Over time



- Data to understand causal and noncausal relationships
- Data to plan and evaluate interventions for improvement
 - Prevention improvements
 - Access and systems improvements







Core Measures

Behaviors

- Smoking
- Excessive Drinking
- Drug Deaths
- Obesity
- Physical Inactivity
- High School Graduation

Policies

- Lack of Health Insurance
- Public Health Funding
- Immunization Coverage

Community & Environment

- Violent Crime
- Occupational Fatalities
- Children in Poverty
- Air Pollution
- Infectious Disease

Clinical Care

- Low Birthweight Infants
- Primary Care Physicians
- Dentists
- Preventable Hospitalizations

Health Outcomes

- Diabetes
- Poor Mental Health Days
- Poor Physical Health Days
- Disparities in Health Status
- Infant Mortality
- Cardiovascular Deaths
- Cancer Deaths
- Premature Death





Vermont is still the 2nd 5th healthiest state.

Strengths

- Low prevalence of obesity
- Low violent crime rate
- Low percentage of population without insurance

Challenges

- High prevalence of excessive drinking
- High rate of cancer deaths
- Large disparity in health status by educational attainment

Highlights

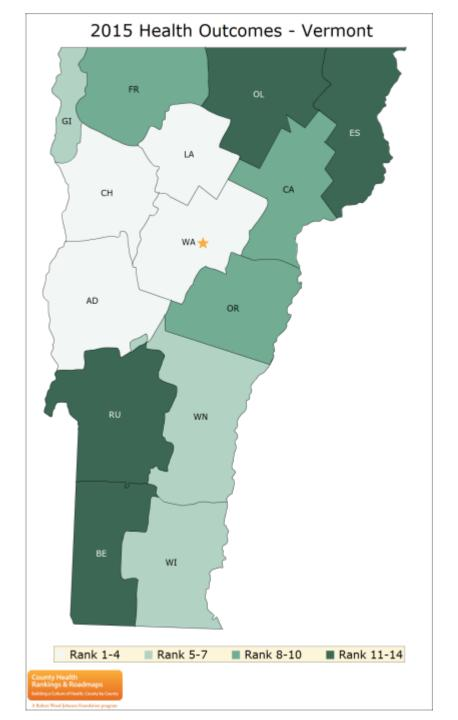
- In the past year, physical inactivity increased 17% from 19.0% to 22.2% of adults.
- In the past year, children in poverty increased 50% from 11.5% to 17.3% of children.
- In the past 10 years, the percentage of the population without health insurance decreased 60% from 11.1% to 4.4%.
- In the past two years, low birthweight increased 15% from 6.2% to 7.1% of live births.
- In the past year, preventable hospitalizations decreased 10% from 43.2 to 38.8 discharges per 1,000 Medicare enrollees.

Vermonters are not equally healthy

The overall rankings in health outcomes represent how healthy counties are within the state. The healthiest county in the state is ranked #1.

The ranks are based on 2 types of measures:

- how long people live
- how healthy people feel while alive



EQUALITY VERSUS EQUITY



In the first image, it is assumed that everyone will benefit from the same supports. They are being treated equally.



In the second image, individuals are given different supports to make it possible for them to have equal access to the game. They are being treated equitably.



In the third image, all three can see the game without any supports or accommodations because the cause of the inequity was addressed. The systemic barrier has been removed.

Evidence Base to Inform Action

State Health Improvement Plan • 2013-2017

















State Health Improvement Plan (SHIP)

The Health Department's priorities:

GOAL 1: Reduce prevalence of smoking & obesity

GOAL 2: Reduce the prevalence of substance abuse and mental illness

GOAL 3: Improve childhood immunization rates

Factors that Affect Health

Smallest Impact

Counseling & Education

Clinical Interventions

Long-lasting
Protective Interventions

Changing the Context to make individuals' default decisions healthy

Socioeconomic Factors

Examples

Condoms, eat healthy be physically active

Rx for high blood pressure, high cholesterol

Immunizations, brief intervention, cessation treatment, colonoscopy

Fluoridation, 0g trans fat, iodization, smokefree laws, tobacco tax

Poverty, education, housing, inequality

Largest Impact



HEALTH IMPACT IN 5 YEARS

Interventions Changing the Context

- •School-Based Programs to Increase Physical Activity
- •School-Based Violence Prevention
- Safe Routes to School
- Motorcycle Injury Prevention
- Tobacco Control Interventions
- Access to Clean Syringes
- Pricing Strategies for Alcohol Products
- Multi-Component Worksite Obesity Prevention

Interventions Addressing the Social Determinants of Health

- Early Childhood Education
- •Clean Diesel Bus Fleets
- <u>Public Transportation: System Introduction or Expansion</u>
- Home Improvement Loans and Grants
- Earned Income Tax Credits
- Water Fluoridation

How do we put this into practice?

- □ Culture of Health:
 - What we do as a society
- □ Health in All Policies (HiAP):
 - What we do through governmental action
- □ Health Impact Assessments (HIA):
 - A tool for assessing impact
- □ Broad range of Public Health Strategies

Building A Culture of Health in Vermont



What is Health in All Policies?

- Collaborative approach to improving the health of all by incorporating health considerations into decision making across sectors and policy areas
- Ensures that decision-makers are informed about health consequences of various policy options during the decision making process



Health in All Policies Task Force

Executive Order No. 7-15

The Health in All Policies (HiAP) Task Force will identify strategies to more fully integrate health considerations into all state programs and policies, and promote better health outcomes through interagency collaboration and partnership.

Opportunities for System-wide Change

- Institutionalize the vision for sustainability and health
 - Criteria and analytic tools to be used by all gov't branches
 - □ Interagency Task Force
- Use existing administrative authority
 - Healthy food procurement
 - Staff wellness programs
 - □ Contract and grant guidance
- Evaluate public policy proposals
- \square State-wide and Municipal Planning (PSB, Act 250, DRBs)

Vermont Examples

- Health & Community Planning
 - Barre Town Plan
 - ECOS sustainability project
- Health & Housing
 - Support and Services at Home (SASH)
 - Indoor Air Quality and Lead Abatement
- Health & Agriculture & Food
 - Community Supported Agriculture (CSA)
 - Farm to School and Farm to Plate
- Health & Transportation
 - Complete Streets
 - ☐ Health Impact Assessment
- Health & State Parks
 - Prescriptions for health



Health Impact Assessment: A Tool for Implementing HiAP

Act 48 Sec. 11. **HEALTH SYSTEM PLANNING**, **REGULATION**, **AND PUBLIC HEALTH**

Charges the state with "recommending a plan to institute a public health impact assessment process to ensure appropriate consideration of the impacts on public health resulting from major policy or planning decisions made by municipalities, local entities, and state agencies."

HIA: Essential Questions

- How will the proposed change impact health
 positively or negatively?
- Are potential health benefits and risks distributed equitably?
- Are there ways in which the proposal can be modified to maximize beneficial impacts and minimize harmful ones?

Health Impact Assessment — HIA

planBTV South End

- Topic: Development of a master plan for the South End of Burlington
- □ Health Impacts studied:
 - Physical activity as it relates to chronic disease
 - Mental health as it relates to depression, social isolation, and stress



Health Impact Assessment — HIA

Paid Sick Leave Policy

- Topic: Effect of a statewide paid sick leave policy
- □ Health Impacts studied:
 - spread of infectious disease especially in child care and food service settings
 - access of domestic violence victims to health and social services and maintain employment.
 - preventable hospitalizations and associated health care costs



Strategic Action for Prevention

3 BEHAVIORS

- No Physical Activity
- Poor Diet
- · Tobacco Use

LDISEASES

- Cancer
- · Heart Disease & Stroke
- Type 2 Diabetes
- Lung Disease

MORE THAN

50
PERCENT
OF DEATHS
IN VERMONT


LEAD TO

RESULT IN

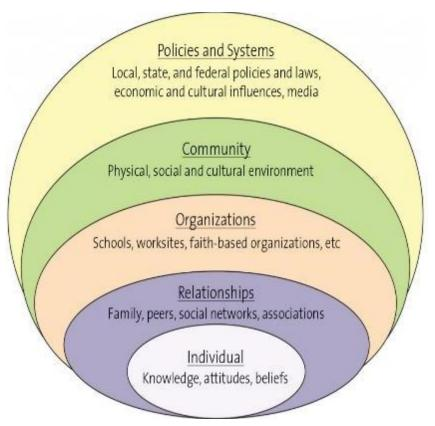
What if we acted as if disease was not inevitable?

Information is not enough

Just telling people how to be healthy doesn't work, we need to change the environment.



Prevention strategies at multiple levels



- Work with state agencies on healthy food procurement and guidelines
- Work with cities and towns on healthy community design
- Work with community organizations to promote second-hand smoke protections
- Support businesses to make workplaces healthier
- Support health care providers to help their patients make healthy changes
- Support Vermonters to take control

Behavioral vs. Standard Economics

Standard Economics

- Make rational decisions to maximize happiness
- Have all needed information
- Market forces correct mistakes

Behavioral Economics

- Experience "bounded rationality"
- Impossible to have all needed information
 - Have limited information-processing abilities anyway
- Make repeated systematic decision errors

Bad popcorn in big buckets:

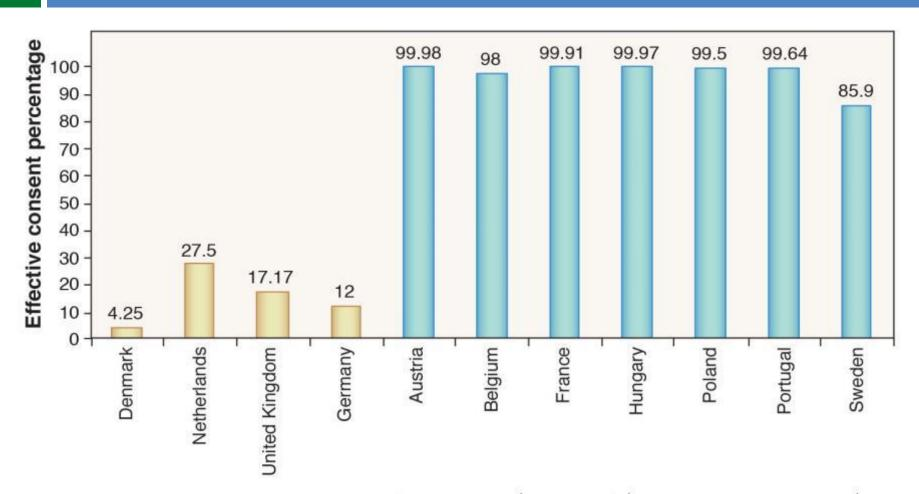
portion size can influence intake as much as taste

- □ Moviegoers in Philadelphia
- Popcorn in medium and large buckets
- □ Fresh and 14 day old popcorn
- □ Large buckets + fresh popcorn +45%
- □ Large buckets + stale popcorn +34%

Wansink and Kim, 2005



Opt-in, Opt-out?



Effective consent rates, by country. Explicit consent (opt-in, gold) and presumed consent (opt-out, blue).

Choice Architecture in Action



Photo: Whole Foods

Eat Well • Move More • Learn Better • Live Longer



Working together to eliminate substance abuse in Vermont

ParentUpVT

Parent hears social media message on Pandora and links to ParentUp tips on how to talk with their kids about substance abuse.

School-based Substance Abuse Services

High school student does presentation to school board on Youth Risk Behavior Survey.





Vermont's Most Dangerous Leftovers

Patient sees "Most Dangerous Leftovers" poster in doctor's office; decides to bring unwanted medication to a local drug take-back program.

Recovery Centers

Family member gets recovery coaching at local Turning Point Center.



STOPPEN S

Community Coalitions

Local partners find most residents support reduced alcohol and tobacco ads in their community.

SBIRT

A relative falls and goes to the emergency department; receives a screening and has access to brief intervention and referral to treatment.







Care Alliance for Opioid Addiction (Hub & Spoke)

Concern about a family member's opiate use leads to referral to treatment programs.

Impaired Driver Rehabilitation Program (Project CRASH)

Family member gets DUI, receives education & assessment.



AHS Districts

Parent applies for Supplemental Nutrition Assistance Program, gets free substance abuse screening.

Division of

Alcohol & Drug Abuse Programs

108 Cherry Street • Burlington, VT 05401 800-464-4343 • 802-651-1550



Actions to Address Opioid Drug Abuse

Education

- Prescriber education
- Community education
- Naloxone distribution

Tracking and Monitoring

Vermont Prescription
 Drug Monitoring System
 (VPMS)

Regulation/Enforcement

- Identification verification at pharmacies
- Law enforcement training on prescription drug misuse and diversion
 - Unified Pain Management Regulation

Proper Medication Disposal

- Keeping medications safe at home
- Proper medication disposal guidelines consistent with FDA standards
 - Community take-back programs
- "Most Dangerous Leftovers" Campaign

Treatment Options

- Care Alliance for Opioid Addiction Regional Treatment Centers
- Outpatient and residential treatment at state-funded treatment providers
 Harm Reduction

The Care Alliance for Opioid Addiction

A regional approach for delivering Medication Assisted Therapy to Vermonters who suffer from opioid drug addiction.

The Care Alliance is designed to coordinate addiction treatment with medical care and counseling, supported by community health teams and services, to effectively treat the whole person as they make their way along the path to recovery.

Medication Assisted Therapy (MAT) is an effective treatment for opioid addiction that involves prescribing medication — methadone, buprenorphine or naltrexone — in combination with counseling. Outcomes from this approach include:

Service Regions

For size to be year boardary Tourner Content in the Service Regions

Carellide Newport

Calaberra

Calaberra

Chitanean Vashingson St. Johnsbury

Berl in Oringa

Rudand

Wanthan

Bractlebaro

Bractlebaro

- reduced drug use
- retention in treatment
- better social functioning
- better health

- reduced criminal activity
- reduced disease transmission
- reduced drug overdoses





Hub Census and Waitlist: November 29, 2016

Region	# Clients	# Buprenorphine	# Methadone	# Vivitrol	# Receiving Treatment but Not Yet Dosed	# Waiting
Chittenden, Franklin, Grand Isle & Addison	939	272	657	1	9	154
Washington, Lamoille, Orange	472	207	265	0	0	0
Windsor, Windham	628	168	460	0	0	0
Rutland, Bennington	400	100	270	3	27	29
Essex, Orleans, Caledonia	739	189	544	6	0	17
Total	3178	936	2196	10	36	200

Opioid Prescribing for Pain: Final Rule (effective 7/1/2017)

Universal Precautions

- Requires prescribers to discuss risks, provide a patient education sheet, and receive an informed consent for all first opioid prescriptions
- Requires co-prescription of naloxone for all prescriptions over 90 MME as well as opioids co-prescribed with benzodiazepines
- Requires checking the prescription monitoring system the first time a prescriber writes a prescription opioid (over 10 pills) or benzodiazepine
- Acute Pain section for first prescription to opioid naïve patients
 - Requires consideration of non-opioid treatment for minor injuries and procedures
 - Sets MME limits for acute prescriptions based on severity of pain and anticipated duration
 - Limits the first prescription to no more than 350 MME (50 MME per day for 7 days)
 - Requires specialty providers to transfer care of patients to primary care providers should they expect the patient may need additional treatment
 - Prohibits use of long-acting opioids

MME Limits for First Prescription for Opioid Naïve Patients Ages 18+

Pain	Average Daily MME (allowing for tapering)	Prescription TOTAL MME based on expected duration of pain	Common average DAILY pill counts	Commonly associated injuries, conditions and surgeries			
Minor pain	No Opioids	0 total MME	0 hydrocodone 0 oxycodone 0 hydromorphone	molar removal, sprains, non-specific low back pain, headaches, fibromyalgia, un-diagnosed dental pain			
Moderate pain	24 MME/day	0-3 days: 72 MME 1-5 days: 120 MME	4 hydrocodone 5mg or 3 oxycodone 5mg or 3 hydromorphone 2mg	non-compound bone fractures, most soft tissue surgeries, most outpatient laparoscopic surgeries, shoulder arthroscopy			
Severe pain	32 MME/day	0-3 days: 96 MME 1-5 days: 160 MME	6 hydrocodone 5mg or 4 oxycodone 5mg or 4 hydromorphone 2mg	many non-laparoscopic surgeries, maxillofacial surgery, total joint replacement, compound fracture repair			
For patients with severe pain and extreme circumstance, the provider can make a clinical judgement to prescribe up to 7 days so long as the reason is documented in the medical record.							
Extreme Pain	50 MME/day	7 day MAX: 350 MME	10 hydrocodone 5mg or 6 oxycodone 5mg or 6 hydromorphone 2mg	similar to the severe pain category but with complications or other special circumstances			

Exemptions: palliative care, end-of-life and hospice care, patients in skilled and intermediate care nursing facilities, pain associated with significant or severe trauma, pain associated with complex surgical interventions, such as spinal surgery, pain associated with prolonged inpatient care due to post-operative complications, medication-assisted treatment for substance use disorders, patients who are not opioid naïve, other circumstances as determined by the Commissioner of Health.

Opioid Prescribing for Pain: Final Rule for Minors

Prescribing to Minors (in addition to universal precautions)

Teens who used opioids for legitimate reasons in high school had a 33% increased risk for future misuse compared to their peers.¹

- Requires a prescriber to seek consultation with the pediatrician or primary care doctor prior to prescribing an opioid in an urgent care or emergency department setting
- Limits opioids for minor injuries, including uncomplicated wisdom tooth extraction and sprains or uncomplicated fractures
- Limits the first prescription to a total of 72 MME (24 MME for 3 days)



Public Health in Vermont



http://healthvermont.gov/about

