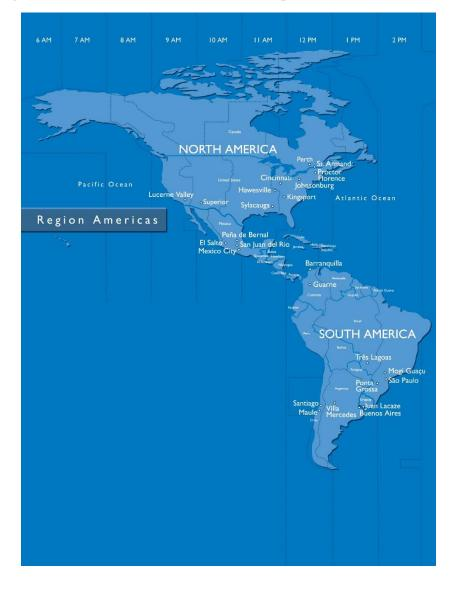




Omya Inc. – Region Americas



- Founded 1884; Switzerland
 Over 180 plants worldwide and
 ± 7,000 employees
- Built Vermont Facility in 1978
- Processor of industrial minerals; calcium carbonate
- Markets: Paper, Plastics, Paints, Food, Pharmaceutical
- 1000+ direct employees in Region Americas
- 20 Operations in 9 Countries
- 9 U.S. Plants VT, PA, KY, TN, AL, AZ, CA, MI
- VT 130 FT employees and 20 50 contractors daily



Omya Engineering Resources:

- Verpol VT facility 15 Engineers Employed
 - Chemical, Mechanical, Civil, Design, Automation and Electrical disciplines
- Omya RAM in Cincinnati
 - Regional Engineering Resources
 - Agreements with Consulting / Design Firms
- Omya World Wide
 - Competency Centers [Reinach and Barcelona]
 - Maintenance and Various Unit Processes [Grinding, Classifying etc]

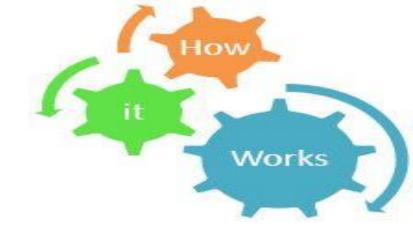
Omya Energy Usage:

- VT's 2nd largest energy consumer
- Average peak demand 26MW
- Average energy consumption 16,000,000 KWH/month
- Liquid Natural Gas storage use onsite and in Casella fleet for local transportation (switch from diesel)
- Participant of Solar Net Metering Program





Overview of CCP Process



- Energy Efficiency Charge (EEC)
- \$1.5 million = 8.6% Electricity Bill
- 89.1% available for rebates;
 10.9% to EVT

- Project Proposal from Omya
- Omya Engineering
 - EVT approval per project assumptions and EVT Template

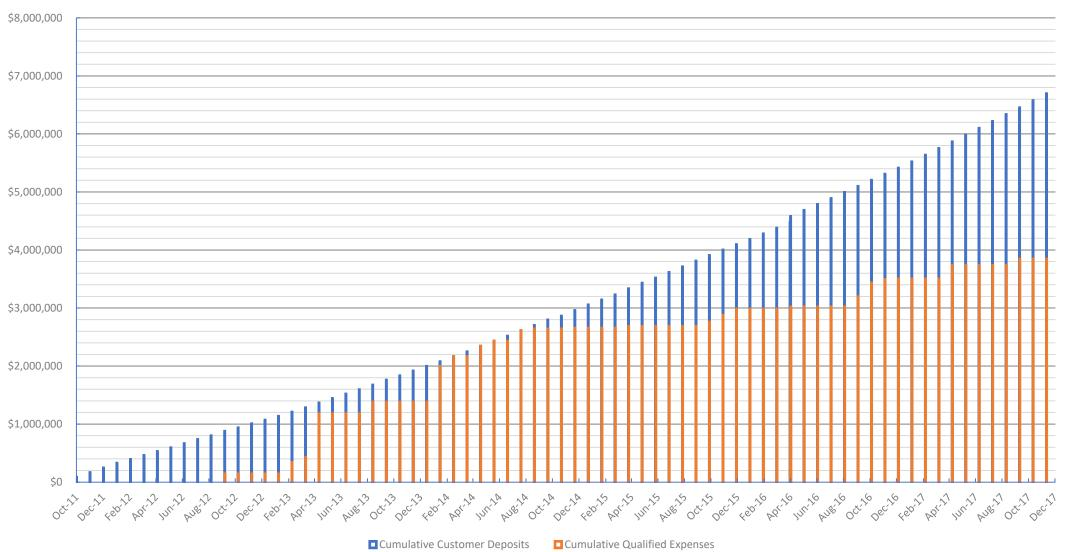
- Omya Project
 Implementation
- Omya Initial
 Investment
- Omya Submit Project Report
- Energy Efficiency Case Review / Audit
- Rebates if project meets approved metrics

PROJECT LIFE CYCLE



EEC Credit Balances:

EEC Credit Balance





Project Details – Summary

Year	Number of Projects	Total Project Cost	Project Rebate from EVT	Net Project Cost to Omya	EVT Operating, Tech Assist & Support Costs	Annual KWH Savings	Equivalent Annual \$\$\$ Savings
2012	1	\$226,630	\$144,667	\$81,963	\$50,928	929,290	\$78,060
2013	4	\$1,542,532	\$1,232,747	\$309,785	\$67,700	2,572,229	\$248,358
2014	1	\$1,360,931	\$1,263,658	\$97,273	\$190,970	1,066,276	\$99,164
2015	7	\$499,003	\$340,632	\$158,370	\$178,636	1,767,644	\$160,679
2016	6	\$533,500	\$516,618	\$16,881	\$53,522	6,287,587	\$571,542
2017	6	\$3,270,944	\$2,745,187	\$525,757	\$245,205	15,455,179	\$1,433,723
Total	25	\$7,433,539	\$6,243,510	\$1,190,030	\$786,961	28,078,205.06	\$2,591,526



Wayne Wilmans

Omya Plant Manager Wayne.Wilmans@omya.com

Thelma Quansah

Omya Electrical Project Engineer Thelma.Quansah@omya.com

Thanks!

