

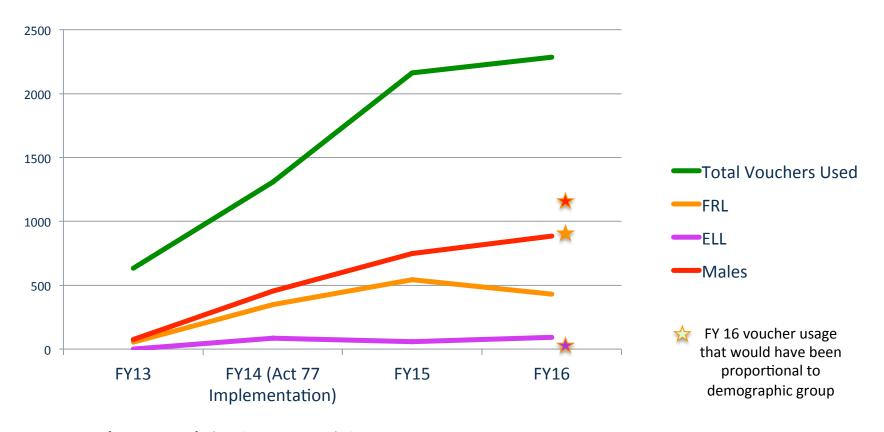
CASTLETON UNIVERSITY
COMMUNITY COLLEGE OF VERMONT
JOHNSON STATE COLLEGE
LYNDON STATE COLLEGE
VERMONT TECHNICAL COLLEGE

Testimony, House Education Committee **Dual Enrollment in the VSCS**

February 22, 2017



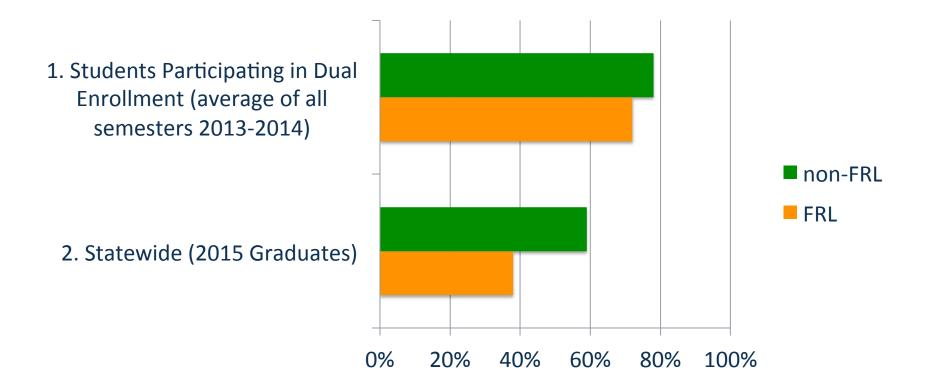
Statewide Dual Enrollment History



Data from Agency of Education Act 77 Legislative Report, January 2017



Postsecondary Continuation Rates

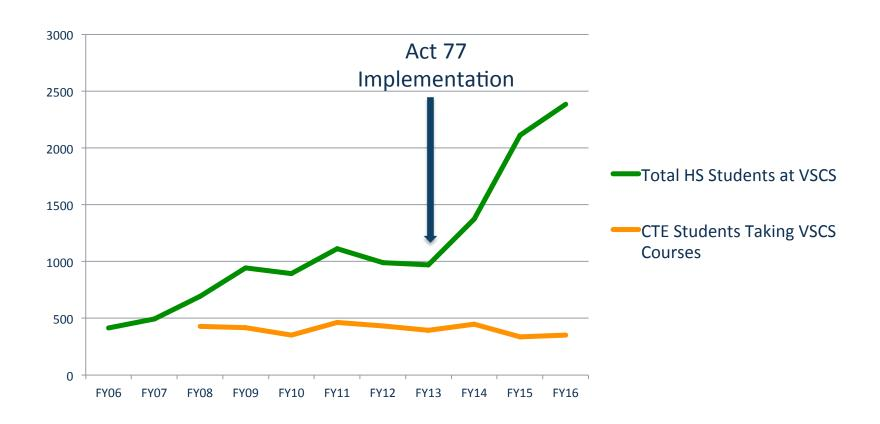


1. Source: AOE Act 77 Report, January 2017

2. Source: New England Secondary School Consortium Common Data Project, 2016 Report



High Schoolers in the VSCS





CCV Focus: High Schoolers Served

Intro to College Studies:

60% 1st generation, 70% continue to college

Dual Enrollment:

30% were FRL, 39% were 1st generation in FY16

Early College students:

56% 1st generation, up from 47% in 2015

Comparison points for overall VT population:

19% of all FY16 dual enrollment students were FRL.

~40% of all Vermont high school students are FRL.

38% of all FRL high school graduates continue to college.



Inclusive Outreach to Support FRL Student Participation

CCV Middle School Access Days

Vermont Tech "Try a Major" days

CTE partnerships for academic readiness

Collaborative PD with School Counselors



Mitigation of Costs

- VSAC stipend for texts, lab fees
- VSAC/GEAR-UP tuition for developmental skills courses
- CCV Middle School Access Days and Introduction to College Studies supported by VSAC/GU
- CCV and Vermont Tech extend reduced rate to students taking courses in high schools and tech centers once they have used their two vouchers.