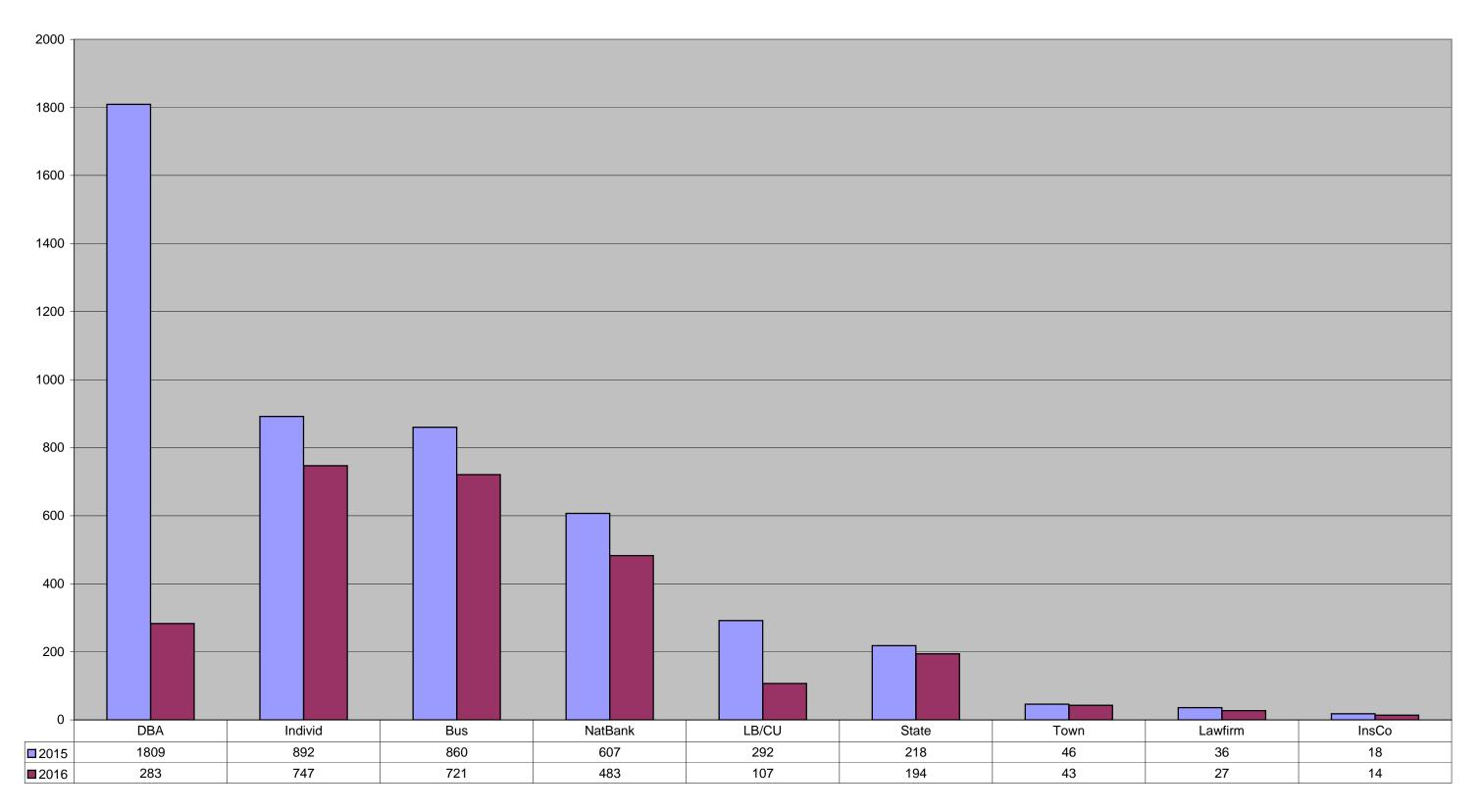
Cases Filed July 1, 2015 - June 30, 2016

		C	Disposition	by Plaintiff Ty	pe - Raw Numb	ers				
	Dismissed by Dismissed by Dismissed Dismissed Dismissed Trial Trial									Trial
	Cases	Consent	Default	Court	Plain	Fail to Default	Settlement	Failure to Serve	Def Verdict	Plain Verdict
Bus	798	156	124	33	134	12	22	221	19	63
DBA	724	228	34	66	62	64	10	233	5	15
Individ	442	32	40	50	45	3	24	78	56	102
LB/CU	132	41	45	12	7	1	0	20	1	3
NatBank	293	103	46	22	28	22	6	59	0	6
State/Towr	104	35	27	11	8	1	2	11	0	9

Disposition by Plaintiff Type - Percentages

			Dismissed by	Dismissed by	Dismissed	Dismissed	Dismissed	Trial	Trial
	Consent	Default	Court	Plain	Fail to Default	Settlement	Failure to Serve	Def Verdict	Plain Verdict
Bus	19%	15%	4%	17%	1%	3%	28%	2%	8%
DBA	31%	5%	9%	9%	9%	1%	32%	1%	2%
Individ	7%	8%	11%	10%	1%	5%	18%	13%	23%
LB/CU	31%	26%	9%	5%	1%	0%	15%	1%	2%
NatBank	35%	16%	7%	10%	7%	2%	20%	0%	2%
State/Towr	34%	26%	11%	8%	1%	2%	11%	0%	9%

Bus	Business
DBA	Debt Buyer / Agency
Individ	Individual
LB/CU	Local Bank / Credit Union
NatBank	National Bank
State/Town	State / Town



Case Filing Trend by Plaintiff Type 2015 - 2016

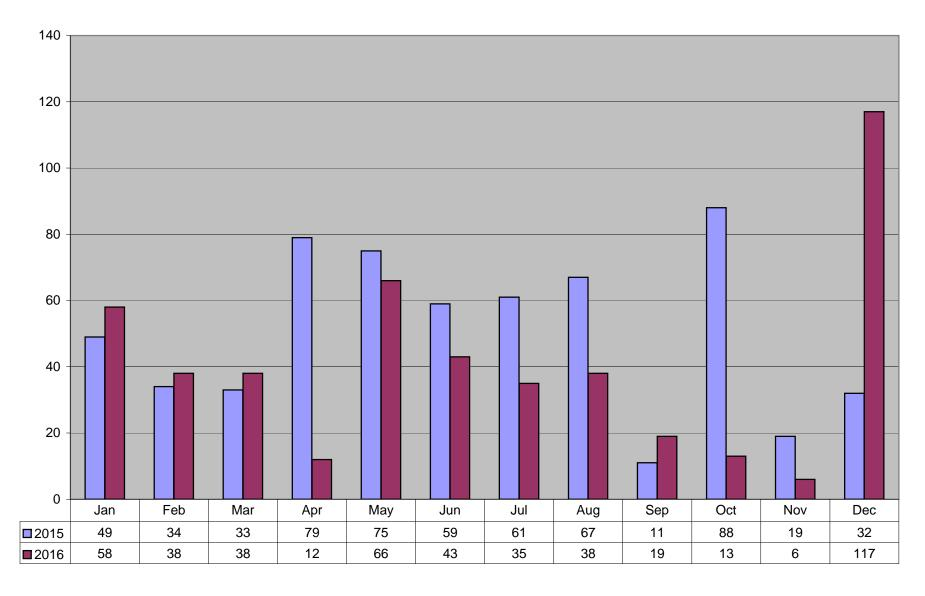
Vermont Small Claims Court

Feb Jan Mar Apr May Jun Jul Aug Sep 016

Debt Buyer Case Filing Trend 2015 - 2016

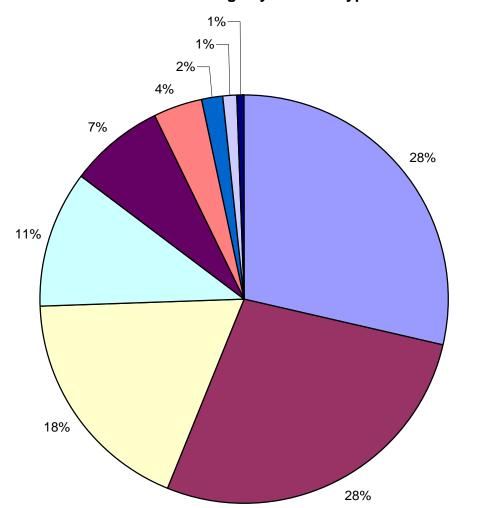


Source: Alan Bjerke 3/23/2017




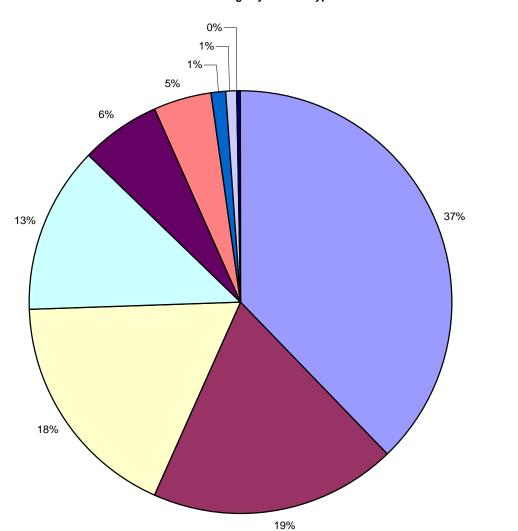
National Bank Case Filing Trend 2015-2016

Source: Alan Bjerke 3/23/2017




Case Filings by Plaintiff Type 2016





Case Filings by Plaintiff Type 2015



Cases Filed July 1, 2014 - June 30, 2015

Disposition by Plaintiff Type - Raw Numbers										
	Dismissed by Dismissed by Dismissed Dismissed Dismissed Trial Trial									
	Cases	Consent	Default	Court	Plain	Fail to Default	Settlement	Failure to Serve	Def Verdict	Plain Verdict
Bus	1086	320	165	71	150	11	56	156	14	118
DBA	2407	1043	237	257	220	89	23	378	19	80
Individ	1058	104	103	162	74	4	34	104	115	308
LB/CU	288	143	41	30	13	4	0	36	1	16
NatBank	578	232	66	56	53	25	5	101	5	20
State/Towr	282	104	55	18	59	0	6	15	5	16

Disposition by Plaintiff Type - Percentages

			Dismissed by	Dismissed by	Dismissed	Dismissed	Dismissed	Trial	Trial
	Consent	Default	Court	Plain	Fail to Default	Settlement	Failure to Serve	Def Verdict	Plain Verdict
Bus	29%	15%	6%	14%	1%	5%	14%	1%	10%
DBA	43%	10%	11%	9%	4%	1%	16%	1%	3%
Individ	10%	10%	15%	7%	0%	3%	10%	11%	29%
LB/CU	50%	14%	10%	5%	1%	0%	13%	0%	6%
NatBank	40%	11%	10%	9%	4%	1%	17%	1%	3%
State/Towr	37%	19%	6%	21%	0%	2%	5%	2%	6%

The additional cost burden on Defendants resulting from the proposal to ban Debt Buyers and National Banks from access to the Small Claims Courts would add \$1.25 Million to Defendant's debts - a 33% increase in their average Debt

				C	Court/Sheriff	
	Consent	Default	Trial - Plain	Total JO	Cost Diff	Burden on Defs
DBA/NatBank	1275	303	100	1678	\$280	\$469,840
	Consent	Default	Trial - Plain	Total JO	Atty Fee	Burden on Defs
DBA/NatBank	1275	303	100	1678	\$450	\$755,100
Assumptions: Superior fe	e \$295 + Sheriff Servi	ce \$75 = \$370 -	\$90 Sm Cl filing fee	= \$280	Total	\$1,224,940

		Bus	Business
Avg Sm Cl Claim DBA/NatBank	\$2,199	DBA	Debt Buyer / Agency
Add'l cost Superior Court	\$730	Individ	Individual
Avg Superior JO Result	\$2,929	LB/CU	Local Bank / Credit Union
% addt'l cost on Def	33%	NatBank	National Bank
		State/Town	State / Town