# Recreational Marijuana Tax Revenue Forecast – Experience from Colorado



### VERMONT SENATE FINANCE COMMITTEE

LARSON SILBAUGH
SENIOR ECONOMIST
COLORADO LEGISLATIVE COUNCIL
JANUARY 20, 2016

### LARSON.SILBAUGH@STATE.CO.US

303-866-4720 WWW.COLORADO.GOV/LCS

# Colorado Tax Structure

	Retail Marijuana	Medical Marijuana
State Sales Tax (2.9%)		
Excise Tax (15.0%)		
Special Sales Tax (10.0%)		

- Total market marijuana = price x consumption
- Prices = based on medical marijuana
- Total consumption = MJ users x avg. annual consumption
- Visitor consumption



- State Population
- Usage rate from federal survey
  - SAMSHA Substance Abuse and Mental Health Services Administration, National Survey on Drug Use and Health
- About 500,000 MJ users



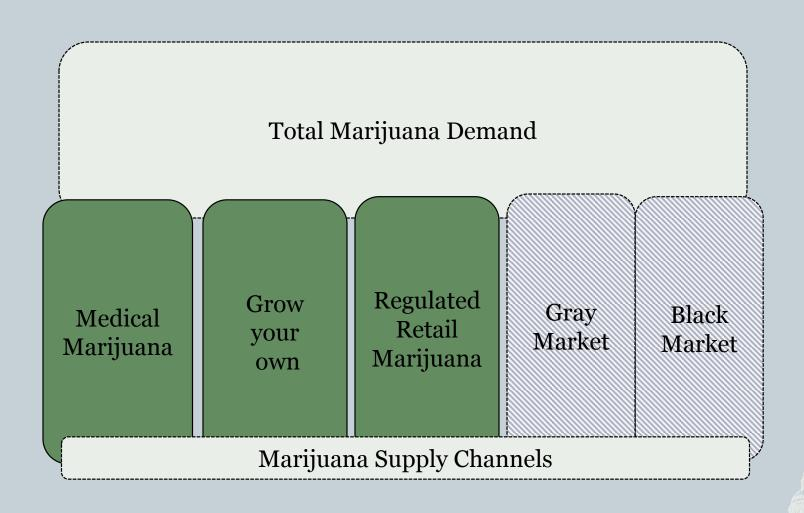
- Average annual usage
  - o survey data 6.5 ounces per year
- We assumed 3.5 ounces per year



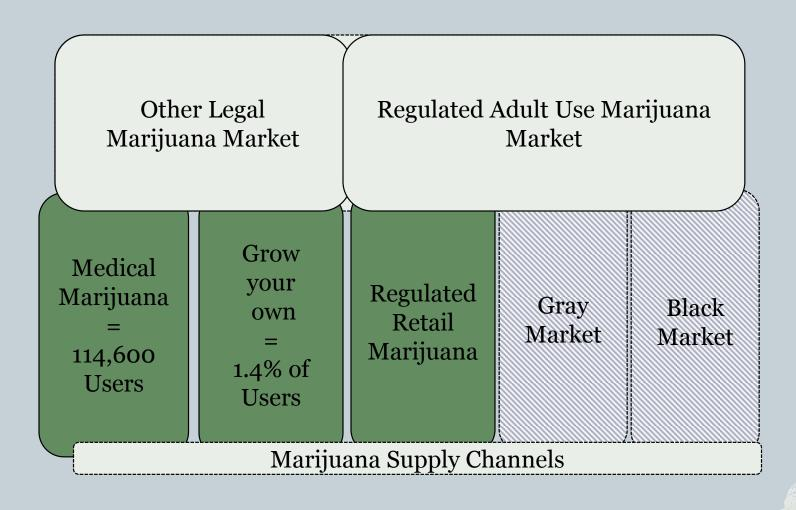
- Visitor consumption
  - o Colorado visitors x national usage rate x \$20 (1 gram)
  - Visitors to Amsterdam purchased between \$20 and \$40 per
     visit



## Supply of Marijuana



### Supply of Marijuana



# **Initial Estimate**

	Recreational Marijuana	Medical Marijuana
State Sales Tax (2.9%)		
Excise Tax (15.0%)	\$27.5 million	
Special Sales Tax (10.0%)	\$39.5 million	

### **Initial Estimate**

Initial Estimate for FY 2014-15, Summer 2013

lical juana

State Sales T

\$67.0 Million

Excise Tax

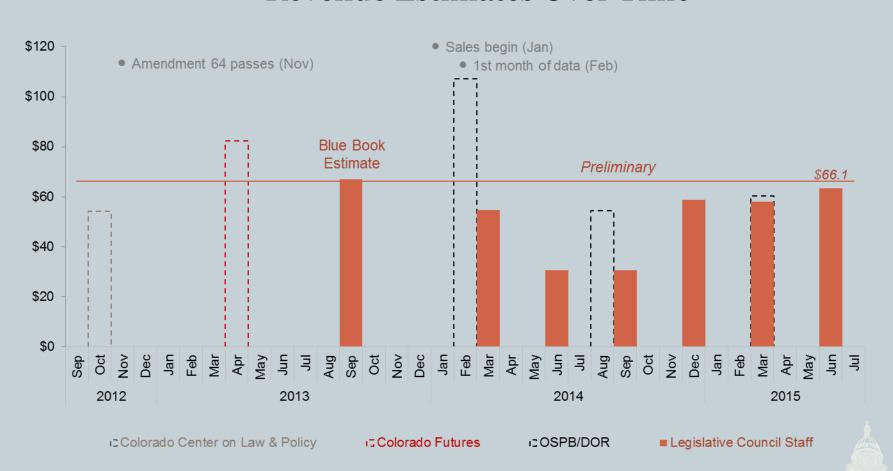
Actual FY 2014-15 Collections

Special Sales 7

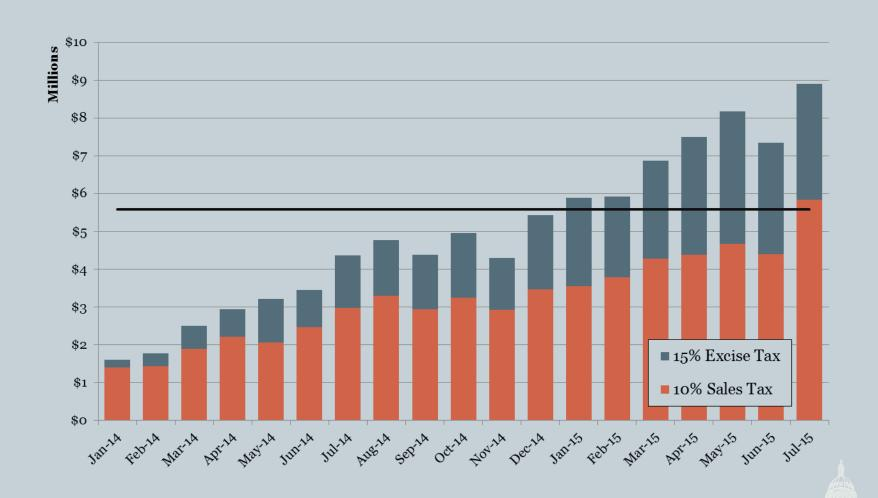
\$66.1 Million

### Revenue Estimates

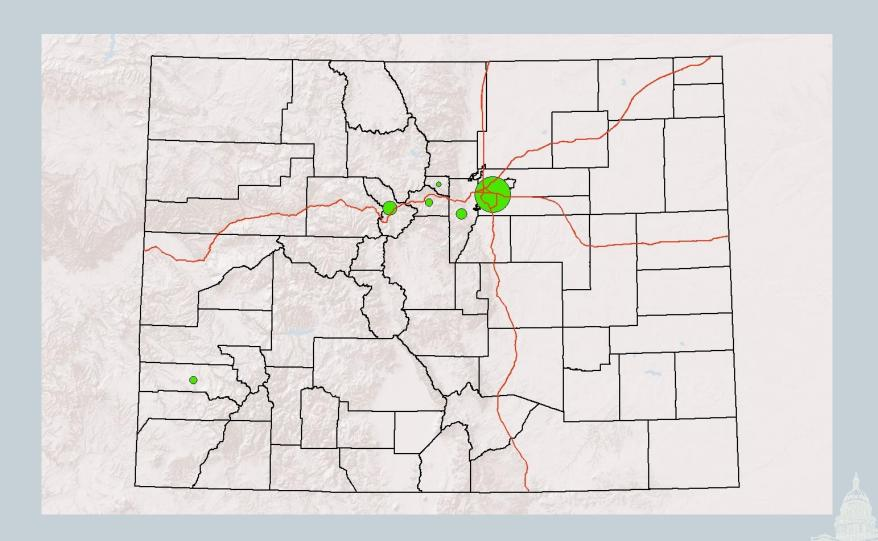
### FY 2014-15 Retail Marijuana Revenue Estimates Over Time



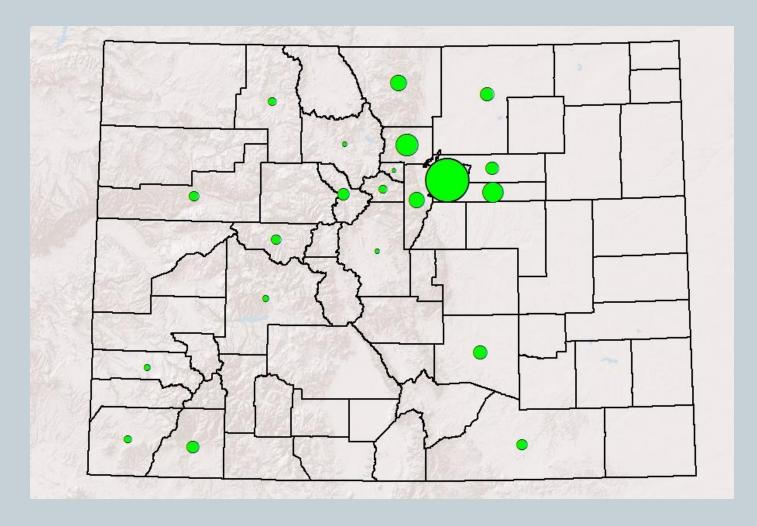
### **Monthly Tax Collections**



### Sales by County – January 2014

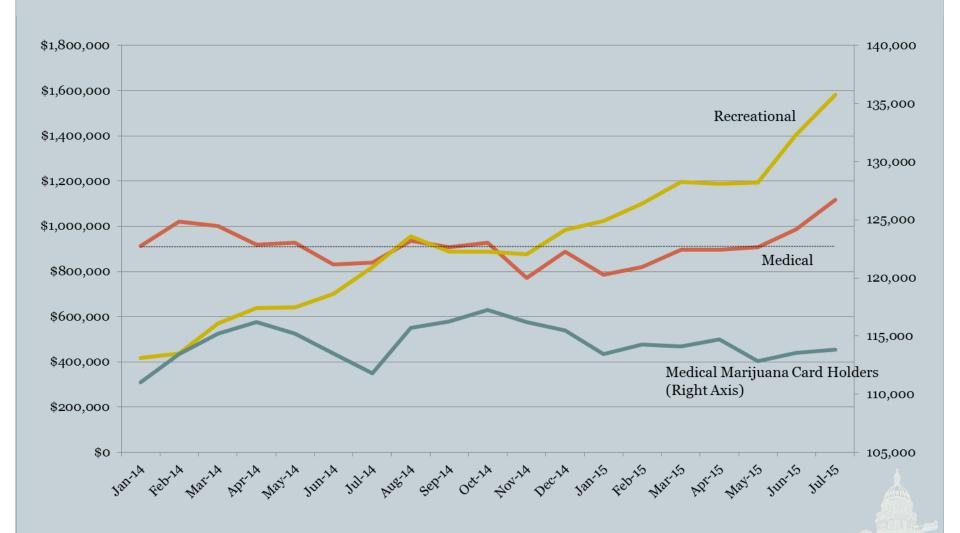


# Sales by County – July 2015





### Medical vs. Recreational Marijuana Sales



# Questions