

#### Access to Care & Medicaid Rates? Health Care Professional Data, 1996-2014 Testimony to House Ways & Means Committee, February 4, 2015



John Olson, Chief, Office of Rural Health & Primary Care Peggy Brozicevic, Chief, Health Statistics & Research Committee's questions:

 How do Medicaid reimbursement rates impact access to care in Vermont?
Are there differences by region or specialty (esp. pediatrics)?

We don't have <u>those</u> answers; however... we do have data on <u>health care workforce</u> and <u>access to health care</u> at <u>http://healthvermont.gov</u>

HV2020 Performance Dashboard:



# Health Care Workforce Data: Collection & Uses

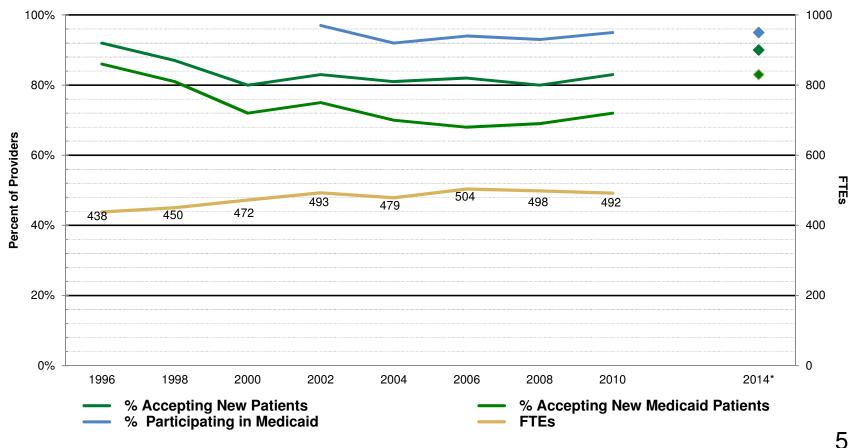
Provider Surveys (bi-annual censuses) VDH: Physicians, Dentists, Physicians Assistants UVM: Nursing, AHEC PC practice surveys, etc. 2014: mandated census of 35 health professions Analyses, Reports, Data Sets & Maps FTEs, practice location, ratios, specialties, needs, etc. Openness to new, Medicaid & Medicare patients Health Professional Shortage Designations Primary Care, Dental & Mental Health ratios Workforce planning, incentives, policy development

## Workforce Data: Limitations

- 2014 is PRELIMINARY, waiting for complete data on:
  - Physicians, Physician Assistants, & Nurse Practitioners
- Data collected and analyzed by profession, yet practices include teams of MDs, DOs, NPs and PAs
- We don't generally ask about practice decisions like <u>impact</u> of Medicaid reimbursement rates
- No indication of complexity of patient panel (ie. chronic disease management in Internal Medicine practices)
- Existing data limits other inferences

#### Physicians - Primary Care - 1996-2014

#### Percent of Primary Care Physicians Accepting New Patients, Participating in Medicaid, Accepting New Medicaid Patients and Physician FTEs 1996-2010, 2014\*

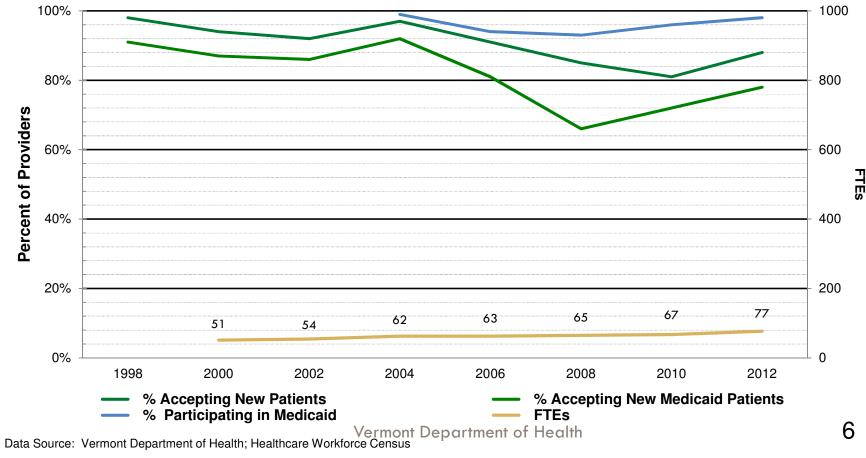


Data Source: Vermont Department of Health; Healthcare Workforce Census

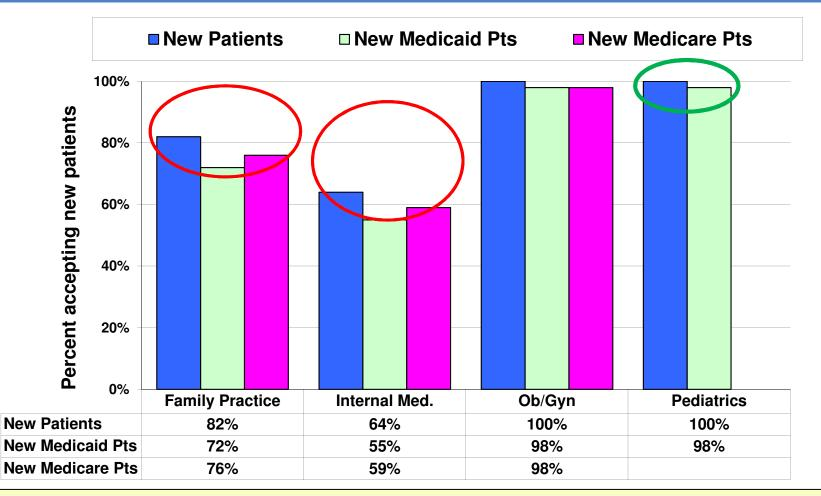
\* 2014 Data are preliminary.

#### Physician Assistants - Primary Care – 1998-2012

#### Percent of Primary Care Physician Assistants (PAs) Accepting New Patients, Participating in Medicaid, Accepting New Medicaid Patients and Primary Care PA FTEs 1998-2012

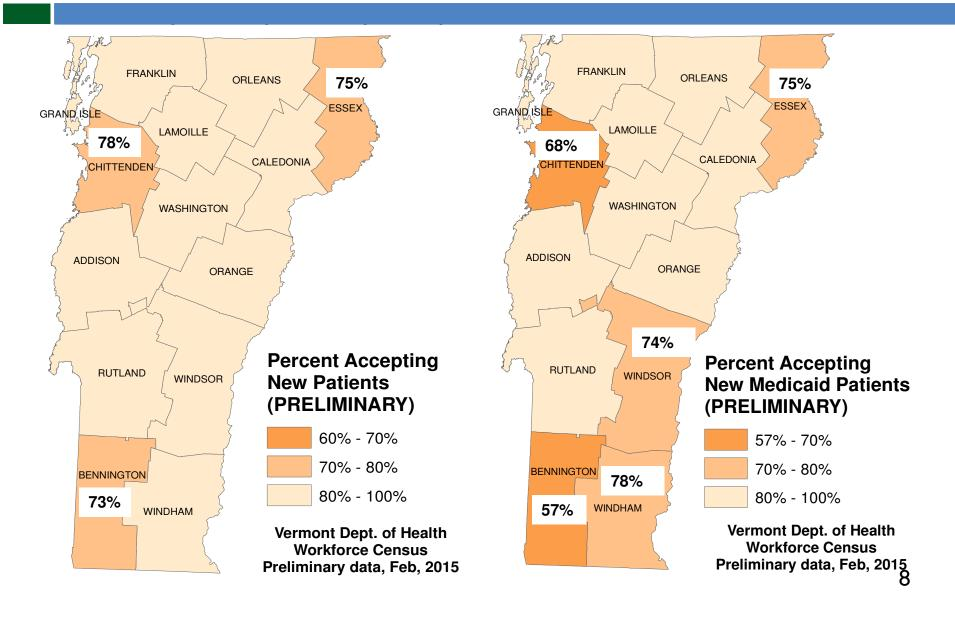


## Accepting New Patients – PC Physicians, 2014

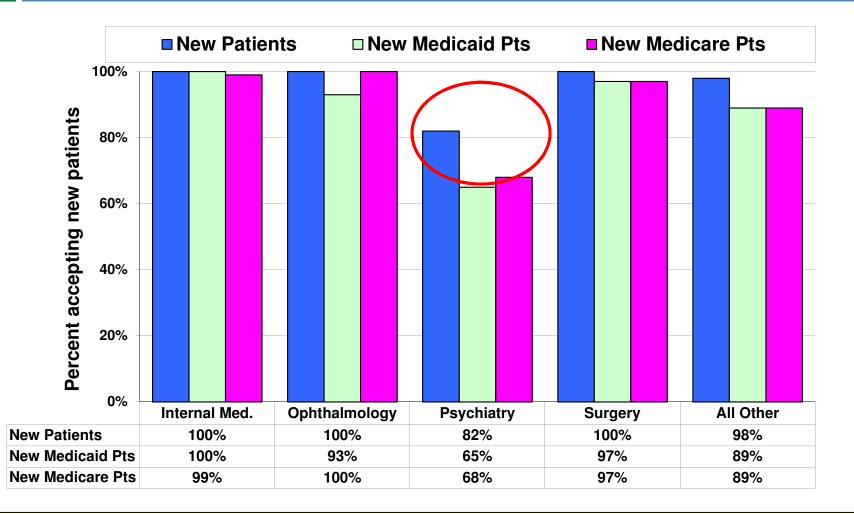


83% accepted new patients overall, 76% accepted new Medicaid, 74% new Medicare patients.

## Accepting New Patients – PC Physicians, 2014



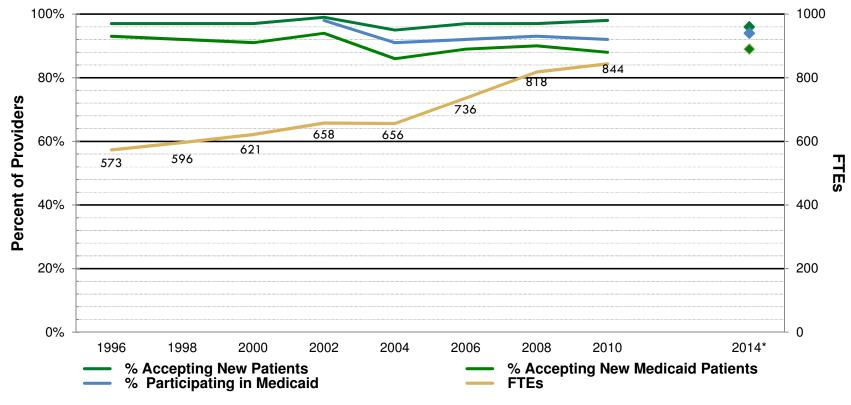
## Accepting New Patients – Specialty Care, 2014



96% accepted new patients overall, 89% accepted new Medicaid, 91% new Medicare patients. Emergency Medicine, Pathology and Radiology excluded.

### Physicians - Specialty Care - 1996-2014

#### Percent of Specialty Physicians Accepting New Patients, Participating in Medicaid, Accepting New Medicaid Patients and Physician FTEs 1996-2010, 2014\*

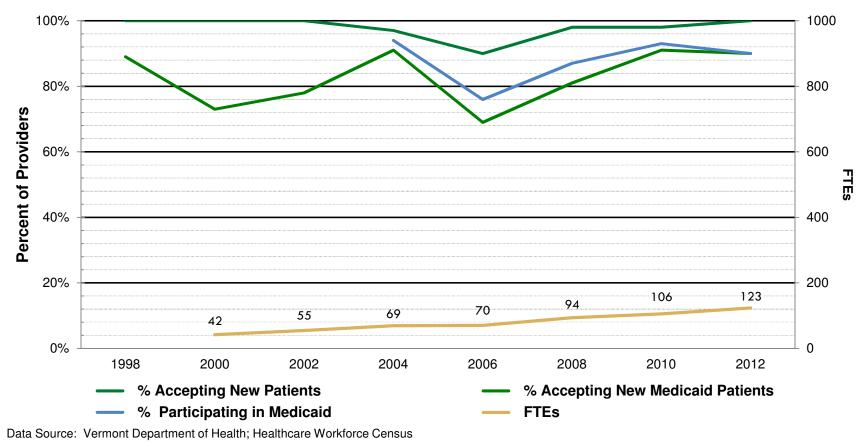


Data Source: Vermont Department of Health; Healthcare Workforce Census

\* 2014 Data are preliminary.

### Physician Assistants - Specialty Care - 1998-2012

#### Percent of Specialty Care Physician Assistants (PAs) Accepting New Patients, Participating in Medicaid, Accepting New Medicaid Patients and Specialty Care PA FTEs 1998-2012




## For more information, contact:

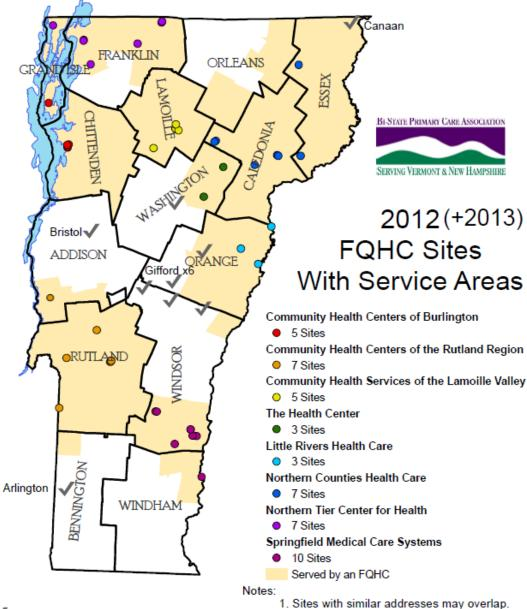
Peggy Brozicevic, Chief, Health Statistics & Research Unit VT Dept. of Health (802) 863-7298 Peggy.Brozicevic@state.vt.us John Olson, Chief, State Office of Rural Health & Primary Care VT Dept. of Health (802) 951-1259 John.Olson@state.vt.us

Data on <u>health care workforce</u> and <u>access to health care</u> at:

http://healthvermont.gov

HV2020 Performance Dashboard:





Sites with similar addresses may overlap.
Sites include Dental and Mental Health Sites

- 3. One SMCS Primary Care Site is located in NH.
- 5. One Sivido Primary date Site is located in Nrt.

4. One site is a mobile dental clinic.

Updated by VDH, 12/2013; Created by Bi-State, 6-12

Safety net providers: 50+ FQHC sites, 14 Rural Health Clinics (RHCs), 10 Free Clinics 10 PPNNE sites 14 Hospitals & practices are required to provide care to any patient regardless of insurance status or ability to pay.

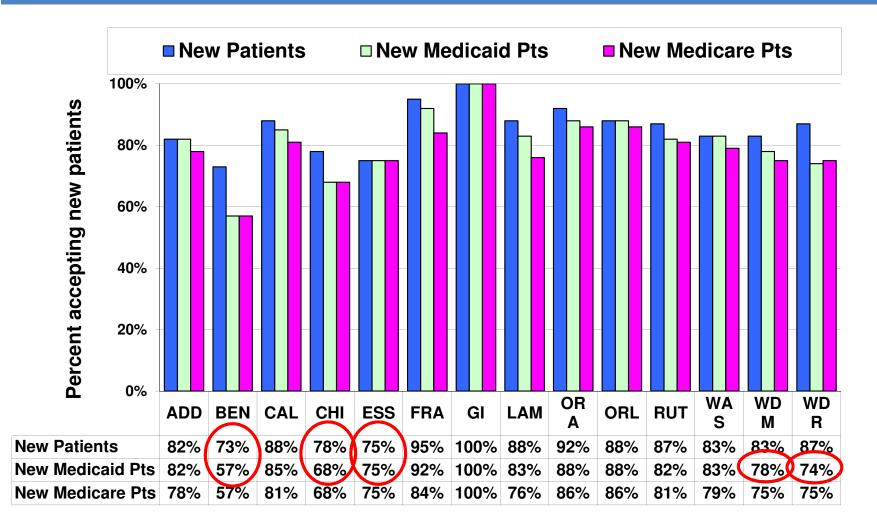
Many receive enhanced reimbursement for Medicare & Medicaid patients.

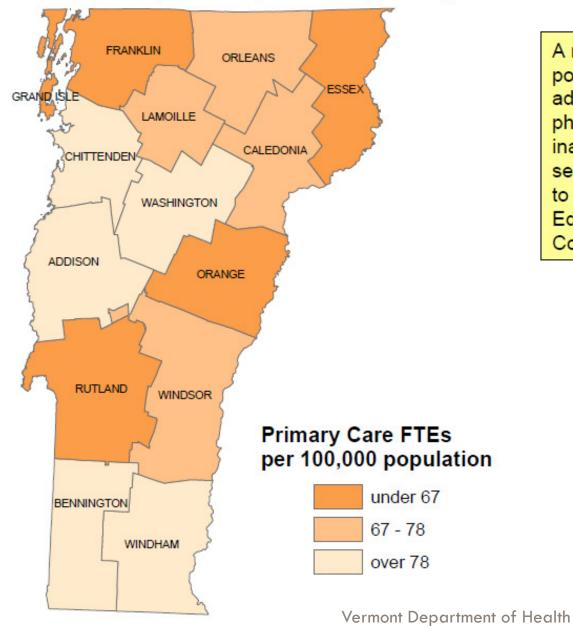
9 New Access Points (NAPs)

approved November 7, 2013.

Will become FQHCs by March 2014.

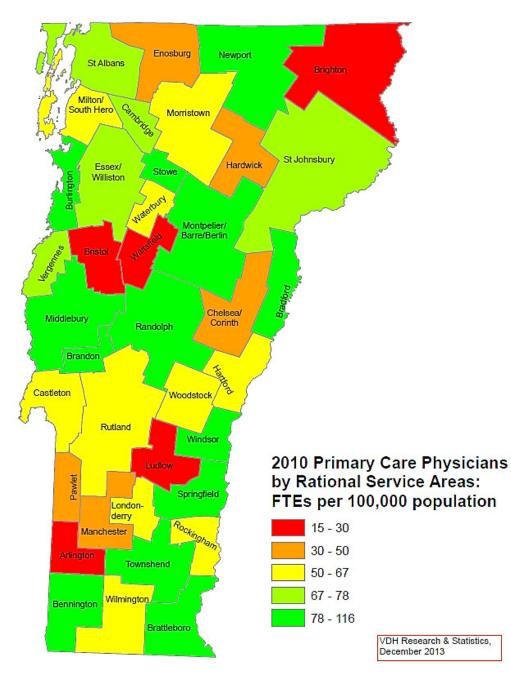
### Accepting New Patients – Primary Care, by County, 2014





#### 2010 Primary Care Physicians by County

A ratio of 78 FTEs per 100,000 population is considered an adequate supply of primary care physicians. A ratio under 78 is inadequate, and under 67 is severely inadequate, according to the 1980 Graduate Medical Education National Advisory Committee (GMENAC) report.



Vermont Department of Health

Vermont divided into ~40 Rational Service Areas (RSAs), reflecting actual patterns of care-seeking.

Highest need RSAs (fewest PC Physicians/population) shown in Red, Orange & Yellow.