

Food systems on the trade agenda

Karen Hansen-Kuhn May 16, 2014

New trade deals underway



Transatlantic Trade and Investment Partnership (TTIP)

Trans-Pacific Partnership (TPP)





Rebuilding a broken food system

Rising obesity

Falling farm incomes

Environmental impacts

What kind of food system do we want? What trade rules do we need to get there?



Agriculture in TTIP and TPP

- Market access
- Food safety
- Procurement
- Geographical Indicators
- "Localization barriers to trade"





Investor-State Dispute Settlement

Mexican limits on High Fructose Corn Syrup

Australian cigarette labeling

Argentine devaluation and aftermath



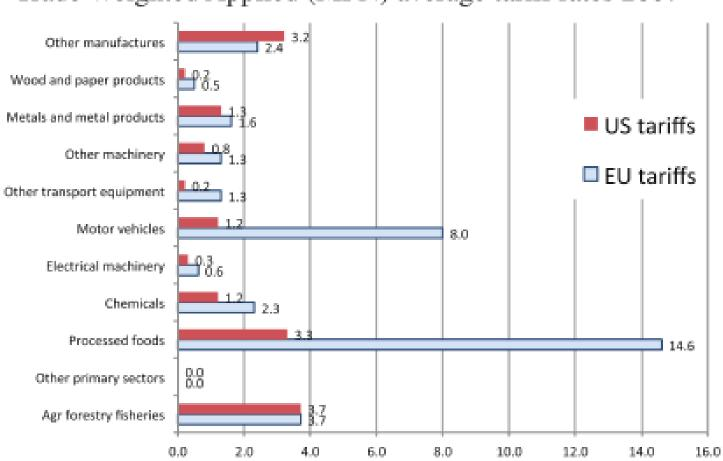
Agricultural Products:

	US Exports to EU	
Rank	Item	Value, \$US
1	Tree nuts	1.7 billion
2	Soybeans	1.5 billion
3	Processed fruit & Vegetables	514.9 million
4	Wine and beer	492.4 million
5	Feeds and fodders	405.5 million
	Total	4.613 billion

	US Imports from EU	
Rank	Item	Value, \$US
1	Wine and beer	5.0 billion
2	Essential oils	1.9 billion
3	Snack foods	1.1 billion
4	Processed fruit and vegetables	934 million
5	Feeds and fodders	832 million
	Total	9.766 billion

² "European Union," Office of the United States Trade Representative. Online: <u>http://www.ustr.gov/countries-regions/europe-middle-east/europe/european-union</u>





Trade Weighted Applied (MFN) average tariff rates 2007

Source: Joseph Francois, Centre for Economic and Policy Research, Reducing Transatlantic Barriers to Trade and Investment, March 2013, p. 14.



"Agriculture must be treated differently from other economic sectors in trade agreements...Both countries have **sensitive agricultural products**

that must be respected."

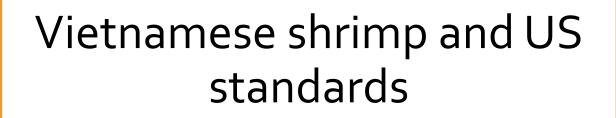
 Joint statement by National Farmers Union and Ja Zenchu, Central Union of Agricultural Cooperatives in Japan.

Dairy and rice





Food safety and trade



GMOs, hormones, clones and EU standards

Emerging technologies and non-existent standards



Farm to School and other procurement programs

National Farm to School Network:			
States with operational Programs:	50		
Number of schools involved*	38,629		
Number of students reached*	21,008,254		
Dollar amount spent on locally purchased foods:	\$354,599,266		







Public support for local foods



Los Angeles Food Policy Council



Good Foods Purchasing Pledge



Procurement rules in trade

Bidding preferences based on performance criteria

Exclusions for feeding programs, minority set asides, environment



Local foods on the table?

EU goal in TTIP to include procurement at all levels, for all goods, for all sectors

➢ Beyond GPA

- Coverage of states and cities
- Coverage of counties



Not just food

"Let's dream a little with respect to public procurement. Why not replace 'Buy American' which penalizes our companies with 'Buy Transatlantic' which reflects the depth of our mutual commitment?"

- French trade minister Nicole Briqc



Geographical Indicators and sustainable agriculture

- Artisanal cheeses
- Feta and parmesan
- Idaho potatoes



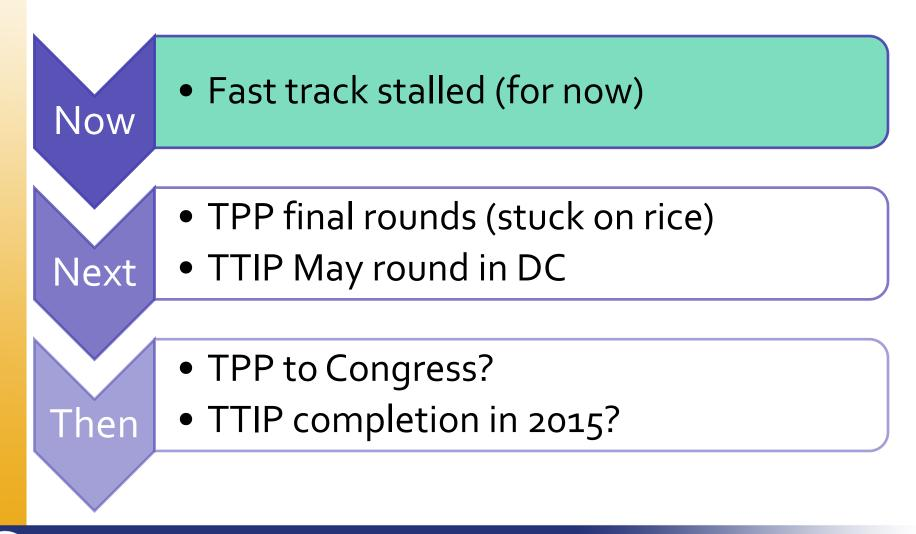


Localization barriers to trade

- Malaysia: local standards for certification of Halal meats
- Peru: 10 year moratorium on GE plants and animals
- Localization chapter in TTIP



The trade timeline





Who decides?

- State and local participation in trade policy
 - Procurement commitments
 - Potential impacts on GMO labeling, other state programs



Keep informed and get involved

Citizens Trade Campaign

www.citizenstrade.org

Institute for Agriculture and Trade Policy

- www.iatp.org
- khk@iatp.org

