Washington Electric Cooperative

Net Metering Testimony House Natural Resources Committee

January 10, 2014

Barry Bernstein & Patty Richards

Themes

- "Impacts of current Net Metering design not the same for all utilities
- "State Goal Reach 90% renewable sources of power
- "Long term fix necessary to make Net Metering sustainable and fair for all consumers

About WEC

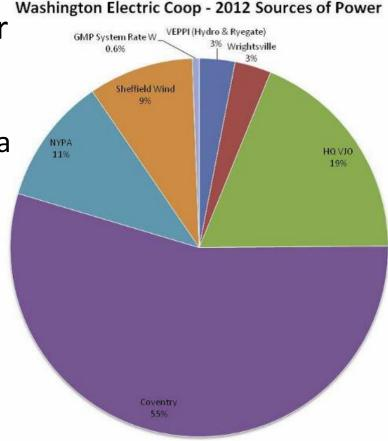
- " Electric Cooperative ó Not for Profit
 - . Established in 1939
- " Peak 15 MW (Winter)
 - . State of VT ~ 1,000 MW Peak (Summer)
- 70,000 MWH Retail Sales Annually
- " 1% of State Load
- " 11,000 members
- " 41 towns 4 counties Central Vermont
- " 96% of our members residential
- Wery rural and little commercial base
 - . WEC 8 members per mile
 - . GMP is 20 customers per mile
 - . BED 87 customers per mile
- WEC largest cost driver is infrastructure (wires, poles, substations, etc)
 - . Power Supply Costs ~ 7 cents/kWh
 - All other costs ~ 13 cents/kWh
- " Average residential user ~ 500 kWh per month (12% less than statewide avg)



About WEC

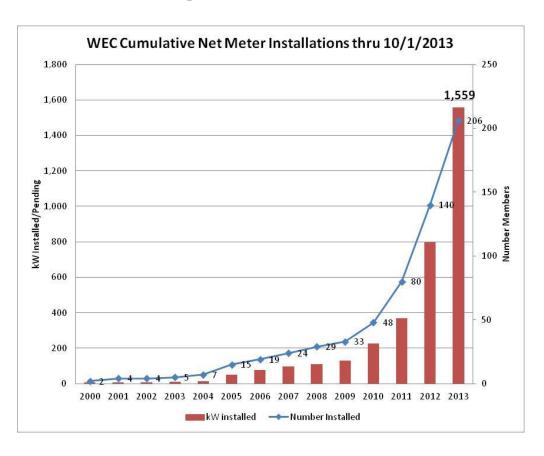
WEC supports renewable power

- WEC Supports Net Metering
 - Support DPS legislation with interim plan and long term fix via PSB
- Leader in Vermont and Nationally
- " Before REC sales 120% renewable sources
 - . Instate sources of power 70%
- Early adopter of Energy Efficiency since 1991



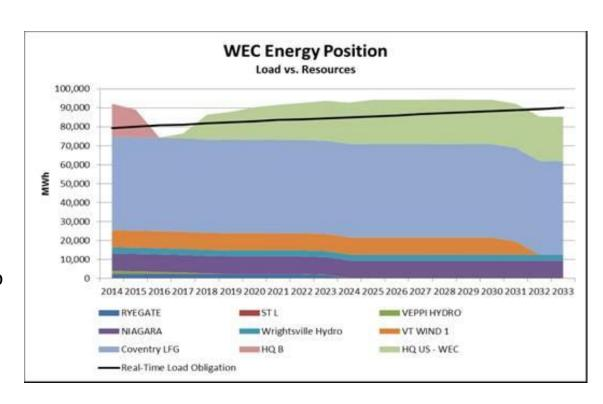
Net Metering

- WEC pays 0.21 cents/kWh
 - . Highest amount of any utility for Net Metering
 - . Due to inclining rate structure
- " NM Peak
 - . 1.6 MW Installed
 - . 10% of Peak
- NM Energy
 - . 1,942,000 kWh
 - . 2.5% of Energy
- " Rate Impact ~ 2%
- We are hearing concern from members about rate impacts and cross subsidy



WEC Existing Power Supply Commitments Long Term

- " Net Metering:
 - . No offset to WEC's future sources of power
- " Long term WEC is excess
- WEC future sources renewable based
 - . Net metering more powerful for those utilities that need new sources of power
- WEC positioned to meet/exceed state goal of 90% renewable
- Net Metered energy offset to other Renewables
- Need an "off ramp" for utilities that reach 90% to offer alternative program structure



Value of Energy from Solar Net Meter

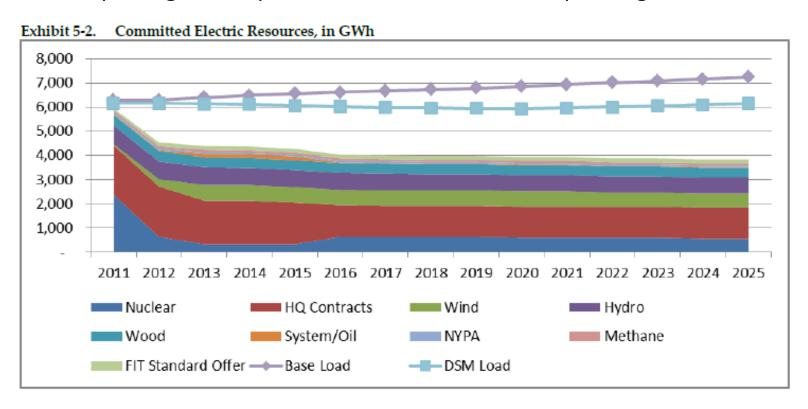
- Value of Solar Net Metering to WEC is ~ 8 cents/kWh
- WEC Peaks in Winter Lessens Transmission Benefits and No Distribution Offsets
- WEC does not receive or own Net Meter RECs Can't double count
- WEC's max retail rate tier 21 cents/kWh
 - . WEC looses 13 cents/kWh
 - Current structure not sustainable
 - . Upward pressure on rates
- Able to avoid rate increase thus far only due to other offsetting revenues
 - . from Coventry and Sheffield Wind REC sales

Net Metering Summary Solar Impacts Power Costs Reduction

Category	dollars/	kwh	Notes
			Based on hourly solar array production for Burlington
Energy	\$	0.0389	VT and RT prices in 2012
			WEC's FCM Load Obligation and assumed peak Solar for
			the year coincident with ISO Peak (539 kw out of 1 MW
Forward Capacity Market	\$	0.0145	system)
			Based on hourly actual charges for all other ISO
Ancillary Market Products	\$	0.0025	products in 2012 by RTLO
			WEC's monthly NWL at time of monthly VELCO Peak *
			RNS and Schedule 1 Rate. Adjusted NWL down for solar
			array production at time of VELCO Peak (only 5 months
ISO-NE Transmission	\$	0.0096	coincident with VT peak)
			WEC's peak at time of GMP peak (Solar array had values
GMP Transmission	\$	0.0023	4 months of the year based on GMP peak
VT Transmission Avoidance	\$	0.0100	Fourth of DPS 4 cents proxy 7
Grand Total Reduction in Power Costs (\$/kwh)	\$	0.0778	

Other Utilities

- State as whole power gap
- Net Metering more impactful for those utilities that are replacing future power sources and summer peaking



Net Metering Tenants

- " Purpose of Net Metering is to increase Renewable Power
- State Goal 90% Renewable
- Should be an "off ramp" for those that meet State goal to pursue alternatives

" WEC ideas

- . Minimize cost shifting
- . Rate Increases due to Net Metering undesirable
- . Link to energy efficiency
- . Address rights to RECs
- . Alternative Rate structures

Long term fix

- . Shared benefits and cost statewide
- . Support Working thru PSB to develop long term sustainable plan

Thank You

Patty Richards 802-224-2324 patty.richards@WEC.coop