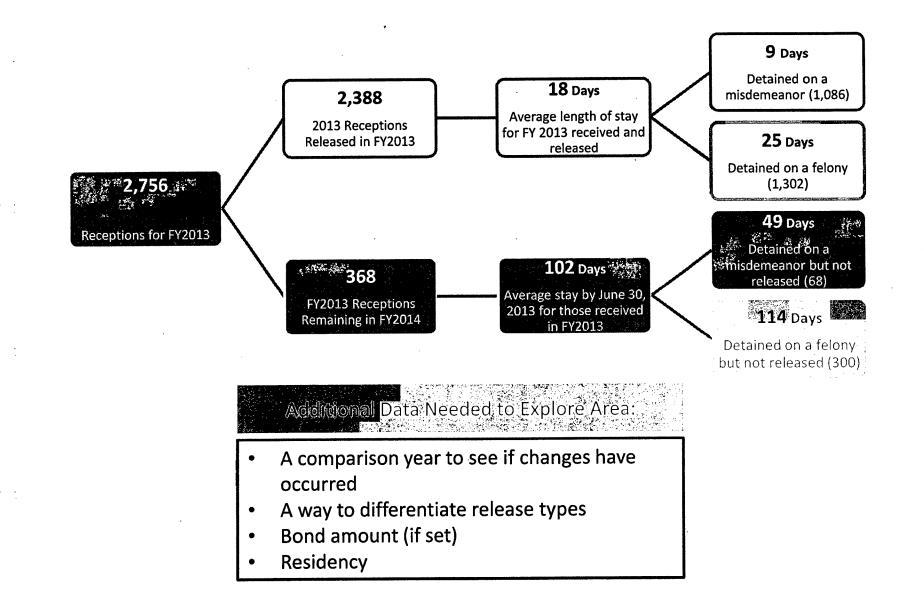
Dataset of Total FY 2013 Detainee Receptions Shows Average Length of Stay at 18 Days for Those Released



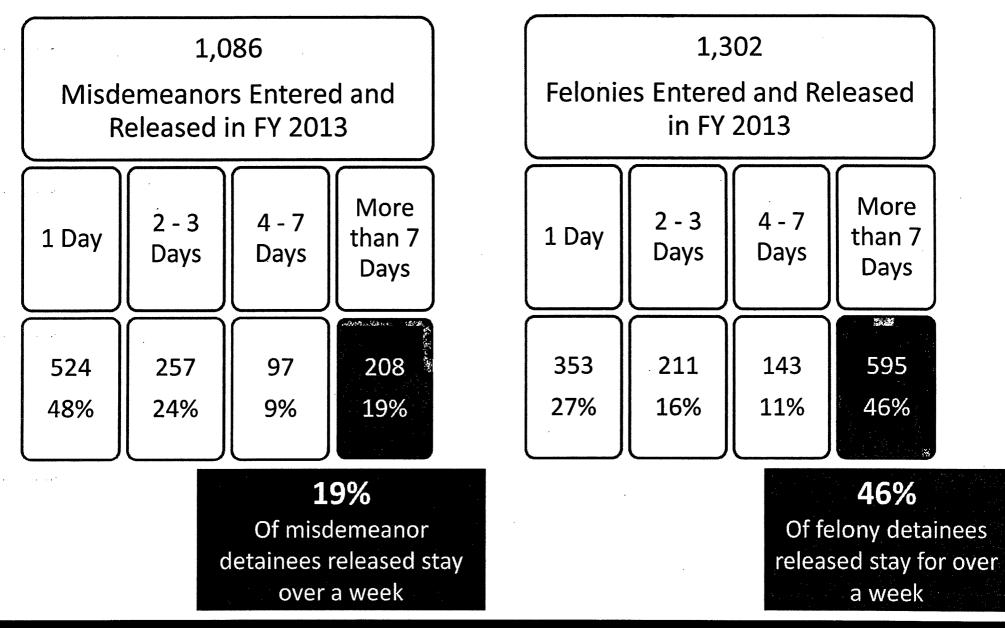
Felony Receptions were Majority of Receptions in FY-2013

## Receptions by Offense, FY 2013


	Seriousness of Offense	Level	Receptions*	
e s in	Serious Violent	F	454	17%
	Person	F.	89	3%
	Property	F	297	11%
	Drug	F	172	6%
	Motor Vehicle	F	74	3%
	Other Felony	F	485	18%
	Person	Μ	533	20%
	Property	Μ	209	8%
	Drug	Μ	46	2%
	Motor Vehicle	Μ	141	5%
	Other Misdemeanor	Μ	207	8%
	Total		2,707	

1,571 58% Felony Detainee Receptions in FY2013

**1,136 42%** Misdemeanor Detainee Receptions in FY2013 If Released the Majority are Released Quickly but the Population "Staying Behind" Needs Further Study



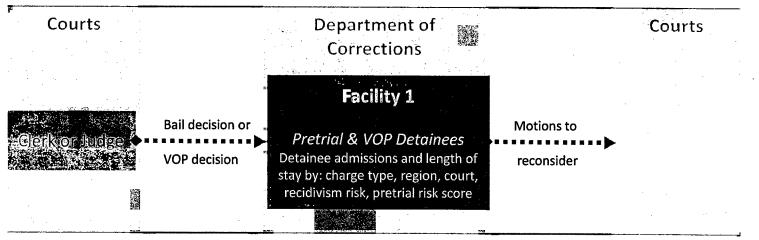
## Opportunities to Effect Admissions



- Are there places where citations would do in lieu of arrests?
- Could more individuals be released with conditions that would ensure community safety and return to trial?
- Are there opportunities to improve overall practice based on national models or to bring different regions up to state best practices?

## Opportunity to Effect Average Length of Stay

## State pretrial release policies



- Where are there opportunities to speedily reconsider detention?
- How can new assessment information and community-based supervision opinions be speedily identified?
- Are there opportunities to improve overall practice based on national models or to bring different regions up to state best practices?

All numbers and relationships to be filled in and refined through project work