Vermont Legislative Joint Fiscal Office

One Baldwin Street • Montpelier, VT 05633-5701 • (802) 828-2295 • Fax: (802) 828-2483

Fiscal Note

Date: March 29, 2017 Prepared by: Joyce Manchester

H.196—An Act Relating to Paid Family Leave

As passed by the House Committee on General, Housing and Military Affairs on March 17, 2017

1. Overview of Proposed Bill

- Establish a Family Leave Insurance Program in the Department of Labor to provide employees with 12 weeks of paid family leave, funded by payroll taxes on employees
- Bill effective July 1, 2017
- Taxes begin July 1, 2018
- Benefits begin July 1, 2019

2. Impact on State Budget and State Employees

A. For State Employees

- Costs associated with replacing State workers who take longer leaves, temporary workers now eligible, and liability for future leave; average leave taken in FY16 was 4.6 weeks
 - FY19: range is ~\$3.0 million to \$15.0 million (in place full year)
 - FY20: range is ~\$3.2 million to \$15.4 million (in place full year)
 - The range is affected by use of the employer's plan, the additional length of leave taken under the new plan, and the need to replace the worker
- Employer has the option to pay some or all of the payroll tax on wages of State personnel
 - FY19: employees pay ~\$5.5 million (0.93% of payroll)
 - FY20: employees pay ~\$5.7 million (0.93% of payroll)
- Proportional allotment by fund based on FY17 (Global Commitment and Federal Funds may be capped, creating more pressure on State funds)
 - General fund: 34.4%
 - Global Commitment: 10.2%
 - Other State funds: 36.3%
 - Federal Funds: 19.1%

B. For School Employees

- Cost of replacing education workers who take longer leaves—not available
- Employer has the option to pay some or all of the payroll tax on wages of school personnel
 - FY19: employees pay ~\$8.9 million (0.93% of payroll)
 - FY20: employees pay ~\$9.1 million (0.93% of payroll)

C. Administrative Costs

• The 2016 Feasibility Study done for the Vermont Commission on Women assumes administrative costs of 7.5 percent of benefits, or about \$5.5 million

3. Department of Labor Management Issues

- Estimated cost of DOL IT system ~\$2.5 million according to study, with 2 years' inflation
- Need further testimony on how new IT system would interface with DOL's current IT setup and time needed to implement IT changes
- Need to look at timing of start-up costs for system and benefits relative to revenue flow

4. Tax Rate Mechanism

- The legislature sets the tax rate annually
- Given the risks noted below, is the payroll tax cap of 1% realistic without ongoing cuts in benefits?

5. Comparison to Systems in Other States and Jurisdictions

- Vermont's proposed system is more generous in some respects than those in 6 states
 - 100% wage replacement up to \$52,000; other states range from 55% to 90%
 - 12 weeks for family care; other states offer 4 to 8 weeks
- Bill offers 12 weeks for "serious illness" which is less generous than other states that offer 26 to 52 weeks
- See Table for state comparisons

6. Risk Factors that Arise from the Study

- Will employee take-up rates rise initially due to pent-up demand? Will they rise over time? Study assumed ~25% take-up of state paid leave benefits
- Will adverse selection occur among the self-employed who opt in for 3 years?
 - California's family care program has a 2-year opt-in policy for the self-employed, but if a break occurs in participation, the self-employed worker must wait 18 months to re-enroll
- How will employers respond over time?
 - Incentive to encourage use of Paid Family Leave rather than employer benefits
 - Incentive to drop employer benefits over time

7. Economic effects

- Costs of replacing personnel would accrue statewide, not just to State of Vermont personnel
- Incidence of payroll tax falls on employee even if employer pays part, meaning that wages could be affected

Note: Many of the results here are based on the IMPAQ study completed last fall for the Vermont Commission on Women, "Vermont Paid Family and Medical Leave Feasibility Study: Final Report," December 15, 2016; available at

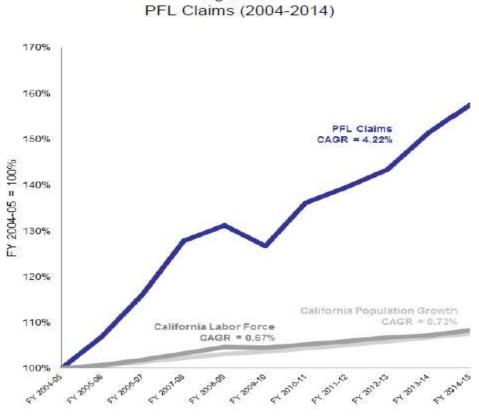
http://women.vermont.gov/sites/women/files/pdf/VT%20PFML%20Study_Final%20Report__FI_NAL_V3.pdf

able: Compariso	on of Paid Family Leav	e Plans in Sever	States					JFO/jm; March 21, 2017
			Ongoing program	is		Enacted, not yet effe	ctive	Proposed
		California	New Jersey	Rhode Island	Washington	New York	Washington, DC	Vermont (proposed)
Status	Enacted	2002	2008	2013	2007	2016	2017	
	Effective	2004	2009	2014		2018	July 2020	July 1, 2017;
							,	Tax begins July 1, 2018
								Ben's begin July 1, 201
Reasons and	Family care	6	6	4		8 in 2018, 10 in 2019,	6	12
	Birth, adoption, foster	6	6	4	5	and 12 in 2021	8	12
Duration (wks)	Own disability (year							
	established TDI*)	52 (1946)	26 (1948)	30 (1942)		26 (1949)	2	12 - "serious illness"
								Max 12 wks in 12 mos
	Maximum, if any			Max combined=30				Up to 6 wks from
								employer paid leave
	Child	Х	Х	Х	Newborns only	Х	Х	Х
	Parent	Х	Х	Х		Х	Х	Х
	Spouse	Х	Х	Х		Х	Х	Х
Definition of	Domestic partner	Х	X, civ unn partner	X		Х	Х	
Family Member	Grandparent			Х		Х	Х	Х
r drilling twice index	Grandchild					Х		
	Sibling						Х	Х
	Parent-in-law							Х
		4000 .	>= 20 weeks covered in NJ with >= \$168/wk	Covered		Family care: With		
		\$300 in wages in		employment in RI	Worked 4 out	current employer at	Worked at least	Employed in Vermon
		base period		of at least \$11,520	of 5 previous	least 26 consecutive	50% time with DC	for at least 6 of the
Eligibility				in base year	quarters	weeks	employer	previous 12 months
			OD	OR earned at least	AND at least	Own care: With	AND in covered	
			OR earned at least	\$1,920 in a quarter	680 hours in	current employer at	employment for at	
			\$8,400 in base	and \$3,840 or more	base year	least 4 consecutive	least 52 weeks	
			year	in base year		weeks		
			0.1% to 0.75% on		Not yet			
Funding	Employer pays		1st \$32,600		determined	0.5% up to \$0.60/wk	0.62%	optional
	Employer pays				acterminea		0.0270	ориона
		0.90%	0.28% on 1st	1.2% on 1st \$66,300		0.5% up to \$0.60/wk;		0.93%; max 1.0%
	Employee pays		\$32,600			all family care costs		
Benefit amount						Fam care: 55% avg	If < 150% of DC min	
					\$250/wk if	wkly wage, not to	wg * 40, 90 %; If	The lesser of 100% of
		55% own	66% own wages	4.62% of qtrly	work >= 35	exceed 55% of state	>150% of DC min wg	
	Per week			wages (about 60 %	hrs/wk; pro-	AWW in 2019; for	* 40, 90% of DC min	twice the livable wage
		wages**		of avg wkly wages)	rated for part-	own disability, 50 %	wg * 40 + 50% of	if 40 hrs/wk (\$1,042.4
					time workers	own weekly wage,	own wkly wg in	in 2016)
						max \$170/wk	excess	2020,
	Maximum	\$1,173/wk	\$633/wk	\$817/wk	1	1110X 7170/ WK	\$1,000/wk	\$1,042.40/wk

Table, continued		California	New Jersey	Rhode Island	Washington	New York	Washington, DC	Vermont (proposed)
Employer type	Private	All	All if UE Comp	All	All	Most	All in UE Comp	All
	Public	Some	All if UE Comp	Some	All	Some	Not	All
	Self-employed	Optin	All if UE Comp		Opt in	Optin	Opt in	Opt in for 3 years, then add 1-year increments; benefits after 6 mos.
Waiting period		1 week in 2018; then none	7 days (paid if receive benefits for <= 3 wks)	None; must be out of work for 7 days	1 week	Family care: none; Own disability: 7 days	1 week, only once per year	Reasonable notice to employer
TDI is Temporary Disability Insurance for short-term disability *CA beginning in 2018: If quarterly earnings >= \$929 but < 1/3 state avg qtrly wa			age, 70% of worker's	wkly wage;				
For more detail, se	ee http://www.nationa	lpartnership.org/re	esearch-library/wo	rk-family/paid-leave/	state-paid-fami	ly-leave-laws.pdf		

DRAFT Appendix I: Evaluation of California's Paid Family Leave Program after 10 Years (2015): Claims for Family Care

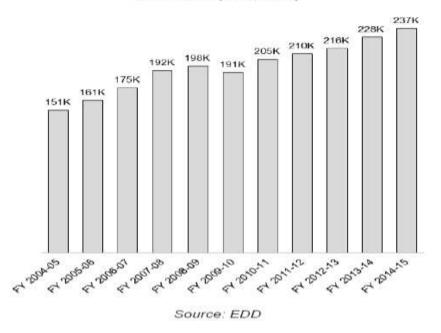
Figure 4.3



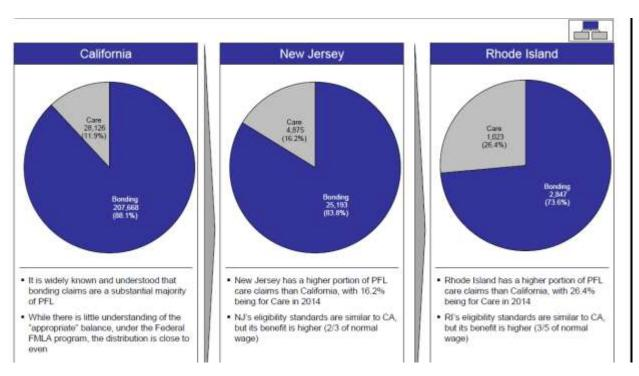
Source: EDD and Department of Finance

Source: Paid Family Leave Market Research (Main Report and Appendix), July 13, 2015; Employment Development Department, State of California.

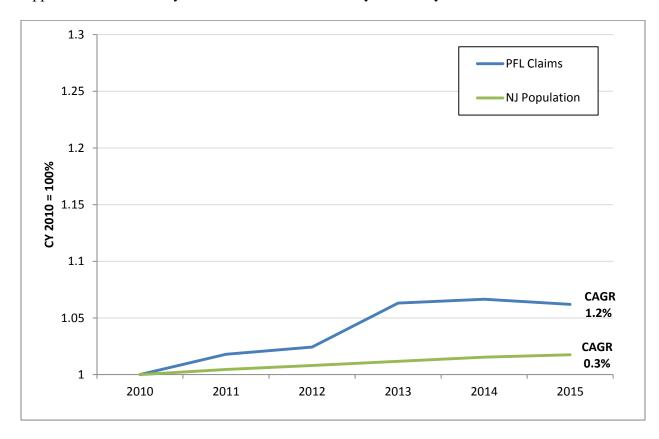
Figure 4.2 PFL Claims (2004-2015)



Paid Family Leave bonding claims (for birth, adoption, or foster care) are much more common than Paid Family Leave care claims in all three states with Paid Family Leave



Appendix II: New Jersey Growth in Claims for Family Care Only



Appendix III: IMPAQ Model Results under Four Policy Scenarios

	6 Weeks, 100%*	6 Weeks, Modified*	12 Weeks, 100%*	12 Weeks, Modified*
Total Cost (mil)	\$47.4	\$40.5	\$79.4	\$66.8
Cost as % of Total Earnings	0.55%	0.47%	0.93%	0.78%

^{*100%: 100%} of own wages up to twice Vermont's livable wage, ~\$52,000; then capped Modified: 90 percent of weekly earnings up to Vermont's livable wage and 60 percent of weekly earnings up to twice Vermont's livable wage