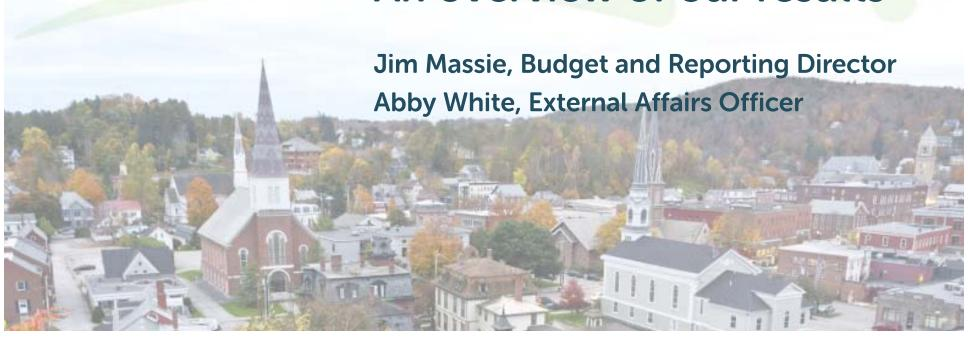




Efficiency Vermont: Performance-based since 2000

An overview of our results



Overview

- History
- About Us
- Results
 - Savings
 - Stories
- Budget and performance
- Vision for the future

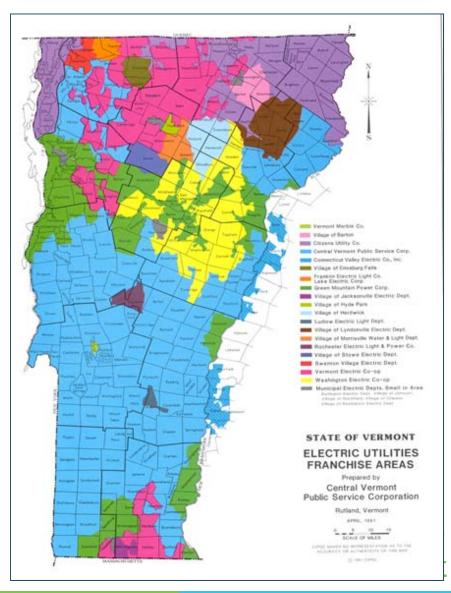


Why Energy Efficiency



Before Efficiency Vermont

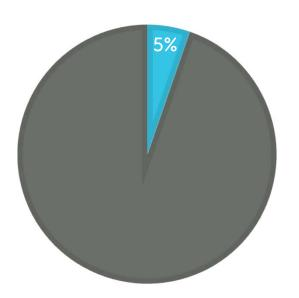
- Electric and gas utilities required to provide "least cost" services
- Efficiency services provided across 22 utilities
- New model represented:
 - Transparency
 - Statewide equity
 - Independence
 - Performance-based approach

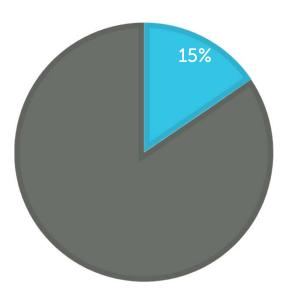


Why energy efficiency

The percent of Vermont's electricity supplied by efficiency

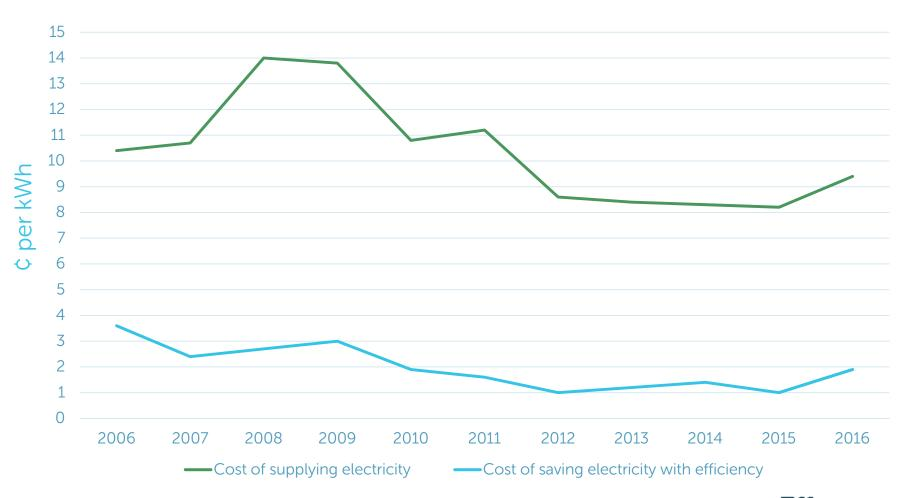
2006 2016







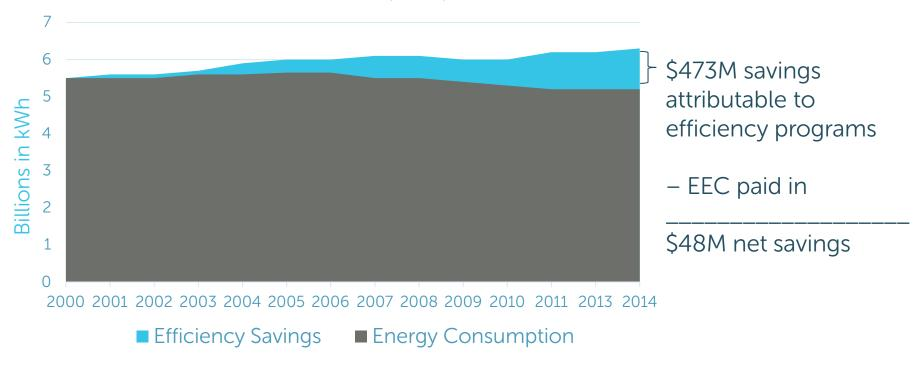
Why energy efficiency





Fifteen-year results

Electricity Consumption and Savings 2000-2014 (kWh)






Why Efficiency Vermont

- 1. To remove barriers
 - Financial
 - Informational
 - Access
- 2. To ensure equity statewide
- 3. To drive customer engagement
- 4. To foster economic development
- 5. To provide objective, third-party expertise





About Us



About VEIC

- Non-profit founded in 1986
- Reduces the environmental, economic, and societal uses of energy
- 340 employees nation-wide
- Three efficiency utilities, and nation-wide consulting











About Efficiency Vermont

- Statewide, independent energy efficiency utility
- Electric and thermal efficiency services for all
- Nationally-recognized leader in transforming markets









What we do

- Provide education, services, rebates & financing
 - Electric & thermal
 - Residential & commercial
- Manage a statewide network of contractors, retailers, distributors, etc.
- Account-manage top 300 electric users
- Develop supply chains

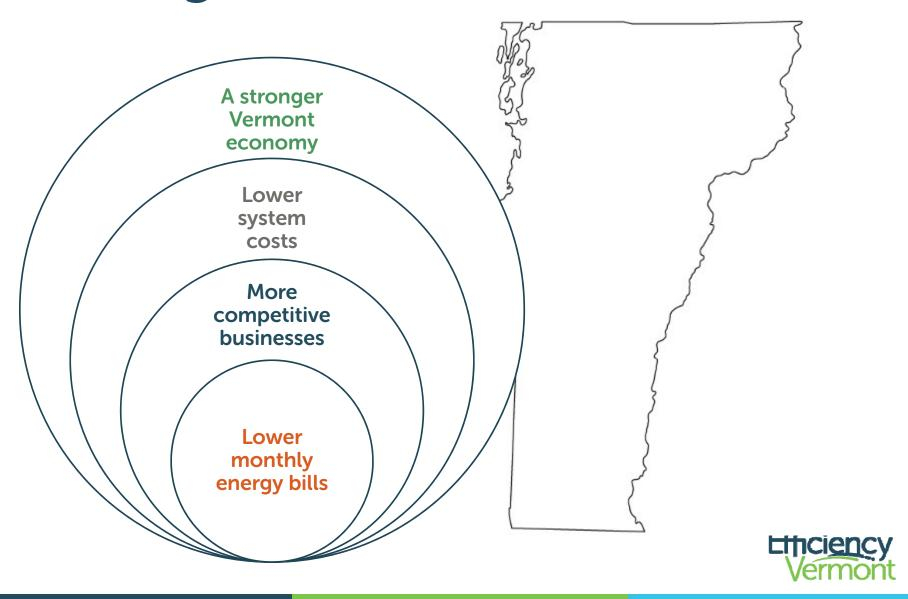




Results



Savings at four levels



Customer stories



"We've done great projects and seen great energy savings, which has helped us grow."

Built by Newport, Newport

Savings

\$24,300 per year

179,000 kWh per year



Customer stories



"This winter, my family is toasty warm and I'm not worrying about the fuel bills."

- Simone Colby, VerMod homeowner, Vergennes

Savings

\$3,000 per year



Customer stories



"When we saw the operating and energy savings the choice was easy. We have done extensive testing and analysis over the past two years and we are finding the treatment has actually improved."

- Peter Krolczyk, Chief Operator, Waterbury Wastewater Treatment Facility

Savings

\$40,700 per year



Economic impact



We have completed projects with all 16 Vermont hospitals over the past five years.

Sector Lifetime Savings

\$63 Million 461,000 MWh

Non-energy benefits

Water savings Indoor air-quality Patient comfort



2016 Results



132,826 MWh saved



136,004 MMBtu saved

- Enough to power x homes
- Enough to heat x homes

Avoided pollutants

894,251 tons Carbon dioxide

425 tons Nitrogen oxides

939 tons Sulfur oxides



XX cars

Source: Efficiency Vermont's Savings Claim Summary, 2016



confirm that these are annual savings. Then find lifetime savings numbers $\mbox{\sc Abby White, }4/17/2017$ AW3

2016 Results

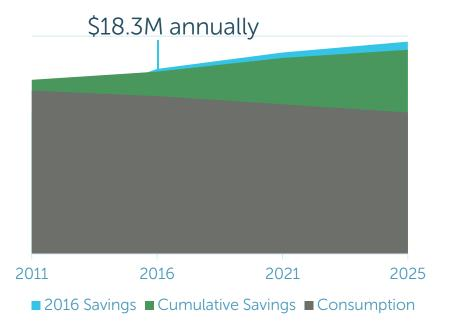








\$18.3M in annual savings will grow to \$213M in lifetime savings



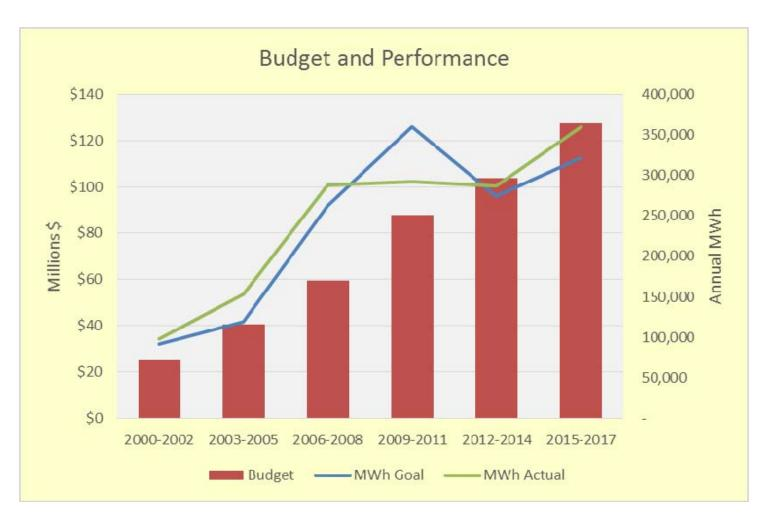
Source: Efficiency Vermont's Savings Claim Summary, 2016

Efficiency

Budget and Performance



Budget





Performance

- 22 performance metrics 2015-2017
- Balancing policy objectives explains how we focus on which audiences and why
- 95% (101 of 106) of indicators exceeded minimum performance levels since 2000

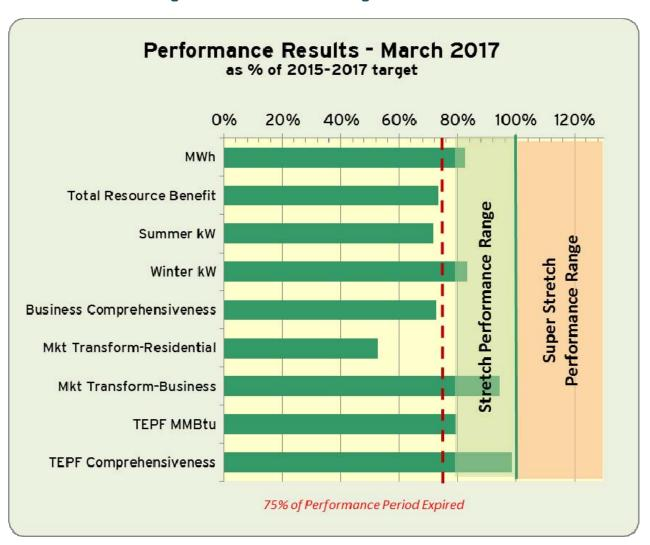


Compensation

- VEIC reimbursed at cost for expenses
- Margin of 1.8%
- Performance hold-back of 2.7%

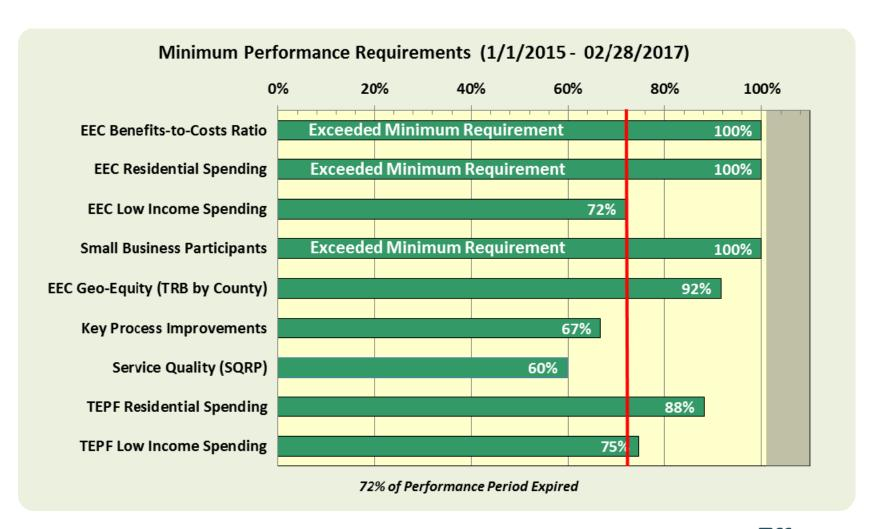


Current period performance





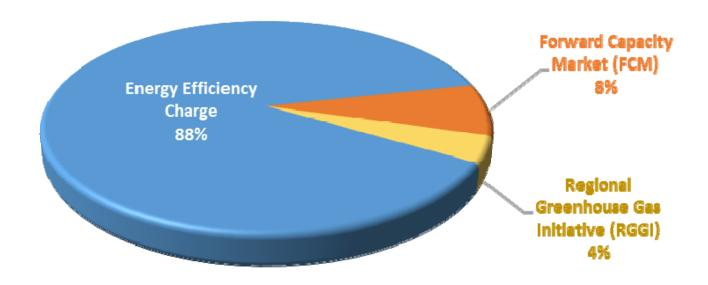
Current period performance





Budget 2016

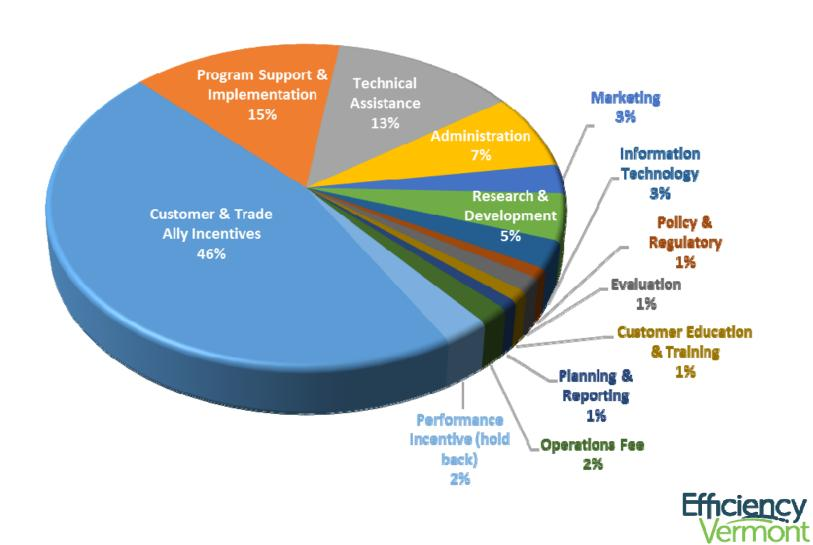
REVENUE



Source	Programs	Revenue
Energy Efficiency Charge	Electric	\$50,575,902
Forward Capacity Market (FCM)	Thermal	\$4,443,898
Regional Greenhouse Gas Initiative (RGGI)	Thermal	\$2,289,281
Total Revenue		\$57,309,081



Allocation of 2016 Expenses



2016 Electric Summary

Sector	Collections	Spending
Residential	\$23,237,902	\$23,806,877
Commercial Industrial Street & Area Light Total Business	\$19,187,091 \$6,815,839 <u>\$172,870</u> \$26,175,800	\$26,182,851

- Collections equal to 94% (net of BED) of EEC collected
- Spending includes all thermal programs and services, operations fee and performance set-aside
- Neither collections or spending includes \$1.9M DPS evaluation



Electric Resource Acquisition

2016 Spending	Business	Residential
Incentives	\$12,038,196	\$10,603,634
Planning & Implementation	\$3,010,659	\$3,383,679
Technical Assistance	\$4.784,214	\$2,321,538
Administration	\$2,132,621	\$1,780,105
Support Services	\$620,908	\$1,462,057
Total	\$22,586,598	\$19,551,012



2016 Thermal Summary

Sector	RGGI & FCM	Spending
Residential	\$6,733,179	\$1,316,242
Business		\$5,416,937

Revenue

- RGGI = 34% of total or \$2,289,281
- FCM = 66% of total or \$4,443,898

Spending

- includes all thermal programs and services, operations fee and performance set-aside (does not include \$128K DPS evaluation)
- Minimum threshold of 62.5% on residential programs actual 2016 was ~80%



Thermal Resource Acquisition

2016 Spending	Business	Residential
Incentives	\$817,511	\$2,400,741
Planning & Implementation	\$70,432	\$975,539
Technical Assistance	\$90,326	\$323,288
Administration	\$151,586	\$439,525
Support Services	\$38,371	\$688,818
Total	\$1,168,257	\$4,807,911



Allocation of expenses

- Electric
- 74% of spending directly benefits customers through services and incentives



Performance highlights

Since 2000:

- Saved 15M in lifetime MWh = enough to power 100% of VT households for seven years
- Leveraged \$260M investments in products and services
- Reduced lifetime greenhouse gas emission by 10.4M US tons CO₂ equivalent.
- Achieved benefit-to-cost ratio of 2:1

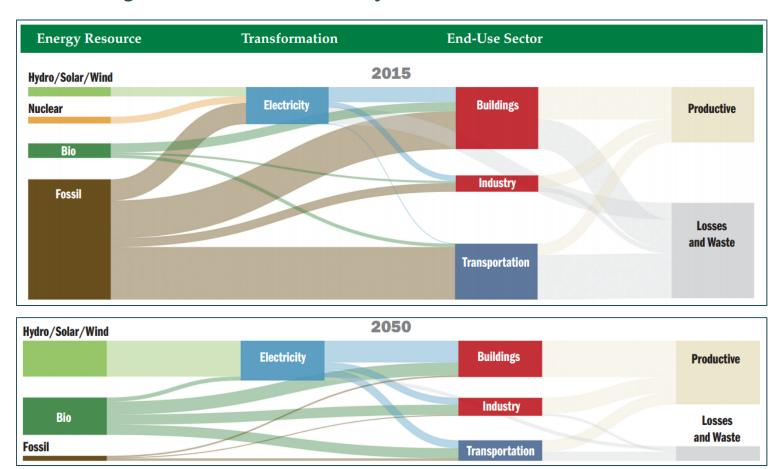


Vision for the Future



Comprehensive Energy Plan

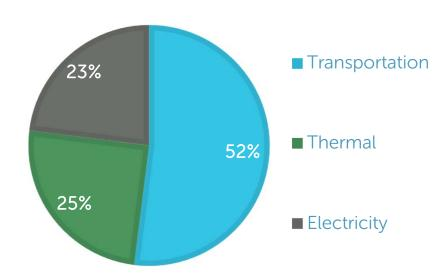
How we get to 90% renewable by 2050...



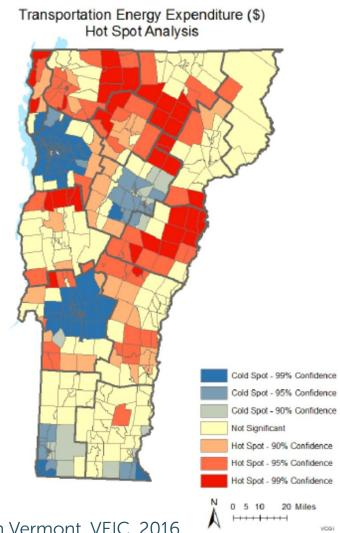


Energy affordability

Vermont's Household Energy Costs



Average total annual energy cost: \$4,700



Source: Mapping Total Energy Burden in Vermont, VEIC, 2016

Where we're headed

Goals:

- Drive down the <u>total cost</u> of energy & bolster economic growth
- Decrease greenhouse gas emissions
- Reduce the energy burden, especially for the most vulnerable

Deeper energy efficiency

Strategic electrification

Integration of storage and on-site renewables



Thank you!

Abby White a.white@efficiencyvermont.com

Jim Massie jmassie@efficiencyvermont.com

