
### DEPARTMENT OF VERMONT HEALTH ACCESS

State Fiscal Year 2018 Budget Presentation



## **DVHA's Mission**

Assist Medicaid beneficiaries in accessing clinically appropriate health services.

Administer Vermont's public health insurance system efficiently and effectively.

Collaborate with other healthcare system entities in bringing evidence-based practices to Vermont Medicaid beneficiaries. Provide leadership for Vermont stakeholders to improve access, quality and cost-effectiveness of healthcare.

### Who DVHA Serves: 203,758 Vermonters

- Categorical Eligibility
  - Aged
  - Blind
  - Disabled
  - Medicare Eligible
- Modified Adjusted Gross Income
  - Income Eligible
  - Eligibility Grouping Varies
    Based Upon Federal Poverty
    Levels (FPL)
- Limited Benefit Programs
  - Some Individual Specific
  - Some Provider Specific
  - Some Federally Driven

- ✓ Aged, Blind, or Disabled Adult
- ✓ ABD Dual Eligible for Medicare
- Blind or Disabled Child
- ✓ ABD Dual Enrolled in Choices for Care
- General Adult (income below Protected Income Level)
- New Adult With Child (income up to 133% FPL)
- ✓ Childless New Adult (income up to 133% FPL)
- ✓ General Child (income up to Protected Income Level)
- Optional/Underinsured Child (up to 312% FPL)
- ✓ Children's Health Insurance Plan (CHIP) (up to 312% FPL)
- ✓ VPharm (Medicare Enrolled with income up to 225% FPL)
- ✓ Healthy Vermonters (between 350% 400% FPL)
- ✓ Vermont Premium Assistance (income btwn 133% & 300% FPL)
- ✓ Cost Sharing Reduction (income btwn 133% & 300% FPL)
- ✓ Disproportionate Share Hospital Payments
- ✓ Buy-In
- ✓ Clawback

See Fast Facts on Page 7 for high level information on who DVHA serves. For more information on specific coverage programs, caseload, utilization, and expenditures see Chapter 4 of the DVHA Budget Book starting on Page 64.

### What DVHA Does

In order to accomplish its mission, DVHA focuses on five key areas:

**General Administration** 

- Commissioner's Office
- Business Office
- Data
- Outreach/Education
- Operational Support
- Medicaid Support

#### **Claims Services**

- Clinical Operations
- MMIS Claims Processor
- MMIS Misc. Contracts
- Provider and Member Relations
- Reimbursement Unit

#### Projects

- EHRIP
- HIT/HIE
- MMIS

#### Please see page 26 of the DVHA Budget Book.

#### Eligibility

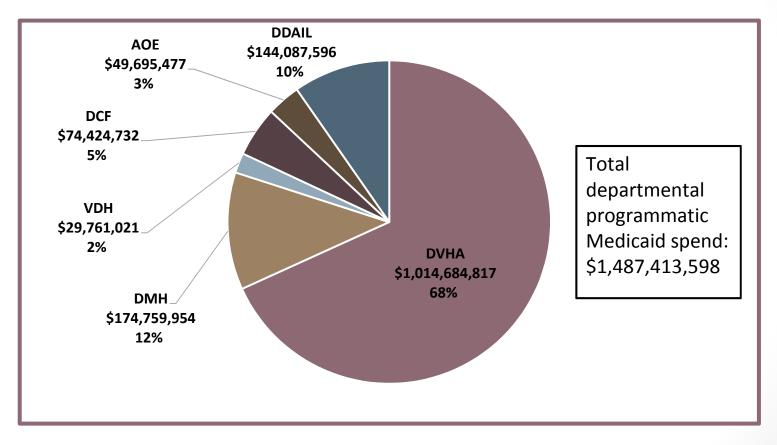
- Assistant Operations (Aops)
- Call Center
- Health Access Eligibility & Enrollment
- Long-Term Care
- Premium Processing

#### Quality

- Blueprint
- Coordination of Benefits
- Managed Care & Compliance
- Payment Reform
- Pharmacy
- Program Integrity
- Quality Improvement
- Vermont Chronic Care Initiative

### **Connecting DVHA With AHS**

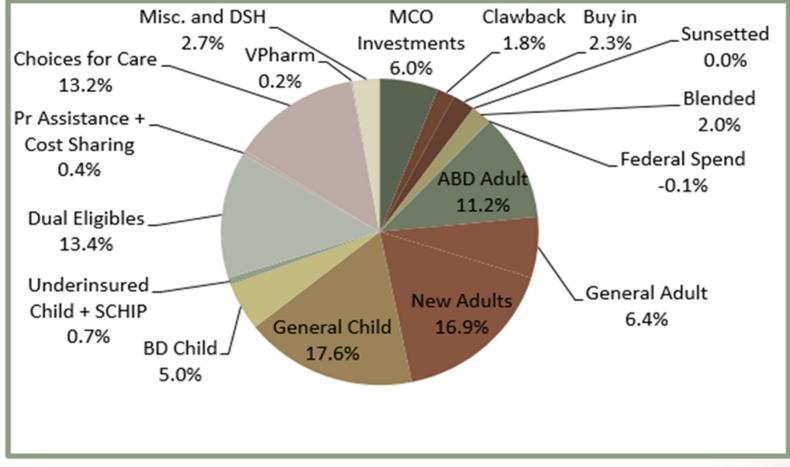
Within the Agency of Human Services, DVHA accounted for nearly twothirds of Medicaid program expenses in SFY 2016.



Please see page 22 of the DVHA Budget Book for more information regarding the distribution of Medicaid spending within AHS.

### How AHS Connects to Enrollees

Medicaid spending at AHS is distributed across 15 Medicaid Eligibility Groups (MEGs)/category areas.



Please see page 22 of the DVHA Budget Book for more information regarding the distribution of Medicaid spending within AHS.

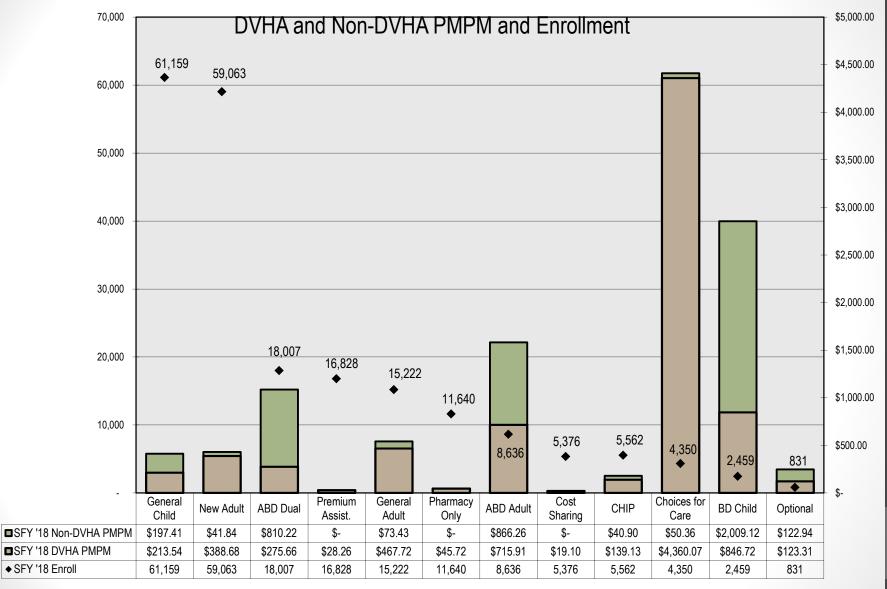
#### **Connecting AHS to Services Provided**

AHS Medicaid Spending is distributed across multiple departments & agencies and 15 Medicaid Eligibility Groups (MEGs)/category areas.

Please see page 23 of the DVHA Budget Book for more information regarding the distribution of Medicaid spending within AHS.

Catalana (Catalana)				ilobal Commitment, CHIP, & CFC - BY CATEGO						Tetel AUC				
Category of Service		DVHA		DMH		VDH		DCF		AOE		DDAIL		Total AHS
Inpatient	\$	142,551,542	\$	4,276,698	\$	-	\$	-	\$	-	\$	-	\$	146,828,24
Outpatient	\$	143,456,449	\$	611	\$	-	\$	10,373	\$	-	\$	-	\$	143,467,43
Physician	\$	123,330,113	\$	3,730	\$	-	\$	216,749	\$	245,434	\$	-	\$	123,796,02
Pharmacy	\$	208,281,067	\$	-	\$	-	\$	13,370	\$	-	\$	-	\$	208,294,43
Nursing Home	\$	121,227,892	\$	-	\$	-	\$	-	\$	-	\$	-	\$	121,227,89
CF/MR Private	\$	-	\$	-	\$	-	\$	-	\$	-	\$	777,843	\$	777,84
Mental Health Facility	\$	645,746	\$	14,805	\$	-	\$	-	\$	-	\$	-	\$	660,55
Dental	\$	29,229,900	\$	-	\$	-	\$	168,178	\$	-	\$	-	\$	29,398,07
MH Clinic	\$	194,888	\$1	04,993,212	\$	-	\$	-	\$	-	\$	394,723	\$	105,582,82
Independent Lab/Xray	\$	11,705,155	\$	-	\$	-	\$	-	\$	-	\$	-	\$	11,705,15
Home Health	\$	6,789,547	\$	-	\$	-	\$	311,606	\$	250	\$	-	\$	7,101,40
Hospice	\$	4,058,563	\$	-	\$	-	\$	-	\$	-	\$	-	\$	4,058,56
FQHC & RHC	\$	36,121,371	\$	-	\$	-	\$	-	\$	-	\$	-	\$	36,121,37
Chiropractor	\$	1,365,792	\$	-	\$	-	\$	-	\$	-	\$	-	\$	1,365,79
Nurse Practitioner	\$	1,038,466	\$	-	\$	-	\$	-	\$	-	\$	-	\$	1,038,46
Skilled Nursing	\$	2,633,311	\$	-	\$	-	\$	-	\$	-	\$	-	\$	2,633,31
Podiatrist	\$	236,072	\$	-	\$	-	\$	-	\$	-	\$	-	\$	236,07
Psychologist	\$	27,906,070	\$	6,203	\$	-	\$	5,918	\$	-	\$	-	\$	27,918,19
Optometrist/Optician	\$	2,534,042	\$	-	\$	-	\$	-	\$	-	\$	-	\$	2,534,04
Transportation	\$	12,682,079	Ś	-	Ś	-	\$	-	Ś	-	\$	-	\$	12,682,07
Therapy Services	\$	5,887,648	Ś	-	Ś	-	· ·	1,381,940	Ś	-	\$	-	\$	7,269,58
Prosthetic/Ortho	Ś	3,507,216	Ś	-	Ś	-	\$	-	Ś	-	\$	-	\$	3,507,21
Medical Supplies & DME	\$	11,556,374	\$	-	Ś	-	\$	-	Ś	-	\$	-	\$	11,556,37
H&CB Services	Ś	59,240,530	Ś	-	Ś	_	\$	-	Ś	-	\$	_	\$	59,240,53
H&CB Services Mental Service	Ś	697,455	\$	1,570,670	\$	-	Ś	-	\$	-	\$	-	Ś	2,268,12
H&CB Services Development	Ŧ	,	т	_/0:0/0:0	т		Ť		Ŧ		Ť		Ŧ	_,,
Services	\$	(650)	\$	-	\$	-	\$	-	\$	-	\$ :	129,148,935	\$	129,148,28
TBI Services	\$	-	\$	176,834	\$	-	\$	-	\$	-	\$	3,282,469	\$	3,459,30
Enhanced Resident Care	\$	9,054,265	\$	-	\$	-	\$	-	\$	-	\$	183	\$	9,054,44
Personal Care Services	\$	13,216,268	\$	-	\$	-	\$	-	\$	-	\$	1,091,613	\$	14,307,88
Targeted Case Management (Drug)	\$	45,453	\$	4,935,586	\$	-	\$	-	\$	-	\$	357,894	\$	5,338,93
Assistive Community Care	Ś	14.036.662	Ś	4.756.090	Ś	-	\$1	2.367.911	Ś	-	Ś	-	Ś	31.160.66
Day Treatment MHS	Ś	169		53,389,672	Ś	-	Ś		Ś	-	\$	1,653,611	Ś	55,043,45
OADAP Families in Recovery	Ś	3.088.695	Ś		\$27	7.352.443	Ś	-	Ś	-	Ś	6,773,539	Ś	37.214.67
Rehabilitation	Ś	778,552	\$	-	\$	-	Ś	-	Ś	-	Ś	-	\$	778,55
D & P Dept of Health	Ś	306,463	\$	638,684	Ŧ	2,420,764	ς ζ	0,127,598	¢Δ	9,449,793	\$	718,875	\$	93,662,17
PcPlus Case Mgmt and Special	Ý	500,405	Ŷ	050,004	<i>.</i> ,	,420,704	<u>, , ,</u>	0,127,550	, , ,	5,445,155	Ý	/10,0/5	Ý	55,002,17
Program Payments	\$	1,542,550	\$	-	\$	-	\$	-	\$	-	\$	-	\$	1,542,55
Blue Print & CHT Payments	Ś	14,762,160	Ś	-	Ś	-	Ś	-	Ś	-	\$	-	Ś	14,762,1
PDP Premiums	\$	1,503,221	\$	-	\$	-	\$	-	\$	-	\$	-	\$	1,503,22
VPA Premiums	\$	5,266,242	\$	-	\$	-	\$	356,753	\$	-	\$	-	\$	5,622,99
Ambulance	Ś	4,448,037	\$	-	\$	-	\$	-	\$	-	\$	-	\$	4,448,03
Dialysis	\$	1,456,654	\$	-	\$	-	\$	-	Ś	-	\$	-	\$	1,456,6
ASC	\$	61,095	\$	_	\$	-	Ś	-	Ś	-	\$	-	Ś	61,09
Total Other Expenditures	Ś	113,467,538	ş Ś	-	ş Ş		· ·	9,464,336	ş Ś	-	ş Ś	(101.517)	ş Ś	132,830,3
Total Offsets	<u>,                                     </u>	(125,225,848)	\$	(2,841)	ې \$	(12,186)	\$1 \$	5,404,530	ş Ş	_	ş Ś	(101,517)	Ľ.	(125,251,44
Total All Program Expenditures		(125,225,848) .014,684,817		(2,841)	·	(12,186) 9,761,021	· ·	4,424,732	Ľ.	9,695,477	· ·	(10,574)	· ·	1,487,413,5

#### Spending by Department by Eligibility Group Varies



Please see page 88 of the DVHA Budget Book for more information regarding the Agency's Medicaid spending by category.

# **DVHA Budget Ask**

- DVHA's SFY '17 appropriation is \$1,224,947,848 gross / \$481,514,946 state
- This is comprised of:
  - \$189,714,049 gross administration / \$50,153,654 state
  - \$1,035,233,799 gross program / \$431,361,293 state
- The Governor's Recommended budget adjusts the begin appropriation by:
  - \$273,938 gross administration / (\$5,446,792) state
  - (\$11,916,670) gross program / (\$3,679,111) state
- DVHA's Governor's budget is \$1,212,757,242 gross / \$466,275,926 state

Please see pages 110 and 119 of the DVHA Budget Book for more information on DVHA's budget request.

## **Caseload & Utilization**

(\$6,029,441) state

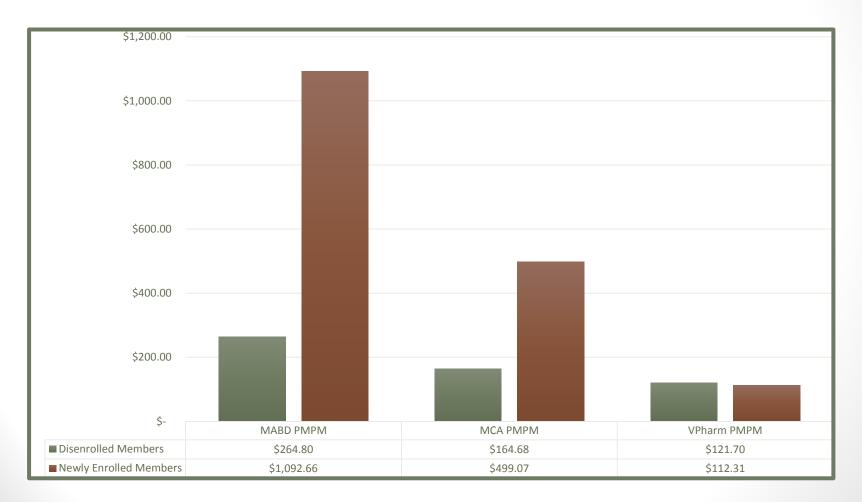
Caseload and Utilization Changes\$15,174,725Year-Over-Year Caseload and Utilization Comparison (see page 111)\$7,231,130 state

\$350.00 250,000 \$300.00 200.000 \$250.00 150,000 \$200.00 \$150.00 100.000 \$100.00 50.000 \$50.00 Ś-SFY '17 thru SFY '17 SFY '13 SFY '10 SFY '14 SFY '15 SFY '16 SFY '11 SFY '12 SFY '18 BAA Orig. Dec. 160,923 169,179 171,610 173,849 225,965 190,781 205,663 207,051 180,119 185,974 186,929 Caseload \$295.42 \$322.58 \$255.05 \$313.52 \$304.20 \$302.72 \$312.85 \$327.68 PMPM \$291.79 \$297.84 \$323.57

Please see page 111 of the DVHA Budget Book

# Caseload & Utilization, cont'd.

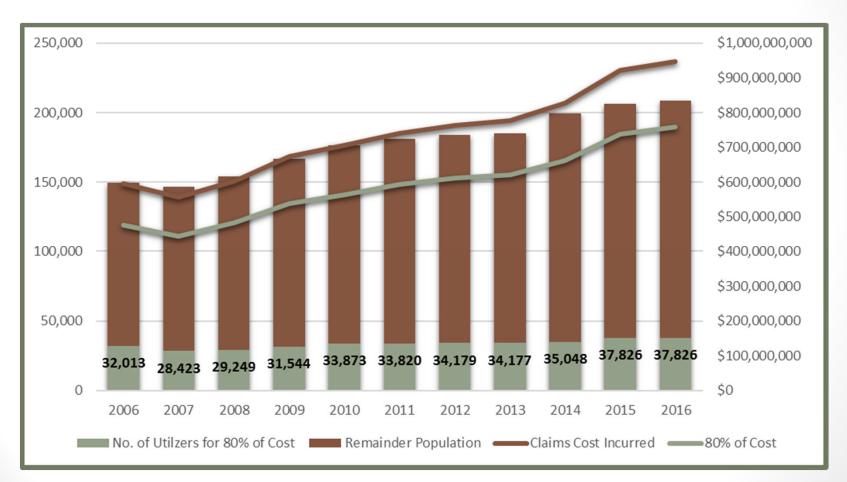
Caseload is declining but remaining beneficiaries require more care than those no longer enrolled.



Please see page 112 of the DVHA Budget Book.

# Caseload & Utilization, cont'd.

Overall Medicaid spending is driven by a small group of Medicaid beneficiaries, i.e. the 80%/20% rule.



Please see page 89 of the DVHA Budget Book.

# **Additional Changes**

Caseload and Utilization Reserve	<b>(\$21,207,606)</b> \$(10,000,540) state
Buy-In Adjustment	<b> \$1,413,578</b> \$562,246 state
Clawback Increase	<b>\$2,457,530</b> \$2,457,530 state
Disproportionate Share Reduction	• <b>. (\$3,700,000)</b> \$(1,712,360) state
Change in Federal Match	\$400,110 state
DAIL Managed Policy Decisions	<b>\$7,372,578</b> \$3,412,213 state

Please see page 112 of the DVHA Budget Book.

## Administrative Considerations

#### 

\$104,394 state

The DVHA portion of shared service costs that are allocated by department, such as fee-forspace and Department of Information and Innovation (DII) costs, is rising.

## Administrative Considerations, cont'd.

(\$7,328,290) state Eligibility Unit Temporary Support ...... \$376,310 gross / \$200,490 state VHC Contract Savings for Improved Efficiencies . . . . . . . (\$3,662,223) gross / (\$2,858,000) state Miscellaneous Administrative Contract Reductions ......... (\$864,304) gross / (\$400,000) state 

## **DVHA Administration**

The Department of Vermont Health Access (DVHA) has five key areas which are the department's administrative focus. These are:

- General Administration
- Claims Services
- Eligibility
- Quality

• Project	SFY '18 Goveror's Recommendation								
,				% of Admin	% of Total				
	# FTEs		Total \$	Budget	Budget				
General	87	\$	9,960,991	<b>5.26%</b>	0.82%				
Claims Services	29	\$	18,273,537	9.65%	1.51%				
Eligibility	145	\$	48,272,806	<b>25.48%</b>	3.98%				
Quality	90	\$	21,733,978	11.47%	1.79%				
Project	15	\$	91,198,799	<b>48.14%</b>	7.52%				
TOTAL ADMINISTRATIVE COSTS	366	\$	189,440,111	100.00%	15.62%				

TOTAL DVHA BUDGET      \$ 1,212,757,242
---

Please see page 26 of the DVHA Budget Book.

### DVHA Administration, cont'd.

					% of Admin	% of Total
	-	# FTEs		Total \$	Budget	Budget
	General	87	\$	9,960,991		
	Business Office	25	<u> </u>	2,665,428	1.41%	0.22%
	Commissioner's Office	13		1,908,652	·	0.16%
	Data Outreach/Education	4	\$	485,612	0.26%	0.04%
		/	\$	801,079	0.42%	0.07%
	Operational Support Medicaid Support	31		3,136,991	1.66% 0.51%	0.26% 0.08%
	Claims Services	29	Ľ.	963,229	9.65%	
		_		18,273,537		1.51%
Each functional	Clinical Operations MMIS - Claims Processor	14		1,460,637	0.77%	0.12%
Each functional	MMIS - Misc. Contracts		\$	12,740,897	6.73%	1.05%
area has multiple	Provider and Member Relations		\$ \$	2,729,905 713,156	1.44% 0.38%	0.23% 0.06%
•	Reimbursement Unit	8	ې \$	628,943	0.33%	0.05%
units, each with	Eligibility	145	<u> </u>	48,272,806		
their own admin	Assistant Operations (AOps)	16		1,806,214	0.95%	0.15%
their own admin costs.	Call Center (Maximus)		\$	7,504,006	3.96%	0.62%
	Eligibility - Misc. Contracts		\$	1,595,526	0.84%	0.13%
	Health Access Eligibility & Enrollment	104	\$	9,132,124	4.82%	0.75%
	Long-Term Care	25	\$	2,858,990	1.51%	0.24%
	Premium Processing (Benaissance)	[	\$	3,940,926	2.08%	0.32%
Descriptions of these units can be	Vermont Health Connect		\$	21,435,020	11.31%	1.77%
	Quality	90	\$	21,733,978	11.47%	1.79%
	Blueprint	9	\$	6,031,337	3.18%	0.50%
found on pages 27	Care Management		\$	2,484,577	1.31%	0.20%
	Coordination of Benefits	17	\$	1,698,944	0.90%	0.14%
through 50 of the	Managed Care and Compliance	1	\$	159,433	0.08%	0.01%
Ũ	Payment Reform	9	\$	972,958	0.51%	0.08%
DVHA budget book.	Pharmacy	6	\$	832,417	0.44%	0.07%
	Pharmacy Benefits Manager		\$	3,750,535	1.98%	0.31%
	Program Integrity	14	\$	1,684,307	0.89%	0.14%
	Quality Improvement	10	\$	1,195,956	0.63%	0.10%
	Vermont Chronic Care Initiative	24	<u> </u>	2,923,514		0.24%
	Project	15	\$	91,198,799	48.14%	7.52%
	EHRIP		\$	10,300,000	•	0.85%
	HIT/HIE		\$	10,552,176	5.57%	0.87%
	MMIS	<b> </b>	\$	44,206,081	23.34%	3.65%
	MMIS/HSE/HIT Staff	15		1,728,628	0.91%	0.14%
	IE: Healthcare Projects		\$	24,411,914	12.89%	2.01%
	TOTAL ADMINISTRATIVE COSTS	366	\$	189,440,111	100.00%	15.62%